

# BHARATI VIDYAPEETH DEEMED TO BE UNIVERSITY, PUNE (INDIA)

(Established u/s 3 of the UGC Act, 1956 vide Notification No.F.9-15/95-U-3 of the Govt. of India)

'A+' Grade Accreditation by NAAC

"Social Transformation Through Dynamic Education"

SCHOOL OF DISTANCE EDUCATION

## **SYLLABUS**

OF

MASTER OF COMPUTER APPLICATIONS (MCA)
With effect from 2019-20

## BHARATI VIDYAPEETH DEEMED TO BE UNIVERSITY PUNE, INDIA FACULTY OF MANAGEMENT STUDIES

Board of Studies in Computer Applications
Structure of Master of Computer Applications Programme
(Under Choice Based Credit System)

To be effective from 2019-20

#### 1. INTRODUCTION

The MCA Program is a full time 100 Credits programme offered by Bharati Vidyapeeth Deemed to be University, Pune and conducted at its management institutes in Pune, Karad, Kolhapur, Sangli, and Solapur. All the five institutes have excellent faculties, Laboratories, Library, and other facilities to provide proper learning environment. The University is reaccredited by NAAC with an 'A+' grade (3rd cycle). The expectations and requirements of the software industry, immediately and in the near future, are visualized while designing the MCA programme. This effort is reflected in the Vision and Mission statements of the MCA programme. Of course, the statements also embody the spirit of the vision of Dr. Patangraoji Kadam, the Founder of Bharati Vidyapeeth and Chancellor, Bharati Vidyapeeth Deemed to be University which is to usher in "Social Transformation through Dynamic Education."

#### 2. VISION STATEMENT OF MCAPROGRAMME

To create high caliber solution architects and innovators for software development.

#### 3. MISSION STATEMENT OF MCA PROGRAMME

To teach 'things, not just words', 'how to think', and 'how to self-learn'.

#### 4. OBJECTIVES OF THE MCAPROGRAMME

The main objectives of MCA Programme are to prepare the youth to take up positions as system analysts, system engineers, software engineers, programmers and of course as versatile teachers in any area of computer applications. Accordingly the course curriculum aims at developing 'systems thinking' 'abstract thinking', 'skills to analyze and synthesize', and 'skills to apply knowledge', through 'extensive problem solving sessions', 'hands on practice under various hardware/software environments', 'four minor projects and 'one semester full-time internship project". In addition, 'social interaction skills', 'communication skills', 'life skills', 'entrepreneurial skills', and 'research skills' which are necessary for career growth and for leading quality life are also imparted.

#### 5. LEARNING OUTCOMES FROM THE MCA PROGRAMME

At the end of the course the student should be able to:

- (a) Analyze problems and design effective and efficient software solutions.
- (b) Develop software under latest Application Development Environments.

- (c) Learn new technologies with ease and be productive at all times.
- (d) Read, write, and contribute to technical literature.
- (e) Work in teams.
- (f) Be a good citizen in all respects.

.

#### 6. ACADEMIC PLANNER

	For June Admission Session Students	For January Admission Session Students
Admission Date	1 <sup>st</sup> July to 31 <sup>st</sup> August	1 <sup>st</sup> January to 28 <sup>th</sup> February
Eligibility Document Submission	1 <sup>st</sup> July to 30 <sup>th</sup> September	1 <sup>st</sup> January to 31 <sup>st</sup> March
	For Sem - I, III - August to	For Sem - I, III - March to
Internal Home	September	April
<b>Assignment Submission</b>	For Sem - II, IV - March to	For Sem - II, IV - August to
	April	September
	For Sem - I, III - August to	For Sem - I, III - March to
<b>Examination Form</b>	September	April
Submission	For Sem - II, IV - March to	For Sem - II, IV - August to
	April	September
University	For Sem - I, III - December	For Sem - I, III - June
Examinations	For Sem - II, IV - June	For Sem - II, IV - December

#### 7. ADMISSION PROCEDURE

The Application Form is available on website of BVDU School of Distance Education i.e. distance.bharatividyapeeth.edu. The candidate will have to apply for admission to any academic programme of his/her choice thorough online. The candidate will be admitted provisionally to the programme on verification of the eligibility for admission. He/She will be asked to complete the eligibility requirement by submitting the required Marksheets, Leaving/Transfer Certificate, Educational Gap Certificate (if required), Aadhaar Card etc. After verification of required documents candidate admission will be confirmed.

#### 8. ELIGIBILITY FOR ADMISSION TO THIS PROGRAMME:

Admission to the programme is open to any candidate (Graduate) of any recognized University satisfying the following conditions.

The candidate should have secured at least 50% (45% for SC/ST).

Mathematics as one of the subject at 12th or graduation.

#### 9. DURATION OF THE PROGRAMME

The duration of this programme is three years divided in to six semesters or a minimum of 100 credits whichever is later. The medium of instruction and examination will be only English.

Minimum - 3 Years, Maximum - 6 Years

#### 10. MEDIUM

The medium of instruction and examination is English only.

#### 11. STUDENT SUPPORT SERVICES

### a) Student Counseling:-

Full time Student Counseling Desk is available at BVDU School of Distance Education, Pune (Head Quarter). Student can contact to this office and get detail information related to Admission, Programme eligibility, Programme fees, Important Dates related to all Academic Activities, details of Academic Study Centre, Information of Examinations etc. As well as student can contact to this office through email for their queries.

## b) Personal Contact Session (PCP):-

Personal Contact Sessions conducted by Academic Study Centre and organized on holidays, normally at time convenient to the student, during which a qualified expert faculty gives explanations and help to clear the doubts and difficulties of the students and also delivering instructions to the students about study material.

#### c) E-Learning Support:-

The electronic versions of learning resources in mobile-ready formats are available freely on `e-Learning Environmental Portal" of School of Distance Education (econnect.bvuict.in/econnect/) for students. Details programme Syllabus, Videos of Expert Lecturers on various Topics, Self Learning Material, Old Question Papers are also available on this portal. Student can easily access this instructional material.

## d) Self Learning Material (SLM):-

Soft Copies of Self Learning Materials (SLM) will be available on e-Learning Environment Portal of School of Distance Education (SDE) https://www.bvuict.in

## 12. METHODS AND MEDIA USED IN SELF INSTRUCTIONAL MATERIAL DELIVERY

Self Instructional Material is delivered in various media. The printed copies of learning resources in Self Instructional format for this programme is made available to the students through Academic Study Centres. The electronic version of the learning resources including the lectures, instructional material, lectures in mobile-ready formats are available freely on the `e-learning Environmental Portal` of School of Distance Education.

#### 13. FACULTY AND SUPPORT STAFF

As per the requirement of programme faculties (internal and external) are available in adequate number. They are conducting all academic activities related to this programme.

#### 14. EVALUATION OF LEARNER

As a part of evaluation of learner following activities are conducting at every Academic Study Centre.

- Continuation / Internal Assessment of each subject
- Conducting Tutorials
- Conducting Term End Examinations at the end of each session.
- Question Papers Sets with Multiple Choice Questions

## GRADING SYSTEM FOR PROGRAMMES UNDER FACULTY OF MANAGEMENT STUDIES:

#### **15. SCHEME OF EXAMINATION:**

For some courses there is Internal Assessment (IA) conducted by the respective institutes as well as a University Examination (UE) at the End-of-the Term. UE will be conducted out of 70 marks and IA will be conducted for 30 marks then these are converted to grade points and grades as per the Table I. For courses having only Continuous Assessment (CA) the respective institutes will evaluate the students in varieties of ways, three or four times, during the term for a total of 100 marks. Then the marks will be converted to grade points and grades using the Table I.

#### 16. STANDARDS OF PASSING & RULES OF ATKT:

For all courses, both UE and IA constitute separate heads of passing (HoP). In order to pass in such courses and to earn the assigned credits, the learner must obtain a minimum grade point of 5.0 (40% marks) at UE and also a minimum grade point of 5.0 (40% marks) at IA. A student who fails at UE in a course has to reappear only at UE as backlog candidate and clear the Head of Passing. Similarly, a student who fails in a course at IA has to reappear only at IA as backlog candidate and clear the Head of Passing to secure the GPA required for passing.

The 10 point Grades and Grade Points according to the following table:

Range of Marks (%)	Grade	Grade Point
80≤Marks≤100	0	10
70≤Marks<80	A+	9
60≤Marks<70	Α	8
55≤Marks<60	B+	7
50≤Marks<55	В	6
40≤Marks<50	С	5
Marks < 40	D	0

The performance at UE and IA will be combined to obtain GPA (Grade Point Average) for the course. The weights for performance at UE and IA shall be 70% and 30% respectively. GPA is calculated by adding the UE marks out of 70 and IA marks out of 30. The total marks out of 100 are converted to grade point, which will be the GPA.

#### **Award of Honours:**

A student who has completed the minimum credits specified for the programme shall be declared to have passed in the programme. The final result will be in terms of letter grade only and is based on the CGPA of all courses studied and passed. The criteria for the award of honours are given below.

Range of CGPA	Final Grade	Performance Descriptor	Equivalent Range of Marks (%)
9.5≤CGPA ≤10	0	Outstanding	80≤Marks≤100
9.0≤CGPA ≤9.49	A+	Excellent	70≤Marks<80
8.0≤CGPA ≤8.99	Α	Very Good	60≤Marks<70
7.0≤CGPA ≤7.99	B+	Good	55≤Marks<60
6.0≤CGPA ≤6.99	В	Average	50≤Marks<55
5.0≤CGPA ≤5.99	С	Satisfactory	40≤Marks<50
CGPA below 5.0	F	Fail	Marks below 40

#### **RULES OF ATKT:**

1.A student is allowed to carry backlog of any number of subjects for Semester IV. 2.A student must pass Semester I and Semester II to appear for Semester V.

#### **17. STRUCTURE:**

## SEMESTER - WISE COURSE STRUCTURE FOR MCA Semester I

Course	Course	Credits	IA	EoTE
Number	Title		Marks	Marks
101	C Programming	3	30	70
102	Computer Organization And		30	70
	Architecture	3		
103	Database Management Systems	3	30	70
104	Discrete Structures	2	30	70
105	Management Functions	2	30	70
106	Web Supporting Technologies	3	-	100
107	C Lab	1	-	100
108	Soft Skills	1	50	-
109	Self learning-1	1	50	-
	Total	19	250	550

## Semester II

Course	Course	Credits	IA	EoTE
Number	Title		Marks	Marks
201	Data structure and Algorithms	3	30	70
202	Operating Systems	3	30	70
203	Software Engineering	3	30	70
204	Statistical Techniques	2	30	70
205	Financial Accounting	2	30	70
206	Database Management Systems Lab	3	-	100
207	Data Structures Lab	1	-	100
208	Project-I	1	-	50
209	Self-learning-2	1	50	-
	Total	19	200	600

## Semester III

Course	Course	Credits	IA	EoTE
Number	Title		Marks	Marks
301	Artificial Intelligence	3	30	70
302	Computer Networks	3	30	70
303	Object Oriented Analysis And Design	3	30	70
304	Probability and Graph theory	2	30	70
305	Organizational Behaviour	2	30	70
306	Object Oriented Programming	3	30	70
307	Object Oriented Programming Lab	1	-	100
308	Project-II	1	-	50
309	Self learning-3	1	50	-
	Total	19	230	570

## **Semester IV**

Course	Course	Credits	IA	EoTE
Number	Title		Marks	Marks
401	Data Warehousing and Data Mining	3	30	70
402	Information Security	3	30	70
403	Design Patterns	3	30	70
404	Elective-I	2	30	70
405	Elective-II	2	30	70
406	Lab Elective-I	3	-	100
407	Linux Lab	1	-	100
408	Project-III	1	-	50
409	Self learning-4	1	50	-
	Total	19	200	600

#### Semester V

Course	Course	Credits	IA Marks	<b>EoTE Marks</b>
Number	Title			
501	Data Science	3	30	70
502	Optimization Techniques(basic)	3	30	70
503	Software Project Management	3	30	70
504	Elective-III	2	30	70
505	Elective-IV	2	30	70
506	Lab Elective-II	3	-	100
507	Lab on Current Trends	1	-	100
508	Project-IV	1	-	50
509	Self learning-5	1	50	-
	Total	19	200	600

## **List of Elective Groups:**

These are the broad Elective groups and a student can select only one group for his specialization. Each group will have 4 subjects, of which a student will study first 2 in Semester IV and other 2 in Semester V.

Elective Group
Cloud Computing
Data Analytics
Linux
Open Source Technologies
Mobile Computing
Dot Net Technologies
Net Centric Technologies
Information Systems
IOT
Big Data
Cyber Security

Elective No.	Elective Group	Course No	Course Name
		404-01-A	Virtualization
01	Cloud	405-01-B	Cloud Computing Concepts
	Computing	504-01-C	Cloud Solutions
		505-01-D	Cloud Computing
		404-02-A	Algorithms for Advanced Analytics
	Data Analytica	405-02-B	Machine Learning Techniques
02	Data Analytics	504-02-C	Weka
		505-02-D	Statistical Computing
		404-03-A	Linux Desktop Environment and Shell
	Linux		Programming
03		405-03-B	Linux System Administration
		504-03-C	Linux Network Administration
		505-03-D	Linux Internals and Network
		404-04-A	Python
	Open Source	405-04-B	Perl Scripting
04	Technologies	504-04-C	PHP
		505-04-D	Ruby
		404-05-A	HTML 5
	Mobile Computing	405-05-B	Java Script Programming
05		504-05-C	Android
		505-05-D	Hybrid Application Development

		404-06-A	C# Programming
	Dot Net	405-06-B	ASP .NET with C#
06	Technologies	504-06-C	C# Windows Programming
		304-00-0	O# Willdows I Togramming
		505-06-D	Advanced ASP.Net with MVC
		404.07.4	LITALIS
		404-07-A	HTML 5
	Net Centric	405-07-B	Java Script Programming
07	Technologies		
	rechhologies	504-07-C	Ajax Programming
		505-07-D	Web Services
			1.00 00.0000
		404-08-A	Enterprise Resource Planning
		405-08-B	E Commerce
08	Information	405-08-B	E Commerce
	Systems	504-08-C	Recommender System
		505-08-D	Knowledge Management
		404-09-A	IoT Architecture And Protocols
		405-09-B	Sensors and Fundamentals with Hands-on lab
	IOT		Node.js/Raspberry PI/Python
		504-09-C	Internet Of Things: Sensing And Actuator Devices
09		004 00 0	internet of mings. Sensing/marketactor bevices
		505-09-D	Smart city use case, MQTT, Integrating on Cloud
		404.40.4	Dusings Intelligence Applications
		404-10-A	Business Intelligence Applications
		405-10-B	Business Intelligence Tools
	Big Data	_	
10		504-10-C	Introduction to Big Data
		505-10-D	Hadoop
	Cyber Security	404-11-A	Introduction to Linux

	4	405-11-B	Information Security Concepts
11		504-11-C	Information Security Threats
		505-11-D	Information Security Administration

#### SEMESTER VI

Course	Course	Credits	IA Marks	EoTE Marks
Number	Title			
601	Internship Project	5	-	100

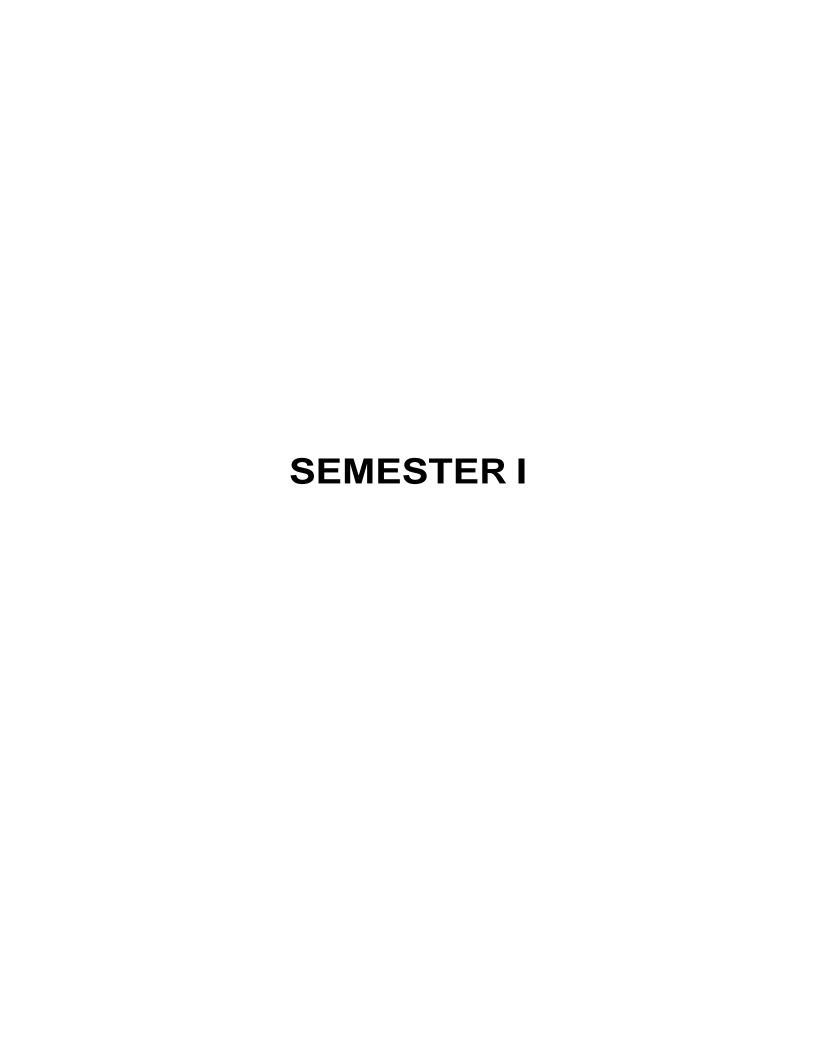
#### **Practical Examinations:**

For courses Nos. 106,107,206,207,307,406,407,506 and 507 there will be practical examination.

For course No 507 Lab on Current Trends, Every center can decide the Programming Language to be taught depending upon the current industry demand and students interest.

## **Self Learning:**

For Self Learning- 1 (109), Self Learning- 2 (209), Self Learning- 3 (309), Self Learning- 4 (409), Self Learning- 5 (509), students should select any one recent/upcoming topic related to Societal Concerns (SEM I to SEM III) and on computer science (SEM IV and V), study it thoroughly and submit a project report at the end of the semester.



Course Number	Course Name	Credits	
101	C Programming	3	

This is a first course in programming. The objective of this paper is to teach the Programming Language C. However, the process of learning a computer language will also be emphasized. Emphasis is also on semantics and problem solving.

#### **Expected Outcome:**

At the end of the course a student should be able:

- To solve a given problem using C Program C
- Understand and use Clibraries,
- Trace the given C programmanually
- Effectively use of Arrays and functions
- Write C program for simple applications of real life using structures and Unions.

### References (Books, Websites etc):

- 1. Let us C Y.Kanetkar, BPB Publications 4. Yashawant Kanetkar, let Us C, BPB Publication
- 2. Programming in C Gottfried B.S., TMH 2.
- 3. The "C" programming language B.W.Kernighan, D.M.Ritchie, PHI
- 4. Programming in ANSI C Balaguruswami, TMH
- 5. C- The Complete Reference H.Sohildt, TMH
- 6. A Structured Programming Approach using C B.A. Forouzan & R.F. Gillberg, THOMSON Indian Edition
- 7. Computer fundamentals and programming in C Pradip Dey & Manas Ghosh, OXFORD

## Suggested MOOC:

Please refer these websites for MOOCS:

NPTEL / Swayam

www. edx.com

	Course Plan
Uni t	Contents
1	Basics to learn a Programming Language:  Evolution of programming languages, structured programming, the compilation process, object code, source code, executable code, operating systems, interpreters, linkers, loaders, compilers, fundamentals of algorithms, flow charts. Concepts of a Program and subprogram, Procedures and functions, Syntactic, Semantic, and Logical Errors in a program; Program Correctness- Verification and Validation, Concept of Test Data
2	C Language Fundamentals: Origins of C, Characters and Character Set of C, Variables and Identifiers, Built-in Data Types, Variable Definition, Constants and Literals, Simple Assignment Statement, Operators and

	operands, Unary and Binary Operators, Concept of Expression, Arithmetic Expressions, Relational Expressions, Assignment Expressions. Evaluation of Expressions, Concepts of Precedence and Associativity, Table of Precedence and Associativity. Basic Input/Output Statement, The function main()
3	Control Statements:
	Control Structures, Decision Making within a Program, Conditions, Relational Operators, Logical Connectives, Decision Making and Branching: If Statement, If-Else Statement, Switch Statement Decision Making & Looping: While Loop, Do While, For Loop. Nested Loops, Infinite Loops, Structured Programming
4	Arrays:
	One Dimensional Arrays: Array Manipulation; Searching, Linear Search, Binary Search; Finding  The Lorgest/Smallest Florantin on Arrays Two Dimensional Arrays: Addition/Multiplication of
	The Largest/Smallest Element in an Array; Two Dimensional Arrays: Addition/Multiplication of Two Matrices, Transpose of a Square Matrix; Strings as Array of Characters
5	Functions: User defined and standard functions, Formal and Actual arguments, Functions category, function prototypes, parameter passing, Call-by-value, Call-by-reference, Recursion, Storage Classes. Strings in C and String manipulation functions, Input, output of string statements
6	Pointers:
	Address Operators, Pointer Type Declaration, Pointer Assignment, Pointer Initialization, Pointer
	Arithmetic, Passing parameters by reference, pointer to pointer, linked list, pointers to functions,
	Arrays and Pointers, Pointer Arrays, Dynamic memory allocation
7	<b>Structures, Unions:</b> Declaration of structures, declaration of unions, pointer to structure & unions.
	Additional Features in C: Command line arguments, bit wise operators, enumerated data types,
	type casting, macros, the C preprocessor, more about library function

Course Number	Course Name	Credits	
102	Computer Organization and	3	
	Architecture		

Main objective of this paper is to learn structure and functioning of various hardware components of digital computer. Also study the interactions and communication among these hardware components

## **Expected Outcome:**

At the end of this course, student should be able to understand

- Simple machine architecture and the reduced instruction set computers.
- Memory control, direct memory access, interrupts, and memory organization
- Basic data flow through the CPU (interfacing, bus control logic, and internal communications).
- Number systems, instruction sets, addressing modes, and data/instruction formats.

## References (Books, Websites etc):

- M Morris Mano Computer systems Architecture third edition Prentice Hall of India Publication
- 2. Anita Goel: Computer Fundamentals Pearson Publications

#### **Suggested MOOC:**

Please refer these websites for MOOCS:

NPTEL / Swayam

www. edx.com

	Course Plan	
Unit	Contents	
1	Introduction To Computer Hardware & Computer security:	
	Computer: Block diagram, Generations, types, Applications, Interconnecting the units of computer, performance of computer. Computer Security: threats and security attack, Malicious software, Hacking, Security services, Firewall.	
2	Introduction To Digital Computer –	
	Data Representation – Data Types – Complements – Arithmetic Operations – Representations – Fixed –Point, Floating – Point, Decimal Fixed – Point – Binary Codes- Logic Gates, Boolean Algebra, Map Simplification – Combinational Circuits: Half-Adder, Full Adder- Flip Flops - Sequential Circuits	
3	Introduction To Digital Components And Micro Operations	
	ICs – Decoders – Multiplexers – Registers – Shift Registers – Binary Counters –	
	Memory Unit – Register Transfer Language – Register Transfer – Bus And Memory	

	Transfers – Arithmetic, Logic And Shift Micro Operations, Arithmetic Logic Shift Unit.
4	Computer organization And Programming –
	Instruction Codes – Computer Registers – Computer Instructions – Timing And Control – Instruction Cycle – Memory Reference Instructions – I/O And Interrupt – Machine Language – Assembly Language – Assembler - Program Loops – Programming Arithmetic And Logic Operations – Subroutines – I/O Programming.
5	Memory Organization And CPU — Memory Hierarchy — Main Memory — Auxiliary Memory — Associative Memory — Cache Memory — Virtual Memory — Memory Management Hardware — CPU: General Register Organization — Control Word — Stack Organization — Instruction Format — Addressing Modes — Data Transfer And Manipulation — Program Control, RISC
6	Input – Output Organization Peripheral Devices – Input-Output Interface – Asynchronous Data Transfer – Modes Of Transfer – Priority Interrupt – DMA – IOP – Serial Communication
7	<b>Pipeline And Vector Processing</b> — Parallel processing — Pipelining - Arithmetic pipeline - Instruction pipeline - RISC pipeline, - Vector processing - Array processor

Course Number	Course Name	Credits	
103	Database Management Systems	3	

The goal of this course is to teach the fundamentals of the database systems at a master level. A variety of topics will be covered that are important for modern databases in order to prepare the students for real life applications of databases. The course aims to impart knowledge of the concepts related to database and operations on databases. It also gives the idea how database is managed in various environments with emphasis on security measures as implemented in database management systems.

#### **Expected Outcome:**

After going through this course a student should be able to:

- Understand the concept of database and techniques for its management.
- Design different data models at conceptual and logical level and translate ER Diagrams to Relational Data Model.
- Normalize the database.
- Write queries using Relational Algebra.
- Describe the file organization schemes for DBMS.
- Describe and use features for Concurrency and Recovery.
- Understand data security standards and methods.
- Understand the fundamentals of Distributed Database Systems.

#### References:

#### Books:

- 1. "Fundamentals of Database Systems" Global Edition By Ramez Elmasri, Shamkant B. Navathe
- 2. "Database System and Concepts" A Silberschatz, H Korth, S Sudarshan, McGraw-Hill.

#### **Suggested MOOC:**

Please refer these websites for MOOCS:

NPTEL / Swayam

www.edx.com

	Course Plan
Unit	Contents
1	Introduction to DBMS:
	Difference between Data, Information, Data Processing & Data Management. File Oriented
	Approach, Database oriented approach to Data Management, Need for DBMS, Characteristic of
	Database, Database Architecture: Levels of Abstraction, Database schema and instances, 3 tier
	architecture of DBMS, Data Independence. Database users, Types of Database System. Database
	Languages, DBMS interfaces.
2	Data Modeling in Database :
	Data Models, Logical Data Modeling: Hierarchical Data Model, Network Data Model, Relational
	Data Model. Conceptual Data Modeling: Entity Relationship Model, Entities, Attributes, Types
	of Attributes, Relationships, Relationship set, Degree of relationship Set, Mapping Cardinalities,
	Keys, ER Diagram Notations, Roles Participation: Total and Partial, Strong and Weak Entity Set.

The extended entity relationship (EER) model, Subclass, Superclass, generalization, specialization, Attribute Inheritance. **Relational Data Model**Codd's Rules for RDBMS, Translating ER Diagram to Relational Database.

#### 3 Normalization and Relational Algebra:

Normalization Vs De-Normalization, Decomposition, Lossy and Lossless Decomposition, Functional Dependencies, Normal forms 1NF, 2NF, 3NF, BCNF, Case Studies on Normalization.

## Relational Algebra:

Keys: Composite, Candidate, Primary, Secondary, Foreign, Relational Relational Algebra Operators: Select, Project, Divide, Rename. Set Operations: Union, Intersect, Difference, And Product, Joins: Outer Joins, Inner Joins with example.

#### 4 File Structures and Data Administration:

File Organization, Overview of Physical Storage Media, Magnetic Disk, RAID, Tertiary Storage, Storage Access, Data Dictionary Storage, Organization of File (Sequential, Clustering), Indexing and Hashing, Basic Concepts, indices, B+ Tree index file, B- tree index file, Static hashing, Dynamic Hashing.

## 5 Concurrency Control And Recovery Techniques: Concurrency Control:

Single User and Multiuser systems, Multiprogramming and Multiprocessing, Basic Database access operations, Concept of transaction, transaction state, ACID properties, Schedules, Serializability of schedules., Concurrency Control, Need for Concurrency control, lock based protocols, timestamp based protocols, Multiple granularity, Multiple Version Techniques, Deadlock and its handling, Wait-Die and Wound-Wait, Deadlock prevention without using timestamps, Deadlock detection and time outs, Starvation

#### **Recovery Techniques:**

Database Recovery, Types of Failures, Storage Structure: Volatile, Non Volatile and stable storage, Data access. Recovery and atomicity, Recovery Techniques / Algorithms: Log Based Recovery, Check points, Shadow Paging

#### 6 Data Administration And Security:

Data administration, Role and Responsibility of DBA, Creating/Deleting/Updating table space, Database Monitoring, User Management,

Basic data security principles – user privileges, data masking, encryption and decryption. Data Security Implementation, revalidation of user, role, privileges. Data Quality Management, Basic quality principles, data quality audit, data quality improvement

#### 7. Introduction to Advance Databases:

#### **Distributed Database:**

Heterogeneous and Homogeneous Databases, Distributed database features and needs, Advantages and Disadvantages, Distributed Database Architecture. Levels of distribution, transparency, replication. Fragmentation.

#### **Data Warehouse:**

Data Warehouse defined, Need for Data Warehouse, Characteristics of Data Warehouse, Multidimensional Data Model, OLTP vs. OLAP, A three tier Data Warehouse Architecture, Data Mart Vs. Data Warehouse.

Course Number	Course Name	Credits	
104	Discrete Structures	2	

- 1. To learn basic mathematical course ,eg. Sets, Functions, Graph.
- 2. To be familiar with formal mathematical reasoning eg. Logic proofs.
- 3. To improve problem solving skills.
- 4. To see the connections between Discrete structure Computer Science

#### **Expected Outcome:**

- a) Apply standard Mathematical methods.
- b) Write code to implement solution procedures.
- c) Search for information in tacking advanced problems.
- d)Formulate Al problems mathematically.

#### **Reference Books:**

Kenneth H.Rosen, Discrete Mathematics and its Applications Edition 6th Tata McGraw Hil Schaum's outlines Discrete Mathematics

Discrete Mathematics N CH S N Lyneger and K.A. Venkatesh

#### **Suggested MOOC:**

Please refer these websites for MOOCS:

NPTEL / Swayam

www. edx.com

www.coursera.com

## Course Plan

Unit	Contents
1	Propositional logic: Proposition logic, basic logic, logical connectives, truth tables, tautologies, contradiction, normal forms(conjunctive and disjunctive), modus ponens and modus tollens, validity, predicate logic, universal and existential quantification. Notion of proof: proof by implication, converse, inverse, contrapositive, negation, and contradiction, direct proof, proof by using truth table, proof by counter example.
2	Set and Relation Set Theory: Definition of Sets, Venn Diagrams, complements, Cartesian products, power sets, counting principle, cardinality and count ability (Countable and Uncountable sets), Partition of set, proofs of some general identities on sets, Fuzzy set, Fuzzy set operation, rough set concept Relation: Definition, types of relation, composition of relations, domain and range of a relation, pictorial representation of relation, properties of relation, partial ordering relation, Equivalence Relation, Relation Matrices
3	<b>Function</b> : Definition and types of function (one to one, onto, Inverse) composition of functions, Graph of Functions, Some Functions in Computer Science, Growth of Functions recursively functions.

4	Algorithm, the Integers and Matrices:
	Algorithm, growth of function, Complexity of algorithm, Primes and Greatest Common Divisors, Integers algorithm
	, , ,
5	Partial Order and Structure: Partially Ordered, Sets, Lexico graphics Order, Hasse Diagram, Maximal and Minimal elements of a Poset,
	Concept of Lattice, Boolean Functions, Logic Gates, Minimization of Combinational circuit
6	Combinatories:  Mathematical induction, recursive mathematical definitions, basics of counting, permutations, combinations, inclusion-exclusion, recurrence relations (nth order recurrence relation with constant coefficients, Homogeneous recurrence relations, Inhomogeneous recurrence relation), generating function (closed form expression, properties of G.F., solution of recurrence relation using G.F, solution of combinatorial problem using G.F.)
7	Modelling Computation: Language and Grammar, Finite State Machine with output, Finite State Machine with no output, Language Recognition

Course Number	Course Name	Credits	
105	Management Functions	2	

- 1. To orient the students to principles of management
- 2.To make them comprehend the process of management
- 3. To internalize the principles through rigorous assignments where they shall observe, analyze and infer the presence of principles transformed into practice.

#### **Expected Outcome:**

At the end of the course, the students shall acquire

- 1. Understanding of functions of management
- 2. Understand the principle of management woven in to the process of management
- 3. Understand how they are modified in to practice to suit the requirements
- 4. How IT influences the process of management

#### References:

#### Books:

- 1. H.Welrcih, Mark Cannice, H. Koontz, Management, A Global and Entrepreneurial Perspective, Mcgraw-Hill Companies, 12th edition.
- 2. P.C. Tripathi, P.N. Reddy, Principles and Practice of Management, Tata Mcgraw Hill, Third Edition
- 3. L.M. Prasad, Principles and Practice of Management, Seventh Edition
- 4. Stephan Robbins, Mary Coutler, Management

## Suggested MOOC:

Please refer these websites for MOOCS:

NPTEL / Swayam

www.edx.com

	Course Plan
Unit	Contents
1	The need of Management Study, Process of Management, Characteristics of Professional
	Management, Brief Review of Management Thought Social Responsibility of Management
2	Decision Making Process, Planning and Steps in Planning, Types of Plan Making Planning
	Effective , Case Study on Planning, MBO
3	Organization, Meaning and Process, Departmentalization,, Organization Structure, Authority
	and Delegation, Centralization verses Decentralization, Team Work, Case Study
4	Co-ordination – meaning and need, Techniques of establishing Co-ordination
	Difficulties in establishing co-ordination , Case Study
5	Formal and Informal Organization, Manpower Planning, Recruitment and Performance
	Appraisal, Compensation and Incentives, issues related to Retention
	Case study
6	An overview of Communication, Supervision and Direction, Leadership Styles, Control – need
	and types and control techniques.
	In addition there shall be tutorials of written examination type, field study and presentation.
7.	Case Studies

Course Number	Course Name	Credits	
106	Web Supporting Technologies	3	

- To understand the basic concepts of the World Wide Web
- To understand and practice HTML as markup language
- To understand and practice embedded dynamic scripting on client side Internet Programming
- To understand and practice web development techniques on client-side
- To understand and practice server-side scripting

## Syllabus Outline:

- Understanding of internet and intranet- working of WWW, types Protocols and working of HTTP and types of servers
- UI Design Markup Language: Introduction to HTML5 Cascading Style Sheet: Introduction to CSS3.
- Client Side Scripting using JAVASCRIPT Introduction to JavaScript Document Object Model -Event Handling - Controlling Windows & Frames and Documents -Browser Management and Media Management - Object-Oriented Techniques in JavaScript - JQuery.
- Server SideScripting using PHP Introduction to PHP Programming basics Reading Data in WebPages - Embedding PHP within HTML - Establishing connectivity with MySQL database.

## **Expected Outcome:**

Upon successfully completing this course the student will be able to

- Understand concept of internet and how it functions
- Use HTML tag to format contents of web page
- Use Cascading Style Sheets (CSS) to apply user defined look and feel
- Apply Java Script to validate form data and generate dynamic contents
- Make use of PHP to generate server side response using MYSQL as databse

#### References (Books, Websites etc):

- 1. Thomas Powell, Web Design The complete Reference, Tata McGrawHill
- 2. Thomas Powell, HTML and XHTML The complete Reference, Tata McGrawHill
- 3. Thomas Powell and Fritz Schneider JavaScript 2.0 : The Complete Reference, Second Edition
- 4. PHP: The Complete Reference By Steven Holzner, Tata McGrawHill
- 5. Ivan Bayross (2006) Web Enabled Commercial Application Development Using HTML, DHTML, JavaScript, Perl CGI, BPB Publications.
- 6. Luke Welling, PHP and MySQL Web Development, Pearson Education; Fifth edition

#### Suggested MOOC:

Please refer these websites for MOOCS:

NPTEL / Swayam

www. edx.com www.coursera.com

## Syllabus/Course Outline

	Contents
1	Understanding internet and intranet, Introduction to WWW, WWW Architecture,
	Concept of protocol ant its types: SMTP,POP3,File Transfer, Overview of HTTP, HTTP
	request and response. Various web server, using Apache as web server, Installation of
	Apache, Apache Directory Structure, apache configuration, creating application folder,
	storing and accessing files from server
	Types of Markup Language and HTML as markup language, basic structure of HTML, Head Section and elements of head section, Meta tags and external link tags HTML body content tags: header tags, Paragraph, span and pre tags, text formatting tags,
	Ordered and unordered list tag, Table tag, div tag, Frames and framesets, Anchor Links
	and named anchors, image tag and using image mapping for hotspot, working with forms: Form tag, POST and GET methods, working with Text input, Text Area,
	Checkbox and radio and other form elements;
3	Introducing CSS, Types of style sheets: inline, embedded and external style sheets, working with CSS properties: text properties, color and background properties, border
	and shading, box and block properties, positioning with CSS, various types of CSS
	selectors: universal, class, ID, child, descendent, adjacent sibling, attribute and query.
	Client Side Scripting: Introduction to JavaScript, data types, Operators, conditional and
	iterative Statements, Introduction to arrays, arrays with methods, Math, String and Date
	objects, working with DOM: Window, Navigator, History, Location, Link, Anchor and
	form elements, functions and objects, methods, handling events and form validations
	Advanced JavaScript: Browser Management and Media
	Management – Classes – Constructors – Object-Oriented
	Techniques in JavaScript – Object constructor and Prototyping -
	Sub classes and Super classes – JSON - JQuery and AJAX.
	Why PHP and MySQL?, Server-side web scripting, Installing PHP, Adding PHP to
	HTML Syntax and Variables, PHP control structures and loop, Passing
	informationbetween pages, Strings, Arrays and Array, Functions, Numbers, working
	with String and Regular Expressions
	Concept of Cookies and sessions, when and how to use cookies and sessions, Using
	MySQL to create database and tables, using queries to inset and update data, using PHP
	to interact with MySQL, Displaying data from tables in tables, using form data to insert,
1	update database, deleting data from table by getting criterion through forms, working with E-Mail

Course Number	Course Name	Credits	
107	C Lab	1	

This is companion course of C Programming

#### **Syllabus Broad Units:**

This Companion course of C programming; Practical aspects of C programming towards problem solving is covered.

## **Expected Outcome:**

The students will develop adequate programming skills with respect to following

- 1. Implement a real world problem using basic constructs of C language.
- 2. Develop an application using Decision making and looping
- 3. Make use of proper operators to solve problem.
- 4. Make use of Arrays and pointers efficiently and handling strings.
- 5. Comprehend the dynamic memory allocation and pointers in C.
- 6. Able to define new data types using enum, structures and typedef.

#### References (Books, Websites etc):

- 1. Let us C Y.Kanetkar, BPB Publications4. YashawantKanetkar, let Us C, BPB Publication
- 2. Programming in C Gottfried B.S., TMH 2.
- 3. The "C" programming language B.W.Kernighan, D.M.Ritchie, PHI
- 4. Programming in ANSI C Balaguruswami, TMH
- 5. C- The Complete Reference H.Sohildt, TMH
- A Structured Programming Approach using C B.A. Forouzan& R.F. Gillberg, THOMSON Indian Edition
- 7. Computer fundamentals and programming in C PradipDey& Manas Ghosh, OXFORD

#### C Lab Outline

Sr.	Programming Exercises	
No		
1	Compilation and Executing programs	
	Arithmetic operations	
	Use of Symbolic constants	
	Demonstrating the following gcc options -o, -c, -D, -I, -I, -g, -E	
	Note :Algorithm of every program should be written. Properly document the programs	
	using comments. Author name and date, purpose of each variable and constructs like	
	loop and functions should be indicated/ documented.	
	gcc or an equivalent compiler is assumed.	
2	Program to demonstrate the following	
	<ul> <li>Branching</li> </ul>	

	<ul> <li>Nested Branching</li> </ul>
	<ul> <li>Looping</li> </ul>
	- Selection
3	Working with functions
	<ul> <li>Writing function prototype and definition</li> </ul>
	<ul> <li>Using functions to solve problems (Calling a function)</li> </ul>
	<ul><li>Using recursion</li></ul>
	<ul> <li>Storage classes - Using register, extern and static</li> </ul>
4	Using debugger and Creating Libraries
	Important Commands - break, run, next, print, display, help
	Functions  Operation I have been file for Function But at the second sec
	Creating Header file for Function Prototype
	Compiling and storing Function Definition in Library
	(archive) file
5	Arrays
	1D - Linear Search, Sort
	2D - Matrix operations
	Strings, Structure, Union
6	Pointers, Dynamic Memory Allocation
	Structure Pointer
	Array of Pointers, Ragged Arrays, Function pointer
7	Structures
	Making use of structures to define new types(user defined types)
	<u> </u>

Course Number	Course Name	Credits	
108	Soft Skills	1	

- 1. To provide Confidence building and soft skills development.
- 2. To develop decision making and analytical skills.
- 3. To let students make a transition from the academic mode to the corporate and entrepreneurial mode

## **Expected Outcome:**

- This course would be handy for those who are attending interviews at the company premises, even if it is arranged by the institute. You need to differentiate yourself as a better candidate than others, which is the key to get a job.
- This will go a long way in improving your career prospects by developing skills required by a practicing manager. Thus, you will be able to handle challenging corporate assignments. Being a fresher, you will be closely monitored by your superior. This course will give you confidence to impress them with your professional attitude.
- Industry expects to spot out people for better positions, with the qualities of leadership. This is where this program will help you acquire some of the qualities of leadership.

## **Suggested MOOC:**

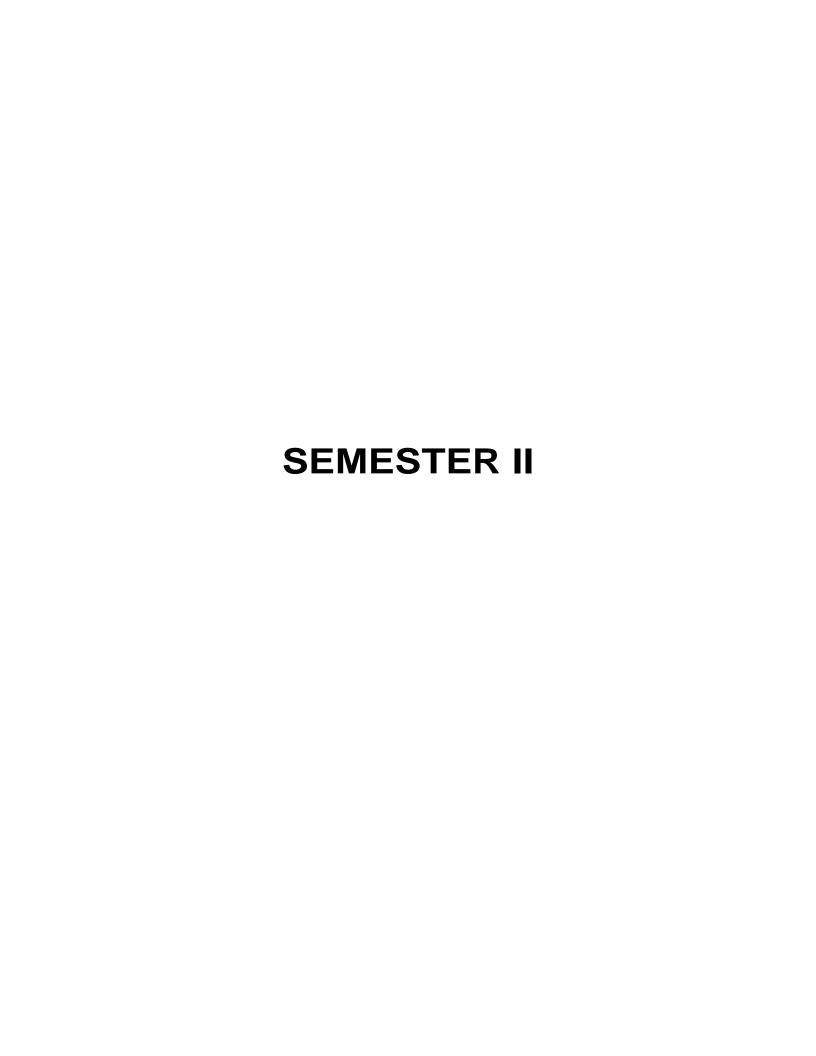
Please refer these websites for MOOCS:

NPTEL / Swayam

www. edx.com

VV VV VV .C	consens.com
	Course Plan
Sr.	
No	
1	Business Communication Skills – Email correspondence: E-mail etiquette and Writing Skills, Features of Business Correspondence, Tips for writing Business E-mails, Do"s and Don"ts of Business Communication, Examples and Exercises
2	The Art of Effective Communication: Communication skills: the importance of removing barriers, Source, Encoding, Channel, Decoding, Receiver, Feedback, Johari's Window, Public Speaking and Presentation tips, Body Language Tips, Listening skills, Common Grammatical mistakes in Written and spoken communication, Negotiation
3	Time Management: Importance of setting Tasks, Applying basic principles of Time management; identify productivity cycles, and set goals and priorities, Create a time management plan and a daily plan, Effectively utilize time by using technology and reducing time wastage.  Manage interruptions, increase meeting productivity, overcome personal time wasters, and prevent personal work overloads. Screen and organize information to reduce

	information overload
4	How to create a winning CV: Designing an Impressive CV, Defining the objective, Customizing the CV for each job, Identifying and Highlighting the right set of strengths, Presentation of academic and professional achievements, Formatting Styles, Do"s and Don"ts and common mistakes, Examples and Exercises
5	How to prepare for Interview: Introspection: Knowing yourself, your comfortable areas or subjects, Companies, sectors, functions, Employer Research, Skill set and competency mapping, Attire and Etiquette: Greetings, posture, handshakes, manners and actions, Common Interview blunders, Frequently asked questions for Freshers and Experienced professionals, Simulated Interview Situations, Do"s and Don"ts before an Interview, Common formats of Company Interview assessments, What to speak?, Latest developments about the specific sector for last 5 years, Study of regulators for sectors.
6	Preparing for Group discussion and aptitude test: Structure and Format of a GD, Difference between a Discussion & an Argument, Observing, Reflecting and designing responses within a group, The art of being assertive and persuasive, Defending your turf, Defining the correct Body Language and posture, Deconstructing Topics, Common Do"s and Don"ts, Practice and Exercise
7	Fear Factor: Removing Stage Fear Presentation Skills, Public Speaking skills, Importance of Eye Contact, Audience engagement, Forms of speech, Content Preparation, Debating, Extempore, Do"s and Don"ts, Sample Exercises



Course Number	Course Name	Credits	
201	Data Structures and Algorithms	3	

- To make familiar with linear & non linear data structures
- To develop skills to analyze the problem given and to design & develop an efficient solution to given problem
- To develop capability to choose appropriate data structures for given problems
- To imbibe programming skills & thereby making industry ready

#### Syllabus Broad Units:

## **Expected Outcome:** After undergoing this course, student will

- 1. Have thorough knowledge about data structures
- 2. Ability to design& develop program using linear data structures& non linear data structures for solving problems
- 3. Ability to choose appropriate data structures for problem solving
- 4. Ability to use combination of these data structures for problem solving.

## References (Books, Websites etc):

- 1. Behrouz A. Forouzan and Richard F. Gilberg, 2nd Edition, Thomson, 2003, Computer Science A Structured Programming Approach Using C
- 2. Basavraj S Anami, Shanmukhappa Angadi, Sunil Kumar S Manvi, PHI Publications, 2010. A Holistic approach to learning C.
- 3. Andrew Tenanbaum, Thomson, 2005, Data Structures with C.Robert Kruse & Bruce Leung, Data Structures & Program Design in C, Pearson Education,

## **Pre-requisites**

Any programming language

#### **Suggested MOOC:**

Data structures and Algorithms, Prof. Sudarshan Iyengar, IITRopar, 8 weeks, Rerun Feb 05, 2018 https://onlinecourses.nptel.ac.in/noc16 cs06 at NEPTEL

	Course Plan
Unit	Contents
1	Elementary Data Structures - Basic concepts such as data object, array, and record;
	Operations and relations on data objects; definition of data structure; Built-in data types as examples of data structures; concept of abstract data type; notation to specify an abstract data type; concepts of pre-conditions and post-conditions; Implementation of an ADT in a language; Specification and implementation of simple data structures such as Integer, Rational, Currency, Date, Temperature, distance, Pay, Marks, Grade_card etc.
2	<b>Linear Data Structures</b> (Representation in Memory and operations like insertion, deletion and traversal) – one and multidimensional array, Sparse Matrics, Pointer arrays, single link list, circular link list, double link list, applications of Linked list,: Sparse Matrix Manipulation,
	Polynomial Representation, Dynamic storage Management

3	Particular Linear Data Structures (Representation in Memory and operations like insertion, deletion and traversal) - Stacks: Applications: Evaluation of Arithmetic Expression, implementation of recursion, factorial calculation, Quick Sort, Tower of Hanoi Problem, queues, circular queue, deques; Application of queues abstract data types; Array and linked list implementations of stacks, queues, and deques;
4	File Handling: Creation, reading writing in a file. Pattern Matching and Extraction of data from a file. Reading and writing from files.
5	Hierarchical data structures - General trees and related concepts; depth first and breadth first traversal of trees; n-arytrees and important properties of n-arytrees; binary trees and their properties; binary tree traversal algorithms. Applications of Trees. B Trees: B Tree indexing, Operations on a B Tree, SETS: Representation of Sets, Operations on Sets, Applications of Sets
6	The problem of search—linear and binary search algorithms and their efficiency; binary search trees and operations on binary search trees; Improving the efficiency of search through Balanced trees—AVL trees and Red-black trees, concepts of rotation. Hash tables and related concepts in detail.
7	<b>The problem of sorting</b> – The standard sort algorithms and their efficiencies; Merge sort and quick sort algorithms and their efficiencies. The binary heaps, their array implementation; Operations on heaps and heap sort algorithm.

Course Number	Course Name	Credits	
202	Operating Systems	3	

The overall aim of this course is to provide a general understanding of how a computer works. This includes aspects of the underlying hardware as well as the structure and key functions of the operating system. Case studies will be used to illustrate and reinforce fundamental concepts.

## Syllabus Broad Units: 7

#### **Expected Outcome:**

At the end of this course, student should be able to

- Explain the concepts of process, address space, and file
- Compare and contrast various CPU scheduling algorithms
- Understand the differences between segmented and paged memories, and be able to describe the advantages and disadvantages of each
- Compare and contrast polled, interrupt-driven and DMA-based access to I/O devices
- Understand functioning and working of Windows as well as Unix operating system.

## References (Books, Websites etc):

- 1. Operating systems design and implementation by Andrew Tanenbaum and Albert Woodhull
- 2. Operating systems concept and design by Milan Milenkovic

## **Suggested MOOC:**

Please refer these websites for MOOCS:

www. edx.com

www.coursera.com

www.alison.com

	Course Plan
Unit	Contents
1	Unit 1: Introduction to Operating system:
	Definition, Importance and functions of operating systems, Types: Batch, Timesharing,
	Multitasking, multiprogramming, multiprocessing, Online operating system, Real time,
	distributed operating systems. Various Views: Command language users view, system call
	users view. Operating system concept: Processes, Files, The shell. Structures: Monolithic
	system, layered system, Virtual Machine, Client server model.
	Case Study: Unix History, General Structure of Unix, The shell of Unix operating system,
	The shell of Unix operating system
2	Processes:
	Process concept, Implicit and explicit tasking, process relationship (cooperation and
	competitions). Operating systems view of processes OS services for process management.
	Scheduling and types of Schedulers, Scheduling algorithms: First come first served, shortest
	remaining time next, Time slice scheduling, Priority based preemptive scheduling, multiple

level queues, multiple level queues with feedback, Guaranteed scheduling, Lottery scheduling. Performance Evolution.

Case Study: Unix processes and scheduling

## 3 Memory Management:

Basic Memory Management, monoprogramming without paging or swapping, multiprogramming with fixed partitions. Swapping: Memory Management with bit maps, and linked list. Virtual Memory, Page replacement algorithms: Optimal Page replacement algorithm, Not recently Page replacement algorithm, First in first out Page replacement algorithms, second chance Page replacement algorithms, clock Page replacement algorithms, least recently Page replacement algorithms, simulating LRU in software. Design issues for paging. Segmentation: Implementation of pure segmentation, segmentation with paging with example.

Case study: Memory management in Unix.

## 4 Interprocess communication and Synchronization:

Need, Mutual Exclusion, Semaphore definition, Busy- wait implementation, characteristics of Semaphore. Queuing implementation of semaphore, Producer consumer problem. Critical region and conditional critical region, what are monitors? Need of it, format of monitor with example. Messages: Basics, issues in message implementation, naming, copying, Synchronous vs asynchronous message exchange, message length, ICS with messages, interrupt signaling via messages.

Case study: Unix case study

#### 5 **Deadlocks**:

Conditions to occurs the deadlock, Reusable and consumable resources, deadlock prevention, Deadlock Avoidance, resource request, resource release, detection and recovery,

Case study: Unix case study

### 6 File systems:

Files-naming, structure, types, access, attributes, operation. Directories- system, path and operations. Implementing file and directories, disk space management, file system reliability and performance. Environment, Security flaws, Security attacks, principles for Security, user authentication. Protection domains, access control lists, capabilities.

Case Study: Unix file management and security

#### 7 Input/ output:

Principles of I/O hardware: I/O devices, device controller, DMA, Principles of I/O software : goals, interrupt handler, device drivers, Device independent I/O software. RAM Disk Hardware and software, DISK Hardware and software.

Case Study: Input output management in Unix

Course Number	Course Name	Credits	
203	Software Engineering	3	

To introduce the current methodologies involved in the design and development of Software over its entire life cycle.

#### **Expected Outcome:**

At the end of this course, student should be able to:

- Understand life cycle models, Requirement elicitation techniques, understand the concept of Analysis and Design of software.
- Implement software engineering concepts in software development to develop quality software which can work on any real machine.

#### References (Books, Websites etc):

- SOFTWARE ENGINEERING A PRACTITIONERS APPROACH seventh edition BY Roger S. Pressman McGraw Hill International Edition.
- Software Engineering by Sommerville, Pearson Education, 7th edition
- Software Engineering by K.K. Aggarwal&Yogesh Singh, New Age International Publishers.

	Course Plan		
Unit	Contents		
1.	Introduction to Software Engineering		
	Software, software characteristics, Difference between software engineering and		
	software programming, Members involved in software development.		
	Need of Feasibility study, types of Feasibility study, Cost Benefit Analysis.		
	General software development life cycle with all phases. Overview of software models		
	(Waterfall, Prototyping, Spiral and Rapid Application Development model).		
	Agile Software Development methodologies.		
2.	Requirement Engineering Concepts and Methods		
	What is Requirement Engineering, Types of requirements, Requirement elicitation techniques- Traditional methods and Modern methods, Verification and validation process.		
	Principles of Requirement Specification, Software Requirement Specification document Outline Characteristics of good SRS: - correct, complete, unambiguous, consistent, modifiable, traceable, Understandable Case study on DFD and ERD mechanism.		
3.	Design Concept and Methods		
	Software Design and software Engineering. Software Design process and principles,		
	Design concepts: Abstraction, Refinement, Modularity, Architecture, Control		
	hierarchy, Structural partitioning, Data structure, Procedure and Data hiding		
	Modular design: Functional independence, Cohesion and Coupling concepts		
	Architectural design process: Transform flow and Transaction flow		

	Jser Interface design: - Elements of good design, design issues, Features of modern
	GUI,
	Guidelines for interface design
	Procedural design: - Structured Programming, Program Design Language
	Report Design
	Software Quality Assurance
	Quality concept: (quality, quality control, quality assurance, cost of quality), SQA
	activities,
	SQA plan. Formal Technical review: Review meeting, review reporting and review guidelines
	Software Configuration Management: - What is configuration management, Baseline,
	Software Configuration items.
	SCM process- Identification of objects, Version control and Change control
	Software Testing and Testing Strategies
	Software Testing and Testing Strategies  Software Testing Fundamentals:-Testing Objectives and Testing Principles.
	White Box Testing, Black Box Testing: - Graph Based Testing Methods, Equivalence
	Partitioning, Boundary Value Analysis.
	Festing Strategies for Conventional Software: - Unit Testing, Integration Testing
,	Top-down and Bottom-up
	ntegration)
	/alidation Testing: - Validation Test Criteria, Configuration Review, Alpha and Beta
	Festing System Testing: Recovery Testing Security Testing Street Testing Performance
	System Testing: - Recovery Testing, Security Testing, Stress Testing, Performance Festing, Deployment Testing
	Fhe Art of Debugging – The Debugging Process.
	Maintenance and Reengineering
	Software maintenance: - Importance and types of maintenance, Concept of Re-
	engineering, Software reengineering process model Reverse engineering: - to
	understand process, data and user interfaces
	Restructuring: Code and Data restructuring
	Forward engineering: - for client server architecture and user interfaces
	Computer Aided Software Engineering
	What is CASE? Importance of CASE tools
	/arious Tools: -
	) Information engineering
	2) Project planning tools
	3) Risk analysis tools
	l) Project management and testingtools
5	5) Tools for Quality assurance
5 6	S) Software Configuration Management
5 6 7	·
5 6 7	S) Software Configuration Management  7) Analysis and design

Course Number	Course Name	Credits	
204	Statistical Techniques	2	

The main objective of this course is to acquaint students with some basic concepts in Statistics.

They will be introduced to some elementary statistical methods of analysis of data.

Syllabus Broad Units:

## **Expected Outcome:**

- (i) To compute various measures of central tendency, dispersion, skewness and kurtosis.
- (ii) To analyze data pertaining to attributes and to interpret the results.
- (iii) Tto compute the correlation coefficient for bivariate data and interpret it.
- (iv) To fit linear, quadratic and exponential curves to the bivariate data to investigate relation between two variables.
- (v) To fit linear regression model to the bivariate data
- (vi)They are able to construct predicate model.

#### **Reference Books:**

## Fundamentals of Statistics, S.C.Gupta, Seventh Edition, Himalaya Publishing House

Course Plan

## Suggested MOOC:

Please refer these websites for MOOCS:

NPTEL / Swayam

www.edx.com

www.coursera.com

Unit	Contents
1	Introduction to Statistics:
	Meaning of Statistics as a Science, Importance of Statistics Scope of Statistics, Statistical organizations in India and their functions: CSO, ISI, NSS, IIPS (Devnar, Mumbai), Bureau of Economics and statistics, Types of data: Primary data, Secondary data, Cross-sectional data, time series data, directional data, Classification: Raw data and its classification, ungrouped frequency distribution, grouped frequency distribution, cumulative frequency distribution, and relative frequency distribution.
2	Measures of Central Tendency
	Concept of central tendency of statistical data, Statistical averages, characteristics of a good statistical average. Arithmetic Mean (A.M.): Definition, effect of change of origin and scale, combined mean of a number of groups, merits and demerits, trimmed arithmetic

mean. Mode and Median: Definition, formulae (for ungrouped and grouped data), merits and demerits, Quartiles, Deciles and Percentiles (for ungrouped and grouped data), Geometric Mean (G.M.): Definition, formula, merits and demerits. Harmonic Mean (H.M.): Definition. Formula, merits and demerits. mean Weighted Mean: weighted A.M.,

	G.M. and H.M. Measures of Dispersion: Concept of dispersion, characteristics of good
	measure of dispersion. Range, Quartile deviation
	Mean deviation: Definition, merits and demerits, Variance and standard deviation
3	Moments, Skewness and Kurtosis
	Raw moments (m"r) for ungrouped and grouped data. , Central moments (mr) for
	ungrouped and grouped data, Concept of skewness of frequency distribution, positive
	skewness, negative skewness, symmetric frequency distribution, Karl Pearson"s coefficient
	of skewness, Measures of skewness based on moments (β1,γ1) Concepts of kurtosis,
4	Measures of kurtosis based on moments (β2,γ2).
4	Theory of Attributes
	Attributes: Concept of a Likert scale, classification, notion of manifold classification, dichotomy, class-frequency, order of a class, positive class frequency, negative class
	frequency, ultimate class frequency, relationship among different class frequencies (up to
	three attributes), and dot operator to find the relation between frequencies, fundamental set
	of class frequencies. Consistency of data upto 2 attributes. Concepts of independence and
	association of two attributes. Yule's coefficient of association (Q),
5	Correlation:
	Bivariate data, Scatter diagram and interpretation., Concept of correlation between two
	variables, positive correlation, negative correlation, no correlation. variance between two
	variables , Karl Pearson's coefficient of correlation (r) , Spearman's rank correlation
	coefficient, compute Karl Pearson"s correlation coefficient between ranks
6	Regression: Meaning of regression, difference between correlation and regression,
	Concept of error in regression, error modeled as a continuous random variable. Simple
	linear regression model Estimation of a, b by the method of least squares. Interpretation of
	parameters.
7	Times Series
	Introduction, Component of a time series, Analysis of time series, Mathematical models for
	time series, Measurement of Seasonal Variations, Measurement of Cyclical Variations
	,Measurement of Irregular Variations.

Course Number	Course Name	Credits	
205	Financial Accounting	2	

- 1. To impart basic accounting knowledge
- 2. To enable the students to understand basic accounting principles, practice and its applications in modern business.

### **Prerequisite:**

Students should know the basic principles of accounts and concepts.

# **Expected Outcome:**

- 1) The knowledge of accounting and its principles at basic level.
- 2) Practical"s in Tally and Excel for Financial Accounting assignments

# References (Books, Websites etc):

- 1. Anil Chowdhry, Fundamentals of Accounting & Financial Analysis (Pearson Education)
- 2. M.E.Thukaram Rao, Accounting for Managers. (New Age International Publishers)
- 3. M.G.Patkar, Book-Keeping & Accountancy. Std XI(FYJC) Commerce
- 4. Dr. S. N. Maheshwari, Financial Accounting For Management: (Vikas Publishing House)
- 5. Robert Anthony, David Hawkins, Business Accounting. (Tata McGraw -Hill)

# Suggested MOOC:

Please refer these websites for MOOCS:

NPTEL / Swayam

www. edx.com

www.coursera.com

	Course Plan
Unit	Contents
1	Unit 1: Introduction:
	Need for Accounting, Financial Accounting-definition, Scope and objectives.
	Accounting v/s Book Keeping. Limitations of Financial Accounting, End users of
	financial statements. Accounting Concepts and Conventions, Branches of accounting.
	Accounting Standard-Scope and Functions.
2	Unit 2: Journal and Ledger:
	Journal-importance and utility, classification of accounts, journalizing of transactions.
	Ledger- meaning and utility, posting and balancing of account, Trial Balance- meaning
	and purpose, preparation of a trial balance.
3	Unit 3: Preparation final accounts:
	Preparation of Trading and Profit & Loss Account and Balance Sheet of sole
	proprietary business.
4	Unit 4: Depreciation:
	Meaning, need & importance of depreciation, methods of charging
	depreciation.(WDV & SLM)
5	Unit 5: Introduction to International Accounting Standards:
	Need for International Financial Reporting Standards (IFRS), Disclosure of
	Accounting Policies, reporting needs of emerging economies, IFRS for Small and

	Medium Enterprises(SMEs).
6	Unit 6: Computerized Accounting: Computers and Financial application, Accounting Software packages. (Orientation level)
7	<b>Unit-7: Practical Applications</b> on Tally package for accounting and its Implementation. Accounting formulas in Excel and its implementation for practical assignments

Course Number	Course Name	Credits	
206	Database Management Systems Lab	3	

- The main objective is to teach the concepts related to database its techniques and Operations.
- SQL (Structured Query Language) is introduced in this subject.
- This helps to create strong foundation for application of database design.

# **Pre-requisites:**

- Concept of Database Management Systems,
- Familiarity with data processing concepts and applications.

# **Expected Outcome:**

At the end of this course, students should be able to:

- Understand the theoretical and physical aspect of a relational database.
- Implementation of RDBMS concepts through Oracle.
- Construct Simple and complex queries on sample datasets
- Writing PL/SQL blocks

References (Books, Websites etc.):1. Ivan Bayross SQL, PL/SQL The Programming Language of Oracle 3rd Revised Edition BPB Publications.

#### **Suggested MOOC:**

Please refer these websites for MOOCS:

NPTEL / Swayam

www.edx.com

www.coursera.com

	Course Plan		
Unit	Contents		
1	Introduction to Oracle and SQL: History, Features, Versions of Oracle, Database Structure: Logical Structure and Physical Structure, Oracle Architecture: System Global Area Processes: Server Processes, Background Processes, Tools of Oracle: SQL * Plus, PL/SQL, Forms, Reports, Pre Compilers: SQL Loader, Import, Export. Introduction to SQL:		
	Keywords, Delimiters, Literals, Data Types, Components of SQL: <b>DDL Commands</b> – Defining a database in SQL, Creating table, changing table definition, removing table, Creating Tables with constraints on row level and column level, primary key, foreign key, check. Altering Constraints. <b>DML Commands</b> - Inserting, updating, deleting data,		
	<b>DQL Commands</b> : Select Statement with all options.  Renaming table, Describe Command, Distinct Clause, Sorting Data in a Table, Creating table from a table, Inserting data from other table, Table alias, and Column alias. <b>DCL commands</b> - Granting and Revoking Permissions		

2 Operators and Functions:	
Operators:	
Arithmetic, Logical, Relational, Range Searching	Pattern Matching IN & NOT IN
Predicate, all, % any, exists, not exists clauses, Set C	• • • • • • • • • • • • • • • • • • •
Intersect, Grouping data.	, , , , , , , , , , , , , , , , , , , ,
Functions:	
Aggregate Functions, Numeric Functions, String Func	ctions, Date Functions, Conversion
Functions, Miscellaneous	
Sub queries	
3 Joins:	uijoin non aquijoin Calfiain Qutar
Relating data through join concept. Simple join, equ	ir join, non equi join, Seil join, Outer
join	
4 Database Objects: Views:	
Introduction, Creating a View, Selecting data from a	view, Updateable views, Views on
multiple tables, Destroying a View.	
Sequences:	
Introduction, Creating a Sequence, Altering a Seq	luence, Referencing a Sequence,
Dropping a Sequence. Index:	
Introduction, Creating Index, Simple Index, Unique In	ndex. Reverse Key Index. Dropping
Index.	idex, reverse itey index, propping
5 Introduction To PL/SQL:	
Introduction, Advantages, PL/SQL Block, PL/SQL	Execution Environment, PL/SQL
Character set, Literals, Data types, PL/SQL Block: Att	ributes %type, %rowtype, Variables,
Constants, Displaying User Message on screen, Con	ditional Control in PL/SQL, Iterative
Control Structure: While Loop, For Loop, Goto State	ment, Commit, Rollback, Savepoint
6. Cursor Management and Triggers:	
Cursor:	
Explicit & Implicit Cursor, Declaring Cursor Variable	
Cursor Variables, Opening Cursor, Fetching Cursor in	to variables, Closing Cursor, Cursor
For Loops, Parametric Cursors.  Triggers:	
Definition, Syntax, Parts of triggers: statement, bo	dv. restricted. Types of triagers:
Enabling & disabling triggers.	,,, -,
7 Stored Procedures / Functions and Exception	Handling:
Introduction, How oracle executes procedures/ funct	
Procedures & Functions, Examples.	
Fanca Handling in DI 1001	
Error Handling in PL/SQL:	
Exception Handling & Oracle Engine, Oracles Name Exception Handlers.	d Exception Handlers, User Named

Course Number	Course Name	Credits	
207	Data Structures Lab	1	

This is companion course of Data Structures and Algorithm

# **Syllabus Broad Units:**

This Companion course of Data Structure and algorithm. Algorithms to use different data structures are covered in theory. Students will implement C Programs for these data structures.

# **Expected Outcome:**

The students will develop adequate programming skills with respect to following

- 1. Implement a real world problem using appropriate data structure.
- 2. Implement data structures like array, stack, queue, linklist and applications of these data structures.
- 3. Use files for reading, writing and manipulation.
- 4. Make use of appropriate searching and sorting techniques appropriately.

# References (Books, Websites etc):

- 1. Data Structures using C Y.Kanetkar, BPB Publications4. YashawantKanetkar, BPB Publication
- 2. Behrouz A. Forouzan and Richard F. Gilberg, 2nd Edition, Thomson, 2003, Computer Science A Structured Programming Approach Using C
- 3. Basavraj S Anami, Shanmukhappa Angadi, Sunil Kumar S Manvi, PHI Publications, 2010. A Holistic approach to learning C.
- 4. Andrew Tenanbaum, Thomson, 2005, Data Structures with C.Robert Kruse & Bruce Leung, Data Structures & Program Design in C, Pearson Education,

## **Suggested MOOC:**

Please refer these websites for MOOCS:

NPTEL / Swayam

www. edx.com

www.coursera.com

#### **DS Lab Outline**

Sr.	Programming Exercises
No	
1	Specification and implementation of simple data structures such as Integer, Rational,
	Currency,
	Date, Temperature, distance, Pay, Marks, Grade_card etc.
	Use Linux environment to execute C Programme.
	Note: Algorithm of every program should be written. Properly document the programs using comments. Author name and date, purpose of each variable and constructs like
	loop and functions should be indicated/documented.

# gcc or an equivalent compiler is assumed. Program to demonstrate the following: 2 insertion, deletion and traversal in one and multidimensional array, single link list, circular link list, double link list, Addition of Polynomial using array/link list insertion, deletion and traversal in Stacks, queues, circular queue, deques, : Programs to demonstrate: Evaluation of Arithmetic Expression, implementation of recursion like factorial calculation, Quick Sort, Tower of Hanoi Problem linked list implementations of stacks, queues, and deques; Programs to demonstrate: Creation, readingwriting in a file. Pattern Matching and Extraction of data from a file. Reading and writing from files. Programs to demonstrate: binary tree traversal depth first and breadth first traversal of trees Programs to demonstrate: linear and binary search algorithms and their efficiency; The standard sort algorithms (bubble, selection, insertion) and their efficiencies; Merge sort and quick sort algorithms and their efficiencies.

# **SEMESTER III**

Course Number	Course Name	Credits	
301	Artificial Intelligence	3 Credits	

Students After completion of the course will get the knowledge of area like machine learning, robotics, natural language processing, and multi-agent systems.

#### Students should be able to:

- Representation an Al problem or domain model, and construct domain models in that representation
- Choose the appropriate algorithm for reasoning within an Al problem domain
- Implement and debug core AI algorithms in a clean and structured manner
- Design and analyze the performance of an AI system or component
- Describe Al algorithms and representations and explain their performance, in writing and orally

# **Expected Outcome:**

At the end of the course a student should be able:

- Understand various search methods
- Use various knowledge representation methods.
- Understand various Game Playing techniques
- Use Prolog Programming language using predicate logic

#### References (Books, Websites etc):

- "Artificial Intelligence" -By Elaine Rich And Kevin Knight (2nd Edition) Tata McGraw-Hill
- Artificial Intelligence: A Modern Approach, Stuart Russel, Peter Norvig, PHI
- Introduction to Prolog Programming By Carl Townsend.
- "PROLOG Programming For Artificial Intelligence" By Ivan Bratko (Addison-Wesley)
- "Programming with PROLOG" -By Klocksin and Mellish.

#### **Suggested MOOC:**

Please refer these websites for MOOC"s:

NPTEL / Swayam

www.edx.com

www.coursera.com

Unit	Contents
1	Introduction:
	What is AI? ,The AI Problems, Background/history, What Is An AI Techniques, The
	Level Of The Model, Criteria For Success, Some General References, High-level
	overview of field, State of the art.
2	Introduction and historical perspective, Hard and Soft AI –
	disciplines and applications, Theories of Intelligence, Detecting and Measuring
	Intelligence, Knowledge based approach, the prepare- deliberate engineering trade-off,
	Procedural v/s Declarative knowledge, Criticism of symbolic AI, Knowledge
	representation, desirable properties of KR schemata, Use of predicate calculus in Al.

	Problems, State Space Search & Heuristic SearchTechniques:Defining The Problems As A State Space Search, Production Systems, Production Characteristics, Production System Characteristics, And Issues In The Design Of Search Programs, Additional Problems. Generate – And-Test, Hill Climbing, Best-First Search, ProblemReduction, ConstraintSatisfaction, Means-Ends Analysis.
3	Knowledge Representation Issues:
	Representations And Mappings, Approaches To Knowledge Representation. Using Predicate Logic: Representation Simple Facts In Logic, Representing Instance And Isa Relationships, Computable Functions And Predicates, Resolution. Representing knowledge Using Rules: Procedural Versus Declarative Knowledge, Logic Programming, Forward Versus Backward Reasoning
4	Symbolic Reasoning under Uncertainty:
	Introduction To Non-monotonic Reasoning, Logics For Non monotonic Reasoning. Statistical Reasoning: Probability And Bays" Theorem, Certainty Factors And Rule-Base Systems, Bayesian Networks, Dumpster-Shafer Theory, Fuzzy Logic. Weak Slot – and-Filler Structure. Semantic Nets, Frames. Strong Slot and Filler Structures: Conceptual Dependency, Scripts, CYC
5	Game Playing:
	Overview, And Example Domain: Overview, MiniMax, Alpha-Beta Cut-off, Refinements, Iterative deepening, The Blocks World, Components Of A Planning System, Goal Stack Planning, Nonlinear Planning Using Constraint Posting, Hierarchical Planning, Reactive Systems, Other Planning Techniques. Understanding: What is understanding?, What makes it hard?, As constraint satisfaction
6	Natural Language Processing:
	Introduction, Syntactic Processing, Semantic Analysis, Semantic Analysis, DiscourseAnd Pragmatic Processing, Spell Checking.
	Connectionist Models: Introduction: Hopfield Network, Learning In Neural Network,
	Application Of Neural Networks, Recurrent Networks, Distributed Representations,
7	Connectionist AI AndSymbolic AI.  Introduction to Prolog:
'	Introduction To Prolog: Syntax and Numeric Function, Basic List Manipulation
	Functions In Prolog, Functions, Predicates and Conditional, Input, Output and
	LocalVariables, Iteration and Recursion, Property Lists and Arrays, Miscellaneous Topics, LISP and Other Al Programming Languages
	1 - Spisos, E.G. Kind Guilot / H. Fogramming Edingdagoo

Course Number	Course Name	Credits	
302	Computer Networks	3 Credits	

The key objective is to acquire a foundational understanding of computer network and communication technologies. Networking concepts will be illustrated using TCP/IP networks.

# **Expected Outcome:**

At the end of the course a student should be able:

- Students will acquire a good knowledge of the computer network, its architecture and operation.
- Student will be able to pursue his study in advanced networking courses (This knowledge
  will help them to create base for the Network Electives to be studied in the next
  semesters).
- Students will be able to follow trends of computer networks. So, students will get exposer to advanced network technologies like MANET, WSN, and 7G, IoT.

# References (Books, Websites etc):

#### **Text Books:**

- A.S. Tanenbaum, **Computer Networks** (4<sup>th</sup>ed.), Prentice-Hall of India, Latest Edition
- W.Behrouz Forouzan and S.C. Fegan, **Data Communication and Networking,** McGraw Hill, Latest Edition

#### **Reference Books:**

- Network Essential Notes GSW MCSE Study Notes
- Internetworking Technology Handbook CISCO System
- Introduction to Networking and Data Communications Eugene Blanchard
- Computer Networks and Internets with Internet Applications Douglas E. Comer

### **Suggested MOOC:**

NPTEL: http://www.nptel.ac.in/courses/106106091/

Unit	Contents		
1	Introduction to Computer Network:		
	What is Computer Network? Network Goals and Motivations, Application of Networks, Network Topologies, Classification of Networks, Network software: Network Protocols, Protocol Hierarchies, Design issues for the Layers, Connection Oriented and Connectionless Services, Service Primitives, Relation of services to Protocols, Network Models: The OSI Reference Model, The TCP/IP Reference Model		
2	Basics of Data Transmission / Physical Layer: Analog and Digital Signals, Data Rate, Transmission Impairment, Signal Measurement: Throughput, Propagation Speed and Time, Wavelength, Frequency, Bandwidth, Spectrum Transmission Media& its Characteristics: Guided and Unguided Media, Synchronous and Asynchronous Transmission, Multiplexing: FDM, WDM, TDM, Switching: Circuit, Message and Packet Switching, Mobile Telephone Systems: 1G to 7G		

3	Network Layer: Network Layer Design Issues; Routing Algorithms: Static/ Dynamic,
	Direct/Indirect, Shortest Path Routing, Flooding, Distance Vector Routing, Link State
	Routing, Hierarchical Routing, Broadcast Routing, Multicast Routing, Congestion
	Control Algorithms: General Principal of Congestion Control, congestion prevention
	polices, Load shedding, Jitter Control,
4	IP Addressing:
	IP-Protocol, IP-Address Classes (A, B, C, D, E), Broadcast address, Multicast address,
	Network Mask, Subnetting, Internet control Protocol-ICMP, IGMP, Mobile-IP, IPv6-
	packet format, addressing scheme, security, applications and limitations of IPv6. IPv4 Vs
_	IPv6
5	Domain Network Services (DNS):
	Domain Names, Authoritative Hosts, Delegating Authority, Resource Records, SOA
6	records, DNS protocol, DHCP & Scope Resolution
O	Transport and Application Support Protocols: Transport Protocols: TCP/UDP, Remote Procedure Calls, RTP, Application Layer: Hyper
	Text Transfer Protocol (HTTP) HTTP request, Request Headers, Responses, MIME-
	Multipurpose Internet Mail Extensions, SMTP–Simple Mail Transfer Protocol, POP – Post
	Office Protocol, IMAP – Internet Message Access Protocol, FTP – File Transfer Protocol,
	Telnet – Remote Communication Protocol
7	Advance Networks:
	Concept of 7G Networks, Introduction of 802.16, 802.20, Bluetooth, Infrared, MANET,
	Sensor Networks. Technical Issues of Advanced Networks, Mobile Ad-hoc Networks:
	Introductory concepts, Destination-Sequenced Distance Vector protocol, Ad Hoc On-
	Demand Distance Vector protocol, Wireless Sensor Networks: Sensor networks overview:
	Introduction, applications, design issues, requirements. Introduction to IOT

Course Number	Course Name	Credits	
303	Object Oriented Analysis And Design	3 Credits	

The course aims at developing skills to analyze and design a software system using Object Oriented Analysis and Design (OOAD) and UML. And use these skills in Unified Process (UP) environment.

#### **Expected Outcome:** At the end of the course a student should be able:

- Understand and describe the Object Oriented concepts
- Describe Object Oriented Analysis and Design(OOAD) concepts and apply them to solve problems
- Prepare Object Oriented Analysis and Design documents for a given problem using Unified Modeling Language
- Describe the activity carried out in each and every phase of Rational Unified Process(RUP)

# References (Books, Websites etc):

- Martin Fowler (2003), UML Distilled, 3rd Edition, Pearson Education.
- Applying UML and Patterns
- Roger Pressman(2009), Software Engineering: A Practitioner's Approach, Roger Pressman, ; 7th edition, McGraw-Hill
- Brett D. McLaughlin (2006), Head First Object-Oriented Analysis and Design, 1 edition, O'Reilly

# Suggested MOOC:

Please refer these websites for MOOC"s:

NPTEL / Swayam

www.edx.com

www.coursera.com

Unit	Contents
1	Introduction To Object Orientation: Overview: Review of SDLC, waterfall, spiral, iterative and incremental models, Iterative development and Rational Unified Process(RUP), Object Orientation: Introduction to Object Orientation, Principles of Object,
	Orientation: Abstraction, Encapsulation, Modularity, hierarchy, OO Concepts, Object Oriented Analysis (OOA) and Object Oriented Design(OOD)  Concept of Modeling: Importance of Modeling, principles of Modeling, object oriented Modeling, object Modeling techniques.
2	Introduction To UML: Basics of UML: What is UML? History of UML, Goals of UML, Building Blocks of UML: Elements- structural, behavioral, grouping, annotation, relationships- links, dependency, association, aggregation, generalization, realization, Use Case modeling, conceptual modeling, behavioral modeling.

3	Use Case Model (Requirement Modeling): Understanding requirements, requirements types, goal and scope of use cases, levels of use cases, identifying use cases, identifying actors, naming use cases, elementary business processes, actors and actor types, Use Case Diagrams, examples, Use case relationships (include, extend and generalize); Concrete, Abstract, Base, and Addition Use Cases
4	Activity Diagram: Decomposing an action, partitions, signals, tokens, flow and edges, pins and transformations, expansion regions, flow final, join specification decision, fork, join, swimlanes.
5	Domain Modeling: Introduction to Domain Models, Domain modeling guidelines, conceptual class identification, strategies to identify conceptual classes, Adding Associations: Introduction to association, Finding and adding association, Common Associations List, Association Guidelines, Association Roles, Naming Associations, finding attribute and its types, UML Attribute Notation, attributes and foreign Keys, Multiplicity Class Diagram: Design Class Diagrams(DCD):When to create Class Diagrams, how to Design Class Diagrams, identify classes, class notations, stereotypes for classes, attribute and operation scope, types of classes, class relations, multiplicities, roles, class diagrams.
6	System Sequence Diagram: moving from inception to elaboration, system behavior, introduction to system sequence diagrams, Example of system sequence diagrams, Inter- System Sequence Diagram, system sequence diagrams and Use Cases, System Events and the System Boundary, Example of System Sequence Diagrams. State Chart Diagram: Modeling behavior in state chart diagram, events, states, and transitions in state chart Diagrams.
7	Illustration of Collaboration diagram, component diagram, Deployment diagram with suitable examples.

Course Number	Course Name	Credits	
304	Probability and Graph	2 Credits	
	Theory		

- Learn and become comfortable with a body of results and definitions,
- Practice creative problem solving and improve skills in this area,
- Practice and improve writingskills.
- Understand some applications of graph theory to practical problems and other branches of mathematics.
- Learn about how graph theory developed via a creative organic historical process.
- See that the simplicity of graph theory (a) makes them ubiquitous, and (b) makes it easier to be creative in these fields then in others.

# **Expected Outcome**: At the end of the course a student should be able:

- To perform Simple random experiment.
- Analysis the data from Simulation experiments using appropriate Statistical Methods.
- Aware of some important applications of probability and statistics in the analysis of information systems.

#### **Text/Reference Books:**

- Kenneth H. Rosen, "Discrete Mathematics and its Applications", Mc. Graw Hill, 2002.
- S.C.Gupta, "Fundamentals of Statistics seven Revised Editions"
- Desgin and Analysis of Algorithms, Prentice Hall of India private Limited New Delhi 2008
- Discrete Mathematics Schaum"s outlines
- Discrete Mathematics and its Applications VII Edition Kenneth Rosen
- Discrete Mathematics N Ch SN lyengar
- Narsing Deo- Graph Theory with Applications to Computer Science and Engineering; Prentice Hall, India
- Ron Clark and Derek Holton- Graph Theory, Narosa

#### Suggested MOOC:

NPTEL: http://www.nptel.ac.in/courses/106106091/

Cour	Course Plan		
Unit	Contents		
1	Theory of Probability:		
	Introduction, Permutation and Combination concept, types of probability, Mutually Exclusive and Mutually Exhaustive concept, Independent event, Conditional probability, Addition theorem of Probability, Multiplication Theorem, Bayes's Theorem.		
2	Random Variable ,Probability distribution and Mathematical Expectation:		
	Random Variable, probability distribution of a Discrete Random variable, Probability distribution		
	of a continuous random variable, Distribution function or cumulative probability function		
	moments, Mathematical Expectation, Theorem on Expectation.		

3	Theoretical Distributions:
3	Introduction, Binomial Distribution, probability functions of Binomial distribution, constant of Binomial distribution, mode of binomial distribution, Fitting of Binomial distribution. Poisson distribution, utilities or Importance, constant of Poisson distributions, mode, fitting of Poisson's distribution. Normal distribution, equation, curve, properties, importance, relation between binomial and normal distribution, relation between Poisson and Normal distribution.
4	Sampling Theory :
	Introduction, Population, Sampling, principles, Limitations, Types of Sampling, Simple random Sampling, Stratified random Sampling System sampling, Cluster sampling, Multistage sampling, Quota sampling.
5	Testing of Hypothesis:
	Introduction, Student's t distribution, properties, critical values of t, application of t – distribution,
	Fisher's transformation, critical values of F – distribution, Applications of F-distribution, chi square test.
6	Basic Concept of Graph:
	Introduction, Graphs and Multi graphs, sub graphs, Isomorphic Graphs, Homomorphism
	Graphs, Paths, Connectivity, labeled Graphs, Weighted Graphs, Complete graphs, Planer Graphs,
	Introduction, Directed Graphs, Rooted Trees, Represented of Directed Graphs, Incidence and
	Adjacency Matrices, Eulerian and Hamiltonian Graphs, Tree Traversing, Prims Algorithm
	,Hufmann Algorithm
7	Graph Applications and Algorithm:
	Bridges of Konigsberge, Travelling Salesmen Problem, Seating Arrangement problem, Crossing
	of river problem, Sheep cabbage problem, Utilities problem
	Shortest Algorithms: Warshall's Algorithm, Dijkstra's Algorithm, Travelling Salesman problem, Depth First search, Breadth First Search
	problem, Doput i not search, Diedutt i not Gearch

Course Number	Course Name	Credits	
305	Organizational Behavior	2 Credits	

**Course Objective:** To understand the dynamics of individual and group behaviour in organisational setting to achieve optimum utilization of human resources.

Expected Outcome: At the end of the course, a learner should be able to

- To understand the implications of different models of Organizational Behavior
- To learn the effect of attitudes, values, group dynamics in organization
- To utilize motivation and leadership theories for delivering best results for organization.

# References (Books, Websites etc):

- Stephen Robbins, Organizational Behaviour
- Ashwathappa, Organizational Behaviour
- Uma Sekaran, Organizational Behaviour
- Ricky W. Griffin, Gregory Moorhead, OB, Cengage Publication

Unit	Contents
1	Introduction to OB:
	Definition, importance & scope of Organization Behaviour, Multi-disciplinary approach to OB, Models of OB-Autocratic, Custodial, Supportive, Collegial, SOBC, Recent
	developments and challenges in OB
2	Individual Behaviour in Organizations:
	Attitude - Definition, Components, Sources, Job satisfaction, Perception – Definition,
	Process, Implications for Management, Perceptual Errors, Values – Definition and meaning, Types of value, Personality – Determinants, Traits theory, BIG FIVE, MBTI
3	Foundation of Group Behaviour:
	Group- Definition, Stages of Group Development, Classification of Groups, Advantages
	of Group Decision Making, Team – Difference between Group and Team, Creating
	Effective Team
4	Conflict and Stress Management:
	Conflict – Definition, Conflict Process, Types – Constructive and Destructive Conflicts,
	Levels of Conflicts and conflict Management, Stress – Definition, Causes or Sources of stress, Symptoms of stress, Management of Stress, Quality of Work-Life
5	Motivation:
	Motivation – Definition, Process, Theories – Maslow Hierarchy Theory of Needs, Herzberg's Two Factor Theory, Equity Theory, Vroom's Expectancy Theory
6	Leadership:
	Leadership- Definition, Traits of good leader, Difference between Leader & Manger,
	Types of Leadership Style, Likert"s 4-M management styles, Managerial Grid and its
	application
7	Organization Change Management:
	Need for Change, Reasons for Resistance of Change, Building Support for Change, Role
	of Change Agent, Process of Change Implementation, Learning organization –
	characteristics, Creating Learning Organization

Course Number	Course Name	Credits	
306	Object Oriented Programming	3 Credits	

- To understand the concepts of object-oriented programming paradigms and develop skills in these paradigms using Java.
- To provide an overview of characteristics of Java and make them familiarize to use JDK and Java API for concurrent programming, input/output, Java Collections

# **Syllabus Outline:**

Introduction to Object Oriented concepts - Java Basics - Arrays and Strings - Inheritance – Polymorphism – Interface – Packages - Exception Handling – Multithreaded Programming – Streams and collections

# **Expected Outcome:**

At the end of this course, student should be able to

- Design interfaces, abstract and concrete classes needed, given a problem specification
- Implement classes designed using object oriented programming language
- Learn how to test, verify, and debug object-oriented programs and create programs using
- Make them comfort to muse Java API for Input/output and Java Collections and utility classes
- Able to achieve object persistence using object serialization and write modules to take advantages of concurrent programming

# References (Books, Websites etc):

- Herbert Schildt, Java: The Complete Reference, McGraw-Hill Osborne Media; Seventh Edition, 2007
- Cay S. Horstmann and Gary Cornell, Core Java-Volume-I, Sun Core Series, Eighth Edition, 2008
- Bruce Eckel, Thinking In Java Printice Hall, Fourth Edition

#### Suggested MOOC:

Please refer these websites for MOOCs:

NPTEL/Swayam

www.edx.com

www.coursera.com

# Syllabus/Course Outline

Unit	Contents
1	Introduction to Java:
	Introduction: Need for OOP paradigm, Procedural approach vs. Object-Oriented approach. Object Oriented concepts
	Java Basics: Features of Java, History of Java, Java features, data types, variables, operators, expressions, control statements, type conversion and casting, Java compiler, JVM,
	Garbage collection, Data types, concept of class and object, java naming conventions wrapper classes, control structures in java,

2	Class and Object Concepts:
	Defining a class, creating objects from class, adding attributes and methods to the class, using constructors,
	Passing values to the functions – pass by value, pass by reference, Function overloading.
	Modifiers – public, private, protected, default, static, final
3	Arrays and Strings:
	One dimensional arrays, Multidimensional arrays, exploring String class and methods,
	String Buffer class. Packages - creating and accessing a package, importing, packages, creating user defined packages, Concept of package, Introduction to Exception Handling.
4	Inheritance and Polymorphism:
	Concept and importance of inheritance, is-a relationship, types of inheritance,
	Polymorphism – function overriding, dynamic method dispatch. Throws keyword and
	method overriding.
	Using abstract and final keywords with class declaration, Concept of interface,
	Compression of Interface and class.  Access modifiers and data accessibility in derived classes, method access modifier and
	method overriding.
5	Concurrent Programming
	Concept of threads, lifecycle of threads, creating threads, Thread class, Runnable
	interface, Thread synchronization, inter thread communication – wait(), notify(),
	notifyAll() methods
6	Java Input/Output
	Concept of streams, types of streams – byte streams, character streams, The Console: System.out, System.in, and System.err
	InputStream class, OutputStream class, File class, FileInputStreams, FileOutputStream,
	Reader class, Writer class, FileReader, FileWriter.
	Buffered streams – BufferedInputStream, BufferedOutputStream, BufferedReader,
	BufferedWriter.
	Object Streams, issue of "Serialization"
7	Java Collections and Utility Classes Collection Basics- A Collection Hierarchy, Using ArrayList and Vector, LinkedList,
	Using a Iterator, Set: HashSet, LinkedHashSet, TreeSet, Comparable and Comparator
	interfaces, Map, Hashmap, HashTable, TreeMap, LinkedHashMap
	Generics – Basics, class parameters, bounded types, erasures.

Course Number	Course Name	Credits	
307	Object Oriented Programming Lab	1 Credit	

This is companion course of Object Oriented Programming

# **Syllabus Broad Units:**

This Companion course of OO programming, Practical aspects of OOP towards problem solving is covered.

# **Expected Outcome:**

The students will develop adequate programming skills with respect to following

- Write simple programs to use basic programming language constructs
- Design interfaces, abstract and concrete classes needed, given a problem specification
- Implement classes designed using object oriented programming language
- Learn how to test, verify, and debug object-oriented programs and create programs using
- Make them comfort to muse Java API for Input/output and Java Collections and utility classes
- Able to achieve object persistence using object serialization and write modules to take advantages of concurrent programming

# References (Books, Websites etc):

- Herbert Schildt, Java: The Complete Reference, McGraw-Hill Osborne Media; Seventh Edition, 2007
- Cay S. Horstmann and Gary Cornell, Core Java-Volume-I, Sun Core Series, Eighth Edition, 2008
- Bruce Eckel, Thinking In Java Printice Hall, Fourth Edition

#### **OOP Lab Outline**

Sr. No	Programming Exercises
1	Writing, compiling and Executing Java programs using basic language constructs as bellow:  - Using Operators: arithmetic, relational, logical and bitwise - Control structures (if, if-else, switch) - Iterative statements (while, do-while, for)
2	Programming with Classes :
	Wring a class, creating objects and using it
	Using constructors to initialize object
	Programs to demonstrate parameter passing

	Making use of access modifiers
3	Working with Arrays and Strings:
	<ul> <li>Programs to work with single dimensional and multidimensional arrays</li> </ul>
	<ul> <li>Searching and sorting</li> </ul>
	<ul> <li>Programming with string and operations on it</li> </ul>
	<ul> <li>Programs to understand and study string literal pool</li> </ul>
4	Inheritance and Polymorphism:
	<ul> <li>Defining classes as generic types; using it to write new class/classes</li> </ul>
	<ul> <li>Need and example of method overriding</li> </ul>
	<ul> <li>Writing abstract class and interface</li> </ul>
	<ul> <li>Using abstract classes to write concrete classes</li> </ul>
	<ul> <li>Using interface as base type to write new interface and implementing it to write</li> </ul>
	new concrete class/classes
	<ul> <li>Anonymous and inner classes</li> </ul>
5	Concurrent Programming :
	<ul> <li>Designing and using Thread class and Runnable interface</li> </ul>
	<ul> <li>Thread synchronization</li> </ul>
	<ul> <li>Program to demonstrate Thread priorities, thread join and making use of yield</li> </ul>
	<ul> <li>Programs with classes making use of thread and inter communication between</li> </ul>
	them.
6	Java Input/Output :
	<ul> <li>Programs to make using InputStream and OutStream classes.</li> </ul>
	<ul> <li>Reading and Writing data into files</li> </ul>
	<ul> <li>Making use to console to read data.</li> </ul>
	<ul> <li>Using readers and writers to write data into Files</li> </ul>
	<ul> <li>Making use of Buffered Streams and reader and writer</li> </ul>
	<ul> <li>Programs to take advantages of serialization</li> </ul>
7	Java Collections and Utility Classes:
	<ul> <li>Programs to make use collections (ArrayList, Vector, Set and Maps)</li> </ul>
	Writing user defined data generic types
	<ul> <li>Programs to illustrate bounded types and erasures</li> </ul>

# **SEMESTER IV**

Course Number	Course Name	Credits	
401	Data Warehousing and Data Mining	3 Credits	

This course will enable to expose the students to Study various design and implementation issues and techniques in data warehousing and data mining including, Basic concepts on knowledge discovery in databases process and tasks, Concepts, model development, schema design for a data warehouse, Data extraction, transformation, loading techniques for data warehousing, Concept description: input characterization and output analysis for data mining, Core data mining algorithms, implementation and applications, Data mining tools and validation techniques.

# **Pre-requisites:**

Thorough understanding of: Relational database normalization techniques, Physical design of a database, Concepts of algorithm design and analysis, Basic understanding of: Software engineering principles and techniques, Probability and statistics – Bayesian theory, regression, hypothesis testing

**Expected Outcome:** After going through this course a student should be able to understand:

- The Fundamentals concepts of Data warehouse and Data Mining
- Differences between a data warehouses OLAP and operational databases OLTP
- Multidimensional data model design and development
- Techniques for data extraction, transformation, and loading
- Learning schemes in data mining
- Mining association rules (Apriori)
- Classification and prediction (Statistical based: Naïve Bayes, regression trees and model trees; Distance based: KNN, Decision tree based: 1R, ID3, CART; Covering algorithm: Prism)
- Cluster analysis (Hierarchical algorithms: single link, average link, and complete link; Partitional algorithms: MST, K-means; Probability based algorithm: EM)
- Use of data mining tools: C5, Cubist, Weka

# References (Books, Websites etc.):

- Bing Liu, "Web Data Mining: Exploring Hyperlinks, Contents, and Usage Data (Data-
- Centric Systems and Applications)", Springer; 2nd Edition 2009
- 2.. Alex Berson, Stephen J. Smith, Data Warehousing, Data Mining and OLAP, McGrawHill, 2004
- D. Hand, H. Mannila, and P. Smyth, Principles of Data Mining, MIT Press, 2011
- Jiawei Han, MichelineKamber, Data Mining: Concepts and Techniques, Harcourt India Pvt., 2011.

#### Suggested MOOC:

Please refer these websites for MOOC"s:

NPTEL / Swayam

www.edx.com

www.coursera.com

Unit	Contents	

4	Data Wasak assalu sa
1	Data Warehousing:
	Introduction, Definition, data transformation, ETL (Extract, Transform, Load) processes,
	OLAP operations, Differences between Operational Database Systems and Data Warehouses; Difference between OLTP & OLAP, Overview of Multi-dimensional Data Model, and the
	basic differentiation between "Fact" and "Dimension"; Multi-dimensional Cube, Concept
	·
	Hierarchies of "Dimensions" Parameters: Examples and the advantages, Star, Snowflakes,
	and Fact Constellations Schemas for Multi-dimensional Databases, Measures: Their
	Categorization and Computation, Pre-computation of Cubes, Constraint on Storage Space,
	Possible Solutions, OLAP Operations in Multi-dimensional Data Model: Roll-up, Drill-down,
	Slice & Dice, Pivot (Rotate), Indexing OLAP Data; Efficient Processing of OLAP Queries,
_	Type of OLAP Servers: ROLAP versus MOLAP versus HOLAP.
2	Data Warehouse Architecture:
	Steps for Design & Construction of A Data Warehouse, A 3-Tier Data Warehouse
	Architecture, Data warehouse implementation
	Data Pre-processing overview:
	The need for Pre-processing, Data Cleaning: Missing Values, Noisy Data, Data Cleaning as a
	Process, Data Integration & Transformation, Data Cube Aggregation; Attribute Subset
	Selection, Dimensionality Reduction: Basic Concepts only, Numerosity Reduction:
	Regression & Log-linear Models, Histograms, Clustering, Sampling, Data Discretization &
0	Concept Hierarchy Generation, For Numerical Data, For Categorical Data
3	Introduction Data Mining:
	Fundamentals of data mining, Data Mining Functionalities, Classification of Data Mining
	systems, Data Mining Task Primitives, Integration of a Data Mining System with a Database
	or a Data Warehouse System, Major issues in Data Mining. Data Preprocessing: Need for
	Preprocessing the Data, Data Cleaning, Data Integration and Transformation, Data Reduction,
4	Discretization and Concept Hierarchy Generation.
4	Mining Association Rules:
	Basic Concepts, Market Basket Analysis, Mining Multi-Level and single, Association Rules
	From Transaction Mining Multi-Dimensional Association Rules From Relational Databases
	& Data Warehouses, From Association Mining To Correlation Analysis, Constraint Based
	Association Mining, Association Rules: Apriori Algorithm, Partition, Pincer search,
5	Incremental, Border, FP-tree growth algorithms, Generalized association rule.  Classification & Prediction:
S	
	Introduction to Classification and Prediction; Basics of Supervised & Unsupervised Learning; Preparing the Data for Classification and Prediction; Comparing Classification and Prediction
	Methods, Classification by Decision Tree Induction, Attribute Selection Measures; Tree
	Pruning; $\alpha = \beta$ pruning Scalability and Decision Tree Induction, Rule-based Classification:
	Using IF-THEN Rules for Classification; Rule Extraction from a Decision Trees; Rule
	Induction Using a Sequential Covering Algorithm, Bayesian Classification: Bayes" Theorem,
	Naïve Bayesian Classification; Bayesian Belief Networks.
6	Cluster Analysis:
U	
	Introduction to Cluster Analysis; Types of Data in Cluster Analysis; A Categorization of
	major. Unsupervised Learning - K-means Clustering -Hierarchical Clustering –Partially Supervised Learning.
	Applications of Cluster Analysis-Clustering analysis in market research, pattern recognition, data
	analysis, and image processing.
	analysis, and image processing.

1		
	Requirements of Clustering in Data Mining:	
	Scalability, Ability to deal with different kinds of attributes, Discovery of clusters with	
	attribute shape, High dimensionality, Ability to deal with noisy data, Interpretability.	
	Clustering Methods:	
	Classification of clustering methods-Partitioning Method, Hierarchical Method, Density-based	
	Method, Grid-Based Method, Model-Based Method, Constraint-based Method	
7	Web Structure Mining:	
	WebLink Mining – Hyperlink based Ranking – Introduction - Social Networks Analysis - Co-	
	Citation and Bibliographic Coupling - Page Rank -Authorities and Hubs -Link-Based,	
	Similarity Search - Enhanced Techniques for Page Ranking - Community Discovery – Web	
	Crawling -A Basic Crawler Algorithm- Implementation Issues- Universal Crawlers- Focused	
	Crawlers- Topical Crawlers Evaluation- Crawler Ethics and Conflicts - New Developments	
	Web Usage Mining:	
	Web Usage Mining – sources of data- Applications -Click stream Analysis -Web Server Log	
	Files - Data Collection and Pre-Processing- Cleaning and Filtering- Data Modeling for Web	
	Usage Mining – Issues- Discovery and Analysis of Web Usage Patterns – Used tools in Web	
	, , ,	
	Usage mining.	

Course Number	Course Name	Credits	
402	Information Security	3 Credits	

To Create awareness about important issue of Information Security, understand the concept of Information Security in Business Organizations, security measures and procedures at different levels within your IT environment. Procedure to manage the security issues in systematic and scientific way.

# **Expected Out Come:**

- The expected outcome of this course is to understand security policy, Information security management at all functional levels of organization. The basic background of Security and its implementation is required to undertake this course.
- The course will provide the student with an understanding of the principles of information security for IT Industry and management of important resources of the organization. Students will come to know interrelationship between the various elements of information security and its role in protecting organizations information at all level.

# Reference Book(s):

- Information Security Management Handbook, Sixth Edition, Volume 5-2012 Amazon Books Edited by - Micki Krause Nozaki, Harold F. Tipton.
- Cyber Security Understanding Cyber Crimes, Computer Forensics and Legal Perspectives Nina Godbole and Sunit Belpure, Publication Wiley.
- Information Security: Principles and Practice 1st, Kindle Edition -2005 Amazon Books Author - Mark Stamp
- "Cryptography and information Security"
   V.K. Pachghare, PHI Learning Private Limited, Delhi India.
- Analyzing Computer Security by Charles P. Pfleeger, Shari Lawerance Pfleeger, Pearson Education India,
- Practical Information Security Management: A Complete Guide to Planning and Implementation-Dec-2016 Amazon Books.
   Tony Campbell
- Managing Risk and Information Security: Protect to Enable
   A-Press Open Access Book (Free) at http://www.freetechbooks.com/managing-risk-and-information-security-protect-to-enable-t1150.html

#### **Suggested MOOC:**

Please refer these websites for MOOC"s:

NPTEL / Swayam

www.edx.com

www.coursera.com

Unit	Contents
1	Introduction and Background:
	Information, Information Characteristics, sources of Information, Types of Information, and Generating Information in Organizations. Business Application of Information and Information System, What is Information security? Need for Information Security, Types of Organization, Functions of Business organization, Levels of Organization, How Organizations manage the information, flow of information, IT Policy for Information protecting.
2	Basics of Networking for Security Purpose –
	Network Installations, Types of Networks and their security issues, Types of Network of OS. Functions of Information security officer. Different measures to safe guard the important information in the organization. Network policy for protecting important resources of the Network. Basic concept of MIS and Organization flow of Information.
3	<b>Importance of Information Security</b> - Improvement in corporate reputation based on the height of the level of information security, threat to business continuity due to accidents related to information systems, cyber space, information assets, threats, vulnerabilities. Information Security Measures.
	<b>Threats</b> :- Ty p e s of threats: physical threats (accident, disaster, fault, destruction, theft, unauthorized intrusion, etc.), technical threats (unauthorized access, eave
	S dropping, spoofing, alteration, error, cracking, etc.), man-made threats (operational error, loss, damage, peep, unauthorized use, social engineering, etc.), cyber-attack, information leakage, intent, negligence, mistake, fraudulent behavior, sabotage, DoS attack, rumor, flaming, SPAM e-mail, file sharing software [Malware / malicious programs] computer virus, macro virus, worm, bot (botnet, remote operated virus), Trojan horse, spyware, ransom ware, key logger, root kit, backdoor, fake anti-virus software
4	Information security technology (cryptography)-CRYPTREC ciphers list, cryptography (encryption key), decryption (decryption key), decoding, symmetric cryptography (common key), public key cryptography (public key, private key)), AES (Advanced Encryption Standard), S/MIME (Secure MIME), PGP (Pretty Good Privacy), hybrid encryption, hash function (SHA-256, etc.), key management, disk encryption, file encryption, compromise. digital signature (signature key, verification key), timestamp (time authentication), message authentication, MAC (Message Authentication Code), challenge-response authentication.
5	Information security Management:
	management of information based on the information security policy, information, information assets, physical assets, software assets, human assets (people, and their
	qualifications, skills, and experience), intangible assets, service, risk management (JIS Q 31000), monitoring, information security events, information security incidents.
	Risk analysis and evaluation (Information asset review / Classification) information assets review, classification and management by importance of information assets, information assets ledger Risk analysis and evaluation (Risk type)loss of property, loss of responsibility, loss of net earnings, human cost, operational risk, supply chain risk, risk involved in usage of external service, risk involved in distribution of information by SNS, moral hazard, estimated annual loss, scoring method, cost factor.

# 6 Information security regulations:

(Company regulations including information security policy) organizational operation according to the information security policy, information security purpose, information security measures criteria, information management regulations, security control regulations, documentation control regulations, regulations on measures to be taken against computer virus infection, regulations on measures against accidents, information security education regulations, privacy policy (personal information protection policy), employment agreement, office regulations, penal provisions, outward explanation regulations, regulations for exceptions, regulations for updating rules, procedure for approving regulations.

# 7 Management of Information Asset:

Security Incidents management, reducing risk in Information loss and keeping the information safe from unauthorized users and threats.

#### **Information Technology Act:**

Cyber Crimes and Cyber Laws. -What are cyber-crimes? Types of cyber-crimes. Categories of Cyber Crime, Online business threats, Online business frauds Safety tips for online business.

Course Number	Course Name	Credits	
403	Design Patterns	3 Credits	

The objective of the course to emphasize how to use design patterns as general reusable solution to a commonly occurring problem. Understand the Design patterns that are common in software applications and how these patterns are related to Object Oriented design.

#### **Pre-requisites:**

This course assumes students should have following knowledge:

- OOAD and UML.
- Software Engineering, Java Programming

# **Learning Outcomes:**

After completing this course, students will be able to:

- Understand meaning and types of design Patterns
- Identifystructure and describe structure of Design Pattern
- Given a problem able to decide which design Pattern is used
- Understand the Design patterns that are common in software applications
- Understand how these patterns are related to Object Oriented design.

#### Text Book(s):

- Design Patterns Elements of Reusable Object-oriented Software- Erich Gama, Richjard Helm, Ralph Jonson and Jon Vlissides.
- Design Patterns- Vhristopher G. Lasater, BPB Publications, 1<sup>st</sup> Indian Edition 2007.
- Head First Design Patterns, Eric Freeman, Elisabeth Freeman, Kathy Sierra, Bert Bates,
- Ben Shneiderman, Designing the User Interface, Pearson Education, 1998

Unit	Contents
1	Introduction to Design Patterns: Reusable design Patterns: Meaning & Use of Design Patterns, Organizing the Patterns, Describing pattern, how to use the patterns while solving the problem, Applications of different design patterns in various cases. Selection of a Design Pattern
2	Creational Patterns: Intent, Motivation, Applicability, Structure, Participants, Collaborations, Consequences and Implementation of following Creational Patterns:- Factory Method, Abstract Factory, Builder, Prototype, Singleton. Tutorial: Tutorials should be conducted in LAB using JAVA for implementing Creational design pattern.
3	Structural Patterns: Intent, Motivation, Applicability, Structure, Participants, Collaborations, Consequences, Implementation of Following Structural Patterns Adapter (class), Adapter (object), Bridge, Composite, Decorator, Facade.

	Flyweight, Proxy.
	<b>Tutorial:</b> Tutorials should be conducted in LAB using JAVA for implementing Structural design patterns.
4	Behavioral Patterns: Intent, Motivation, Applicability, Structure, Participants, Collaborations, Consequences, Implementation of following Behavioral Pattern Interpreter, Template Method, Chain of Responsibility, Command, Iterator, Mediator, Memento, Observer, State, Strategy, Visitor Tutorial: Tutorials should be conducted in LAB using JAVA for implementing Behavioral Design Pattern.
5	Introduction to Human Computer Interface: Need & Importance of HCI, HCI & human diversity, Goals and Objectives of HCI.  Models of HCI: Conceptual, semantic, Syntactic and Lexical Model, GMOS Model, Object-Action Interaction model, Action-Object Interaction model.
6	Principles of Design: Recognition and Diversity, Eight golden rules of interface design, Error Prevention.  Interaction style of Design: Guidelines for Data Display and Data Entry, Direct and Menu selection, Form filling, Command Language.
7	Computer Supported co-operation: Goals of co-operation, Synchronous Interactions, asynchronous and face to face Interactions.  Application to education and social issues: Future Applications of HCI.
	Tutorials should be conducted in LAB using JAVA for implementing design patterns of Creational, Structural and Behavioral design pattern.

Course Number	Course Name	Credits	
407	Linux Lab	1 Credit	

The student would be able

- To obtain knowledge of how to manage files in Linux system.
- To understand Linux commands and write shell programming.
- To grasp the concepts of User Management in Linux.
- To control the system running Ubuntu operating system.

#### **Expected Outcome:**

The course is to provide the knowledge of the Linux Operating System. This course intends to teach various features that will help the students to use and learn the working of Ubuntu /Red Hat operating system

#### Prerequisite:

Students should have basic knowledge of working on an operating system.

- Linux for beginners: An introduction to the linux operating system and command line
- Linux: the complete reference, sixth edition paperback by Richard Petersen, McGraw Hill education
- Unix shell Programming: by yashwant Kanitkar
- UNIX Concepts and Applications by Sumitabha Das

Course Plan			
Unit			
1	Introduction to Linux Operating system, various flavors of Linux O.S., Learning to use and Install Linux, Booting Any one flavor of Linux like ubuntu, red hat etc, Starting up, Logging in, Exploring the desktop, Working with virtual desktops, Getting Everything up and running, Viewing your hardware, Getting online Using an Ethernet Card, Joining wireless network, Configuring Email and instant messaging, Adding a Printer, Configuring a local printer, Configuring a network printer, Setting up digital imaging devices, Transferring photos from digital camera, Configuring scanner, Configuring Bluetooth.		
2	General Purpose Utilities: banner (display a blown-up message), cal (The calendar), date-display the system date, who-Login detail tty-knowing your terminal uname-know your machine name passwd-change your password lock-lock your terminal echo-display message bc-the calculator. who am i,- display login name		
3	Navigating the file system:- pwd-checking your current directory,		
	cd-changing directories,		

mkdir-Making directories rmdir-moving directories Is-listing files **Handling Ordinary files:** cat-displaying and creating files, touch-creating emptyfile cp-copying a file rm-deleting files mv-renaming files more-paging output lp-printing a fiile file-know the file type wc-line, word and character counting split-splitting file in to multiple files cmp-comparing two files comm.-finding common chmod-changing file permission files searches using find command, locate command, mount and unmount command. Understanding vi modes, Using vi to edit the file, Creating a new text file using vi, Searching through files. Filters: pr-paginating files head-displaying the beginning of a file, tail- displaying the end of file cut-slitting a file vertically paste-pastingfile sort- ordering file 4 uniq-locating repeated line nl- line numbering tr-translating characters. regular expressions and grep to find text ps-process status kill-terminate process Other process related commands 5 sh command, pattern matching- the wild cards, escaping-the backslash(\), quoting, redirection, pipes, tees What is Shell, Different types of shells, Shell as command processor, shell variables, creating command substitution, various shell scripts using functions, conditionals, loops, customizing 6 environment

# **SEMESTER V**

Course Number	Course Name	Credits	
501	Data Science	3 Credits	

You will learn data science basics, statistics, R programming fundamentals of big data, hadoop and mapreduce, and Machine Learning Basics. By the end of this students should be able to handle and program on machine learning techniques using R-tool

# **Learning Outcomes:**

- Students will develop relevant programming abilities.
- Students will demonstrate proficiency with statistical analysis of data.
- Students will develop the ability to build and assess data-based **models**.
- Students will execute statistical analyses with professional statistical **software**.
- Students will demonstrate skill in data management.
- Students will apply data science concepts and methods to **solve** problems in real-world contexts and will **communicate** these solutions effectively

# References (Books, Websites etc):

Refer web sources

# Suggested MOOC:

Please refer these websites for MOOC"s:

NPTEL / Swayam

www.edx.com

www.coursera.com

Jilab	Cynabas.		
Unit	Contents		
1	Introduction To Data Science: What is data science, relation to data mining, machine learning, big data and statistics, Several data science settings, Introduction to the WEKA tool		
2	Data analysis: From data to features: Interactive group discussion, Representing problems with matrices, Representing problem with relations, Examples Computing simple statistics: Means, variances, standard deviations, weighted averaging, modes, quartiles, Examples Simple visualizations: Histograms, Boxplots, Scatterplots, Time series, Spatial data Case studies: X & Y examples, Medical data, Hands-on R-Tool		
3	Exploratory Data Mining: Introduction to Exploratory Data Mining, Association discovery What is association discovery?, What are the challenges?, In detail: Apriori		

	Clustering What is clustering?, What are the challenges?, In detail: agglomerative clustering Hands-on: clustering in WEKA
4	Evaluation And Methodology Of Data Science:
	Experimental setup
	Training, tuning, test data, Holdout method, cross-validation, bootstrap method
	Measuring performance of a model
	Accuracy, ROC curves, precision-recall curves, Loss functions for regression
	Interpretation of results Confidence interval for accuracy
	Hypothesis tests for comparing models, algorithms
5	Data Engineering:
	Attribute selection
	Filter methods, Wrapper methods
	Data discretization
	Unsupervised discretization, Supervised discretization
	Data transformations
	PCA and variants
	Exercises
6	Introduction To Machine Learning:
	Linear Regression
	Learn to implement linear regression and predict continuous data values
	Classification
	Understand and implement algorithms like K-NN*, Naive Bayes and Logistic Regression
	Clustering
	Learn how to create segments based on similarities using K-Means and Hierarchical
	clustering
7	Big Data Analytics:
	Introduction to Big Data And Hadoop:
	Understand the basic concepts of Big Data and Hadoop as processing platforms for
	Big Data
	Managing Big Data:
	Learn and Use Hadoop Ecosystem tools for data ingestion, extraction and
	management. Hadoop ecosystem tools namely Sqoop, Hive will be covered in this
	Module

Course Number	Course Name	Credits	
502	Optimization Techniques	3 Credits	

Operations Research is a method of mathematically based analysis for providing a quantitative basis for analytical decisions in management. It provides different techniques based on logic and mathematics, and hence form the backbone of computer science.

# **Expected Outcome:**

This module helps to introduce students to use quantitative methods and techniques for effective decisions—making model formulation and applications that are used in solving business decision problems.

# References (Books, Websites):

#### Books:

Operations Research Theory and Applications by J. K. Sharma

Operations Research: An Introduction (Pearson Publication,  $8^{\text{th}}$  edition) by H. A. Taha

# Web Resources:

For video lectures refer to site – http://mech19.blogspot.in/2015/08/operation-research-video-lectures.html

# Suggested MOOC:

Please refer these websites for MOOC"s:

NPTEL / Swayam

www.edx.com

www.coursera.com

Unit	Contents
1.	Introduction to OR and Linear Programming Problem:
	Operation Research - Introduction, Models, Areas of Application, Basic
	terminologies in OR.
	Introduction to LPP
	Mathematical Formulation of L.P.P.
	Solution to LPP using –
	Graphical Method (Minimization and Maximization).
	Simplex Method – Concept of slack, surplus & artificial variables. Manual solutions
	of L.P.P. (up to 3 iterations).
	Solution using Big M method
	Duality and sensitivity Analysis in LPP
	Variations of LPP –
	Alternative optimal, Unbounded solutions & Infeasible solutions to be shown
	graphically & also by simplex method.

2.	Transportation			
	Definition and mathematical formulation of the transportation model.			
	Finding initial basic feasible solution using –			
	North-West Corner Rule			
	Least cost method			
	Vogel"s approximation method			
	Checking for Optimality & obtaining of optimal solution using MODI method.			
	Variations of Transportation Problem-			
	Unbalanced problems			
	Maximization.			
	Degenerate Solutions			
3.	Assignment Model			
	Definition and mathematical formulation of Assignment Problem.			
	Finding BFS and optimal solution for Assignment Problem using Hungarian method.			
	Variations of Assignment Problem –			
	Unbalanced problems			
	Maximization			
	Travelling Salesman Problem			
4.	Network Analysis			
	Introduction to project management and significance of PERT/CPM in project			
	management. Components of network.			
	Construction rules and precautions Network of phases of project.			
	Critical Path Analysis (CPM): Calculating Earliest Time and Latest Time for events,			
	finding critical path for project, Calculating floats (Total, free and independent float),			
_	Calculating probability for completion of projects.			
5.	Simulation			
	Introduction to simulation, types of simulation, advantages and disadvantages of simulation			
	Stepsinsolving problem using simulation			
	Monte Carlo Method for Simulation for –			
	Inventory, Queuing, PERT, Investment			
	Applications of Simulation			
6.	Decision Theory and Decision Tree			
	Introduction to terminologies in Decision Making (Decision alternatives, States of			
	alternatives, payoff table) and steps in Decision Making.			
	Types of Decision Environments – Decision making under Uncertainty & Decision			
	making under Risk.			
	Criteria for Decision making under uncertainty-			
	Minimin or Maximax criteria,			
	Miximin or Minimax Regret criterion,			
	Laplace criterion,			
	Hurwicz criterion.			
	Criteria for Decision making under Risk-			
	Expected Monetary Value criterion,			
	Expected Opportunity Loss (E.O.L.)			
	Expected Value of Perfect Information (E.V.P.I.)			

	Decision Tree introduction and building decision tree for Simple problems.
7.	Queuing Theory Introduction, structure of queuing System, Performance measures of a Queuing System, Probability Distributions in Queuing Systems of – Arrivals, Interarrival Times, Departures, Service times, Single Server Queuing Models, Multi Server Queuing Models

Course Number	Course Name	Credits	
503	Software Project Management	3 Credits	

# **Course Objective:**

To provide basic project management skills with a strong emphasis on issues and problems associated with delivering successful high quality IT projects.

### **Expected Outcome:**

- Evaluate project to develop scope of work, provide accurate cost estimation and to plan the various activities.
- Identify resources required for a project and to produce a work plan and resources schedule

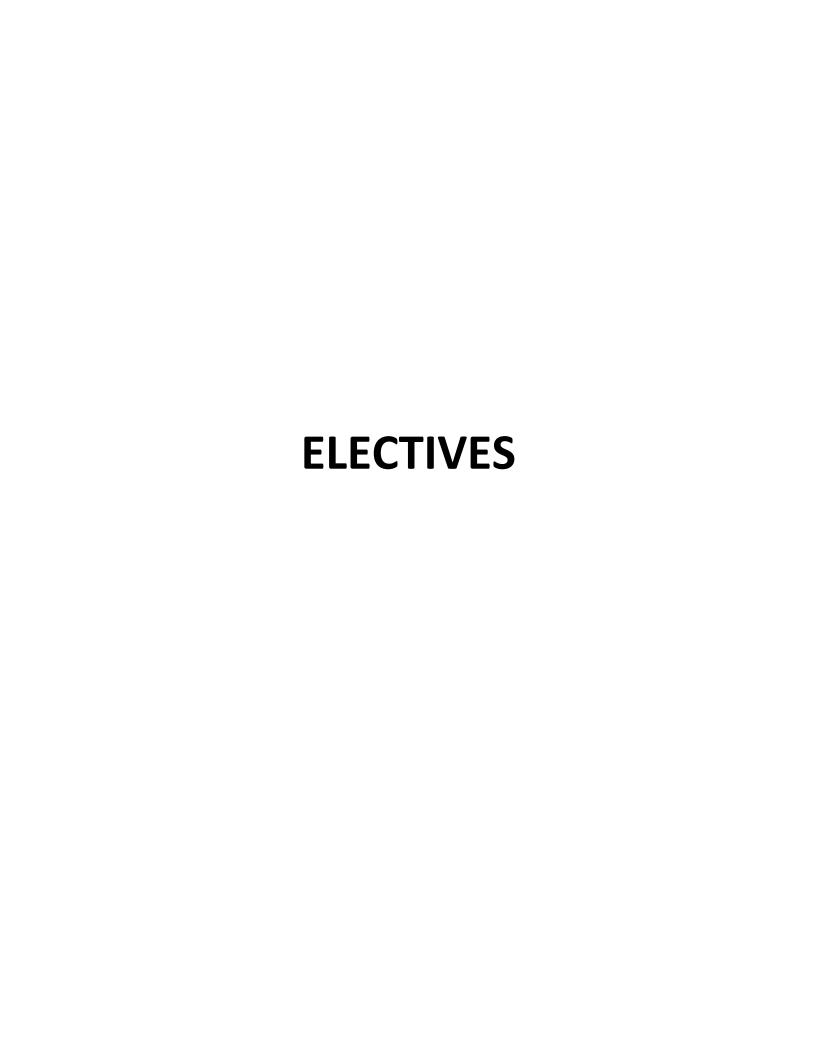
# References (Books, Websites etc):

- Software Project Management Bob and Huges
- Software Project Management in Practice, Pankaj Jalote, Pearson Education, 2002
- Software Engineering by Pressman
- Basic of Software Management ,NIIT, Prentice-Hall India ,2004
- S0FTWARE REQUIREMENTS MS project 2007 onward, CoStar 7 Onwards

# Syllabus:

Unit	Contents
1	Introduction to project management - Project, project management, software project management, characteristics of project, how software projects are diff. Than other projects, Problems with software projects, All parties (stakeholders) involved in project. Role of Project Manager. Phases of project management
	life Cycle.
2	Project Management Body of Knowledge – Project management institute, PMBOK. Role of PMBOK, Knowledge area's identified by PMBOK, Various certifications provided by PMBOK with their importance, Association for project management, project planning, importance.
3	Project planning — Various plans to be prepared in SPM, Stepwise project planning, Importance of Project scheduling, project and activities, sequencing and scheduling activities, Importance of resource allocation, nature of resources, Identifying resource requirement, Scheduling resources, Work breakdown structure, Gantt chart, Network Planning models, formulating network model, Critical path analysis, PERT, Hands on experience with Microsoft Project.
4	Cost and effort estimation — Where estimation done?, problem with over and under estimation, Cost to be considered during estimation, factors affecting cost estimation, cost estimation methods-non algorithmic, COCOMO model, Function point analysis model, Hands on experience with Costar or other estimation software"s.
5	Project risk management - The importance, top risk in projects, Classic mistakes, Elements of risk management – Risk

	identification, risk analysis, Elements of risk management – Risk prioritization, risk control.
6	Managing Contract — Types of contract, Contract management and Acceptance Managing people and organizing teams - Organizational behavior, understanding behavior, Selecting Right person for right job, Motivation, Becoming a team and decision Making, Leadership styles, Organizational structures.
7	Software quality –
	Place of software quality in planning, Defining software quality and importance of it, Software quality measures, ISO standards, CMM standards, Quality Assurance document.



# **Elective Group: (01) Cloud Computing**

Course Number	Course Name	Credit	
404-01-A	Virtualization	2 Credits	

**Course Objective:** Students will learn an an overview of the field of Cloud Computing Students will gain hands-on experience solving relevant problems through projects that will utilize existing public cloud tools. It is our objective that students will develop the skills needed to use cloud computing technique

### Course Outcome: student will be able to:

- Study core concept of cloud computing.
- Study virtualization and outline its role in enabling the cloud computing system model.
- Analyze various cloud computing models.

#### References:

- "Virtulization" A Manager"s Guide, By Dan Kusnetzky, O"reilley Publications,
- "Virtulization for Dummies", 1st Edition, Kindle Edition, by Bernard Golden.

# Suggested MOOC:

Please refer these websites for MOOC"s:

NPTEL / Swayam

www.edx.com

www.coursera.com

WWW.	coursera.com
Unit	Contents
1	Overview Of Virtualization: Introduction to Virtualization, Virtualization Approaches, Virtualization for Server Consolidation
	and Containment, Hardware Support for Virtualization, Para-Virtualization, vmWare"s Virtualization Solutions
2	Understanding Virtualization: The Roots of Virtualization, Making Better Use of Your Systems with Virtualization, Approaches to Virtualization, Understanding the Virtualization Ecosystem, Reasons to Invest in Virtualization Hardware.
3	Hypervisor: What is Hypervisor, Type 1 Hypervisor, Type 2 Hypervisor, Types of Hardware Virtualization: Full Virtualization, Emulation Virtualization Para virtualization., Installing Hyper-V In Windows Server 2012,
4	Types Of Virtualization: Server Virtualization, Client & Desktop Virtualization Services and Applications Virtualization, Network Virtualization, Storage Virtualization
5	Tools For Virtualization: Virtualization with Xen, Virtualization with Bochs and QEMU, Virtualization with Lguest, Virtualization with KVM
6	Virtualization For Businesses: Need for Virtualization in a Business, Implementation of Virtualization in a Business, Cost-Benefit Analysis of Virtualization,
7	Openstack And Its Role In Virtualization :

Understanding Openstack, nine Core key components of openstack. CASE STUDIES OF VIRTULIZATION: Xen Hypervisor, OpenVZ Hypervisor, MS Virtual Server 2005 R2, Oracle VM

#### **Elective Group : (01) Cloud Computing**

Course Number	Course Name	Credit	
405-01-B	Cloud Computing Concepts	2 Credits	

### **Course Objective:**

Students will learn an an overview of the field of Cloud Computing Students will gain hands-on experience solving relevant problems through projects that will utilize existing public cloud tools. It is our objective that students will develop the skills needed to use cloud computing technique.

#### **Course Outcome:**

student will be able to:

- Study core concept of cloud computing.
- Study cloud application with various service providers services
- Analyze various cloud computing models.

#### References:

- Cloud Computing Bible, Barrie Sosinsky, Wiley-India, 2010
- Cloud Computing: Principles and Paradigms, Editors: Rajkumar Buyya, James Broberg, Andrzej M. Goscinski, Wile, 2011

# Suggested MOOC:

Please refer these websites for MOOC"s:

NPTEL / Swayam

www.edx.com

www.cou	rsera.com
Unit	Contents
1	Cloud Computing Fundamentals:
	Definition of Cloud Computing, private, public and hybrid cloud. Cloud types; laaS, PaaS,
	SaaS. Benefits and challenges of cloud computing, public Vs private clouds
2	Virtualization And Cloud Computing:
	Role of virtualization in enabling the cloud; Business Agility: Benefits and challenges to Cloud
	architecture. Application availability, performance, security and disaster recovery; next
	generation Cloud Applications, Visualizing Virtualization, Managing Virtualization, Taking
	Virtualization into the Cloud
3	Service Oriented Architecture And The Cloud :
	Defining Service Oriented Architecture, Understanding the Coupling, Implementation of
	Service Oriented Architecture (SOA), Understanding Services in the Cloud, Serving the
	Business with SOA and Cloud Computing
4	Cloud Applications :
	Technologies and the processes required when deploying web services; Deploying a web
	service from inside and outside a cloud architecture, advantages and disadvantages
5	Management Of Cloud Services:
	Reliability, availability and security of services deployed from the cloud. Performance and
	scalability of services, tools and technologies used to manage cloud services deployment; Cloud
	Economics: Cloud Computing infrastructures available for implementing cloud based services.
	Economics of choosing a Cloud platform for an organization, based on application

	requirements, economic constraints and business needs (e.g Amazon, Microsoft and Google, Salesforce.com, Ubuntu and Redhat)
6	Application Development:
	Service creation environments to develop cloud based applications. Development environments
	for service development; Amazon, Azure, Google App.
7	Cloud It Model:
	Analysis of Case Studies when deciding to adopt cloud computing architecture. How to decide
	if the cloud is right for your requirements. Cloud based service, applications and development
	platform deployment so as to improve the total cost of ownership (TCO)

# **Elective Group :( 01) Cloud Computing**

Course	Course Name	Credit	
Number			
504-01-C	Cloud solutions	2 Credits	
Course Ob			
	II learn how to use Amazon	web service portal and	its services
		olution using AWS. Imple	ment the cloud solutions Using AWS.
Reference			
• "AWS	S System Administration: Be	est Practices for Sysadr	nins in the Amazon Cloud" by Mike
	, <u>Federico Lucifredi</u> .,	·	-
			I manage your enterprise apps on the
Amaz <b>Suggested</b>	zon Web Services platform"	Kindle Edition, by Atul N	<u>/listry</u> .
	r these websites for MOOC'	"c·	
NPTEL / Sw		<b>.</b>	
www.edx.co			
www.courser			
1	Getting Started with Ama		
	Introduction to AWS, AWS history, AWS Infrastructure, AWS ecosystem, Setting up AWS		
	accounts Evaluating Service Level Agreements (SLA) Various AWS Services AWS  Management Console The AWSCLI		
2	Identity Access Manager		
	Introduction to IAM, IAM us	ers and their access, IAM	1 roles and their permission Active
			st Practices. Assignment: Configuring
IAM users, groups and policies, AWS CLI/SDK access to manage services using Croand Roles lab. Programming, management console and storage on AWS Basic Under APIs - AWS programming interfaces, Web services, AWS URL naming, Matching in and services, Elastic block store - Simple storage service, Glacier - Content			
		<u> </u>	
	platforms	1 3	,
3	Elastic Load Balancing &		
			and its benefits Life cycle of auto
scaling Components and policies of auto scaling Assignment - Configure Load Balancer, Auto scaling as per utilization in different situations			
4	Auto scaling as per utilizati	on in dinerent situations	
т		chine Images(AMI) AMI d	creation Security groups Key pairs
		<b>O</b> ( ,	otstrap Scripts Overview of Amazon
			Iputty keygen use, Assigning EIP,
	•	<b>.</b> .	apshot to AMI, EC2 Bootstrapping,
-	Cloudformation & CloudW		
5	Amazon Simple Storage	Service(S3):	

Introduction to S3 Creating an S3 bucket S3 Version Control S3 Lifecycle Management & Glacier S3 Uploading & Downloading S3 durability & redundancy Cloud front overview

	Create a CDN Security & Encryption Storage Gateway Import & Export using Snowball Cross region replication Static website using S3 Assignment - Creating S3 bucket, S3 ACL, S3 permissions, hosting static website on S3, Cross region replication assignment, S3 lifecycle assignment
6	Database Services: Database overview Amazon Relational Database Service (RDS) AMI databases Amazon Redshift DynamoDB Amazon ElastiCache AWS Database Migration Service (DMS) Amazon Aurora Assignment - Creating RDS instance, DB backups, RDS Read Replica
7	AWS identity services, security and compliance Users, groups, and roles — Understanding credentials, Security policies, IAM abilities and limitations, AWS physical security - AWS compliance initiatives, Understanding public/private keys, Other AWS security capabilities.

Course Number	Course Name	Credit	
505-01-D	Cloud Computing	2 Credits	

Course Objective: Students will learn different cloud solutions available.

Course Outcome: student will be able

- Design their cloud solution for organization.
- Implement the cloud solutions. And
- Analyze various cloud computing models.

### **Reference Books:**

- "AWS System Administration: Best Practices for Sysadmins in the Amazon Cloud" by Mike Ryan, Federico Lucifredi.,
- "Expert AWS Development: Efficiently develop, deploy, and manage your enterprise apps on the Amazon Web Services platform" Kindle Edition, by Atul Mistry.
- "VMware vSphere 6.5" Cookbook, 3rd Edition Kindle Edition

### Suggested MOOC:

Please refer these websites for MOOC"s:

NPTEL / Swayam

www.edx.com

Unit	Contents
1	Coriolis Technologies: About Coriolis Technologies, storage, virtualization, security, The Colama suite of products, benefits of colama suite, Virtualization of Computer Laboratories, Colama Powered Virtual Computer Laboratory
2	wmWare: what is VmWare, Virtulization with Vmware, VmWare Products, Data Center and Cloud Infrastructure, Networking and Security, SDDC Platform, Storage and Availability, The vmWare Approach to the Cloud, vmWare vSphere 4, Server Consolidation and Containment
3	Microsoft : Exploring Platform as a Service, Putting Platform as a Service Pedestal
4	Microsoft: Integrated Lifecycle Platform, Anchored Lifecycle Platform as a Service Enabling Technologies as a Platform
5	Google: Google App Engine, Details of Google app engine.
6	Amazon : Infrastructure as a Service, Tracing laaS to ISP, Amazon EC2
7	Other Solutions: Infrastructure as a Service, Other IaaS Companies, IaaS-Enabling Technology, Issues related to Trust in Cloud, Infrastructure as a Service in a Business Organization

### Elective Group: (02) Data Analytics

Course Number	Course Name	Credit	
404-02-A	Algorithms For Advanced Analytics	2 Credits	

### Prerequisite:

Knowledge in basic analytical algorithms

### **Course Objective:**

- 1. Learn concepts and techniques and how to find useful knowledge.
- 2. Understanding of the topics that can create an ideal analytic environment that is better suited to the challenges of today's analytics demands.
- 3. Harness the power of high performance computing architectures and data mining, text analytics, and machine learning algorithms.

# **Expected Outcome:**

At the end of the course a student should be able:

This course gives a comprehensive coverage of algorithms specially meant for analyzing data at an in-depth level. Decision trees, Support Vector machines and Neural networks are considered to be highly effective in analyzing complex data.

## References (Books, Websites etc):

- 1. Jiawei Han and Micheline Kamber, "Data Mining: Concepts and Techniques", Morgan Kaufmann Publishers, 3rd ed, 2010.
- 2.Lior Rokach and Oded Maimon, "Data Mining and Knowledge Discovery Handbook", Springer, 2nd edition, 2010.
- 3. Ronen Feldman and James Sanger, "The Text Mining Handbook: Advanced Approaches in Analyzing Unstructured Data", Cambridge University Press, 2006.
- 4. Vojislav Kecman, "Learning and Soft Computing", MIT Press, 2010.
- 5. Jared Dean, "Big Data, Data Mining, and Machine Learning: Value Creation for Business Leaders and Practitioners", Wiley India Private Limited, 2014.

### **Suggested MOOC:**

Please refer these websites for MOOC"s:

NPTEL / Swavam

www.edx.com

• ,a. a. a. c.	Syl	la	bι	IS:
----------------	-----	----	----	-----

Unit	Contents
1	Predictive Analytics:
	Predictive modeling and Analyisis - Regression Analyisis, Multicollinearity, Correlation
	analysis, Rank correlation coefficient, Multiple correlation, Least square, Curve fitting
	and goodness of fit.
2	Classification Algorithms:
	Issues regarding classification and prediction, Bayesian Classification, Classification by
	back propagation, Classification based on concepts from association rule mining, Other
	Classification Methods, Classification accuracy.

3	Decision Trees: Introduction to Decision trees - Classification by decision tree induction – Various types of pruning methods – Comparison of pruning methods – Issues in decision trees – Decision Tree Inducers – Decision Tree extensions.
4	Text Analytics: Introduction, Core text mining operations, Preprocessing techniques, Categorization, Clustering, Information extraction, Probabilistic models for information extraction, Text mining applications.
5	Support Vector Machines: Learning and Soft Computing: Rationale, Motivations, Needs, Basics: Examples of Applications in Diverse Fields, Basic Tools of Soft Computing: Neural Networks, Fuzzy Logic Systems, and Support Vector Machines,
6	Computing: Basic Mathematics of Soft Computing, Learning and Statistical Approaches to Regression and Classification - Support Vector Machines - Risk Minimization Principles and the Concept of Uniform Convergence, The VC Dimension, Structural Risk Minimization, Support Vector Machine Algorithms.
7	Neural Networks: Single-Layer Networks: The Perception, The Adaptive Linear Neuron (Adaline) and the Least Mean Square Algorithm - Multilayer Perceptions: The Error Back propagation Algorithm - The Generalized Delta Rule, Heuristics or Practical Aspects of the Error Back propagation Algorithm.

### Elective Group: (02) Data Analytics

Course Number	Course Name	Credit	
405-02-B	Machine Learning Techniques	2 Credits	
Due no estricito de la companya de l			

**Prerequisite**:Knowledge in basic analytical algorithms.

# **Course Objective:**

- To introduce students to the basic concepts and techniques of Machine Learning.
- To have a thorough understanding of the Supervised and Unsupervised learning techniques.
- To study the various probability based learning techniques.
- To understand graphical models of machine learning algorithms.

# **Expected Outcome:** Upon completion of this course, the students will be able to:

- Distinguish between, supervised, unsupervised and semi-supervised learning
- Apply the appropriate machine learning strategy for any given problem
- Suggest supervised, unsupervised or semi-supervised learning algorithms for any given
- Problem Design systems that uses the appropriate graph models of machine learning
- Modify existing machine learning algorithms to improve classification efficiency

## References (Books, Websites etc):

- Ethem Alpaydin, —Introduction to Machine Learning 3e (Adaptive Computation and Machine Learning Series) II, Third Edition, MIT Press.
- Jason Bell, —Machine learning Hands on for Developers and Technical Professionals II, First Edition, Wiley.
- Peter Flach, —Machine Learning: The Art and Science of Algorithms that Make Sense of Datall, First Edition, Cambridge University Press.
- Stephen Marsland, —Machine Learning An Algorithmic Perspectivell, Second Edition, Chapman and Hall/CRC Machine Learning and Pattern Recognition Series,.
- Tom M Mitchell, —Machine Learningll, First Edition, McGraw Hill Education.

# Suggested MOOC:

Please refer these websites for MOOC"s:

NPTEL / Swayam

www.edx.com

www.coursera.com

#### Syllabus:

Unit	Contents
1	Introduction:
	Learning – Types of Machine Learning – Supervised Learning – The Brain and the
	Neuron – Design a Learning System – Perspectives and Issues in Machine Learning –
	Concept Learning Task - Concept Learning as Search - Finding a Maximally Specific
	Hypothesis – Version Spaces and the Candidate Elimination Algorithm – Linear
	Discriminants – Perceptron – Linear Separability – Linear Regression.
2	Linear Models :
	Multi-layer Perception – Going Forwards – Going Backwards: Back Propagation Error –
	Multilayer Perception in Practice – Examples of using the MLP – Overview – Deriving
	Back Propagation – Radial Basis Functions and Spines – Concepts – RBF Network –
	Curse of Dimensionality – Interpolations and Basis Functions – Support Vector
	Machines.

3	Tree And Probabilistic Models:
	Learning with Trees – Decision Trees – Constructing Decision Trees – Classification
	and Regression Trees – Ensemble Learning – Boosting – Bagging – Different ways to
	Combine Classifiers – Probability and Learning – Data into Probabilities.
4	Basic Statistics:
	Gaussian Mixture Models – Nearest Neighbor Methods – Unsupervised Learning – K
	means Algorithms – Vector Quantization – Self Organizing Feature Map
5	Dimensionality Reduction And Evolutionary Models :
	Dimensionality Reduction – Linear Discriminant Analysis – Principal Component
	Analysis – Factor Analysis – Independent Component Analysis – Locally Linear
	Embedding – Isomap – Least Squares
6	Optimization:
	Evolutionary Learning – Genetic algorithms – Genetic Offspring: - Genetic Operators –
	Using Genetic Algorithms – Reinforcement Learning – Overview – Getting Lost
	Example – Markov Decision Process.
7	Graphical Models :
	Markov Chain Monte Carlo Methods, Sampling – Proposal Distribution – Markov
	Chain Monte Carlo – Graphical Models – Bayesian Networks – Markov Random Fields
	Hidden Markov Models – Tracking Methods

	Elective G	roup:(02) Data Analytic	cs
Course Number	Course Name	Credit	
504-02-C	Weka	2 Credits	
Prerequisite:	c analytical algorithm	ne	
<ul> <li>Course Objective</li> <li>To introduce</li> <li>To give idea</li> <li>The purpose predictions be</li> </ul>	the basic concepts a about supervised an of machine learning ased on those often, coms. Machine learnin	and various techniques d unsupervised learnir is to discover patterns mplex patterns to answe	
<ul> <li>After Completion of this course students will be able to understand the difference between supervised, unsupervised and semi supervised learning.</li> <li>To apply appropriate machine learning algorithms using weka tool to given problem.</li> <li>To as per data result requirement to modify existing algorithms for better result.</li> </ul>			
<ul> <li>References (Books, Websites etc):         <ul> <li>Data Mining Concepts and Techniques By Jiawei Han &amp; Micheline Kamber</li> </ul> </li> <li>Data Mining: Practical Machine Learning Tools and Techniques (The Morgan Kaufmann Series in Data Management Systems) 3rd Edition, Kindle Edition</li> <li>An Introduction to Machine Learning Hardcover by Miroslav Kubat (Author)</li> <li>An Introduction to weka: Machine Learning in Java by Giorgio Sironi</li> </ul>			
Suggested MOOC			J

Unit	Contents
1	Machine Learning and Weka basics:
	Overview about machine learning concepts, Data Cleaning by weka, Major issues of
	machine learning, core algorithm type, Overview about weka basics, File type,
	Experimenter and explorer. Bayesian network, neural network, Trees, Rule concepts
2	Creating Dataset for Weka:
	Creating ARFF, CSV file format, Data Types, Class enumeration, filtering algorithms
	based on feature type in weka, Interpreting and refining results
3	Linear Model:
	Classification concepts, how classification works in data sample, Classifying data in
	weka using classification rules. Concept of Regression, Choose algorithm for regression.
	Multilayer perception –forward and backward propagation. Support vector machine
	classification and regression for predictive analysis
4	Decision Tree and model:
	Decision tree concepts, Attribute selection measures, visual mining for decision tree, rule

	based classification, Ensemble methods- Bagging and boosting, Random forest method, cross validation concept.
5	Dimensionality Reduction And Evolutionary Models:  Dimensionality Reduction – Linear Discriminant Analysis – Principal Component Analysis – Factor Analysis – Independent Component Analysis ,parametric and nonparametric method
6	Cluster Analysis using different methods:  Concept of cluster analysis, methods of clustering with constraints, dimensional reduction methods, biclustering, probabilistic model based clustering.
7	Knowledge Data Flow: Create knowledge data flow on data sample, Analysis data flow, Interpret results with weka, Generate the rules on the basis of result.

# Elective Group: (02) Data Analytics

Course Number	Course Name	Credit	
505-02-D	Statistical Computing	2 Credits	

## **Course Objective:**

The main objective of this course is to acquaint students with some basic concepts in Statistics. They will be introduced to some elementary statistical methods of analysis of data.

### **Expected Outcome:**

- To compute various measures of central tendency, dispersion, skewness and kurtosis.
- To analyze data pertaining to attributes and to interpret the results.
- To compute the correlation coefficient for bivariate data and interpret it.
- To fit linear, quadratic and exponential curves to the bivariate data to investigate relation between two variables.
- To fit linear regression model to the bivariate data
- They are able to construct predicate model.

## References (Books, Websites etc):

Fundamentals of Statistics, S.C.Gupta, Seventh Edition, Himalaya Publishing House

#### **Suggested MOOC:**

Please refer these websites for MOOC"s:

NPTEL / Swayam

www.edx.com

www.coursera.com

Sylia	ous.		
Unit	Contents		
1	Random Number:		
	Concept of random number generator, congruential method of generating		
	uniformvariate, Generation of Binomial, Poisson, Geometric, Negative Binomial&		
	Multinomial variate. Proofs of related results. Generation of continuous random variables		
	covering Exponential, Normal, Gamma, Chi-square, Bivariate exponential, Bivariate		
	Normal distributions, and mixture of distributions.		
2	R – Language:		
	Introduction to R, elementary programming, application to data analysis, Descriptive		
	statistics, Fitting of Distributions, Cross Tables, Correlations and Regression, Hypothesis		
	Testing, ANOVA.		
3	Simulation Technique:		
	Concept of Simulation, advantage, Disadvantage, Phases of Simulation, Application of		
	Simulation Models, Types of Simulation Models, Random Numbers, Monte-		
	Carlo(Computer) Simulation Procedure for Monto-Carlo Simulation.		
4	Queuing and Forecasting:		
	Concept of Queuing, Queuing models, Forecasting techniques, forecasting methods:		
	Subjective For casting, Structural and Economic Model, Determination Models, Moving		
	Average, Regression Average, Least Square Method of curve fitting.		
5	Statistical Decision Theory:		
	Concept, state of Nature or Events, Payoff table, Opportunity Loss, Decision Making		
	Environment, Decision Making Under Certainty, Decision Making Under Uncertainty,		

Maximax, Minimin, Minimax, Laplace Criterion, Hurwicz, EMV, EOL, EVIP, Bayes

	Decision rule
6	Statistical Applications: Regression analysis, Paired test, T-test, F-test, Chi test, Decisions Tree, Probability distributions
7	Programming in C++: Concept of OOP, Data types, Variables, Statements, Expressions, Control structures, Looping, Functions, Pointers. Programming for problems based on all Unit.

# **Elective Group: (03) Linux**

Course Number	Course Name	Credit	
404-03-A	Linux Desktop Environment and Shell Programming	2 Credits	

# **Course Objective:**

The purpose of this course is to have understanding of Linux operating system and environment

# **Expected Outcome:**

At the end of the course a student should be able:

To use Linux operating system for configuring the environment.

### Textbook:

- Red Hat Linux Bible: Fedora and Enterprise Edition by Christopher Negus
- UNIX Concepts and Applications by Sumitabha Das

# Suggested MOOC:

Please refer these websites for MOOC"s:

NPTEL / Swayam

www.edx.com

Unit	Contents
1	Using Shell Interface:
	7 Introduction to Linux
	8 Internal and external commands
	9 General purpose utilities
	10 Navigating the file system 11 Handling ordinary files
	Using GUI Environments:
	Using Got Environments.
	12 GNOME desktop environment
	13 KDE desktop environment
2	Using open source office suite
	14 Word processor application
	15 Spreadsheet application
	16 Presentation application
	17 Desktop database application
	Using the Internet
	18 World wide web
	19 FTP
	20 Telnet
3	Using Multimedia
	21 Graphics
	22 Audio
	23 Video

4	Introduction to shell
	24 Introduction to "bash" shell 25 Redirection 26 Pipes 27 Tees 28 Command substitution 29 Introduction to other shells: Korn shell, C Shell etc. Shell environment
	30 Shell variables 31 Handling the command line arguments 32 Login scripts 33 Terminal characteristics 34 Aliases
5	Text editors  35 "vi" editor  36 "emacs" editor
6	Shell commands  37 General purpose utilities 38 File management 39 Process management 40 Communication management Regular expressions  41 Pattern matching 42 Wild cards 43 Regular expressions 44 Utilities: grep, egrep, fgrep etc. Filters  45 Introduction to filters 46 Utilities: pr, head, tail, cut, paste, sort, uniq, nl, tr etc.
7	Shell scripting  47 Introduction to shell scripting 48 Programming constructs 49 Mathematical operators 50 Logical operators 51 String manipulation 52 Interactive scripts 53 Handling command line arguments

# **Elective Group : (03) Linux Environment**

Course Number	Course Name	Credit	
405-03-B	Linux System Administration	2 Credits	

# **Course Objective:**

The purpose of this course is to have understanding of Linux operating system and system administration

# **Expected Outcome:**

At the end of the course a student should be able:

1.To use Linux administration for user management and security.

# Reference books :

UNIX Concepts and Applications - by Sumitabha Das

# Suggested MOOC:

Please refer these websites for MOOC"s:

NPTEL / Swayam

www.edx.com

www.coursera.com		
Unit No	Contents	
1	Linux installation:	
	54 Introduction to Linux distributions	
	55 Normal installation	
2	Linux installation:	
	56 Dual boot installation	
	57 Virtual installation	
	58 Troubleshooting an installation	
3.	Understanding system administration:	
	59 Introduction to the routine activities in system administration	
	60 Shell commands for system administration	
	61 Administrative tools	
	62 Managing file systems and disk space	
4.	Setting up and supporting users:	
	63 Managing user accounts	
	64 Providing support to the users	
5.	Automating system tasks:	
	65 Aut System initialization	
	66 System startup and shutdown	
	67 Scheduling system tasks omating system tasks:	
6.	Backing up and restoring files:	
	68 Backup and restore strategy	
	69 Backup and restore tools	
7.	Computer security issues:	
	70 Password protection	
	71 Firewalls	

## **Elective Group : (03) Linux Environment**

Course Number	Course Name	Credit	
504-03-C	Linux Network Administration	2 Credits	

#### **Course Objective:**

The purpose of this course is to have understanding of Linux operating system and Network administration.

# **Expected Outcome:**

At the end of the course a student should be able

1. To use Linux administration for creation of server and management.

### Reference books:

- 1. Linux Administration : A Beginner"s Guide, Shah, TMH
- 2.LINUX: The Complete Reference, Petersen, TMH
- 3.LINUX Network Administrator"s Guide, Kirch, SPD/O"REILLY

# Suggested MOOC:

Please refer these websites for MOOC"s:

NPTEL / Swayam

www.edx.com

WWW.oodioota.com			
Unit No Contents			
1	Setup And Manage a Local Area Network:  Basic Networking, Introduction to networking, OSI Model, IP addressing (IPV4, IPV6) & LAN establishment with Linux, Configuring internet in Linux through broadband, dial-up, data card & through mobile (gprs).		
2	Setup And Manage Proxy Server:  Basics of proxy services, Configuring proxy services, Creating ACL"s for controlling access to internet, SQUID: Proxy server setup, Blocking Websites, content filtering, Bandwidth Management		
3.	Setup And Manage FILE Server:  NFS: network file sharing & resource sharing across Linux environment. YUM server: Setting up local YUM, FTP YUM, HTTP YUM, EPEL, REMI & RPMForge like YUM configuration, DHCP:Dynamic Host Configuration Protocol setting up, Allocating IP, Subnet mask, default gateway and hostname, communication with DNS and other protocols.		
4.	Setup And Manage FTP Server:  Basics of File Transfer Protocol., Configuring vsftpd for anonymous ftp service.  FTP:Setting up file transfer protocol, user management for FTP, hands on with ftp clients, FTP security (file, user, host, network based). Remote Services:SSH, Telnet & VNC (remote access services) with security(file, user, host, network based). Network Installation: NFS, HTTP, FTP, Kickstart, TFTP SAMBA: Linux to window data sharing along with security (file, user, host, network based) & managing SAMA graphically. Ticket Server: (OS-Ticket & ORTS) installing, configuring and managing.		
5.	Setup And Manage Web Server:  Basics of Web Services, Introduction to Apache, Configuring Apache for main site, Configuring Apache for multiple sites using IP-based, port based and name-based, Web Server: Apache		

	installation, configuring dedicated server, shared server, user based authentication, load balancing and apache tuning. NIS, LDAP: (user's liberty to sit into remote machine) MAIL Server: knowing MUA,MTA& MDA, setting up and configuring POSTFIX,PO3s v/sIMAPs, Squirrel mail, accessing via Outlook, Thunderbird and evolution. Multi/virtual domain management, email security. Postfix Administration.
6.	Setup And Manage boot Server: What is booting and boot process of Linux?, Init Process or Run levels
7.	Setup And Manage DNS Server: Basics of Internet, Basics of DNS and BIND 9, Configuring DNS primary server, DNS:master DNS, slave DNS with forward & reverse zone, one DNS resolving multiple domain, dynamic DNS etc

## **Elective Group: (03) Linux Environment**

Course Number	Course Name	Credit	
505-03-D	Linux Internals and Network	2 Credits	

# **Course Objective:**

- To get acquainted with Linux kernel and system calls
- To get knowledge about Process and managing process life.
- Build deeper view IPC and its applications.
- To make able to use Signals and threads and using thread library.
- Make them understanding network communications and using API to write socket programs.
- Make them understand about scheduling and memory management.

### **Expected Outcome:**

At the end of the course a student should be able:

1.To use programming for kernel management and networking.

# Suggested MOOC:

Please refer these websites for MOOC"s:

NPTEL / Swayam

www.edx.com

www.course	sia.com
Unit No	Contents
1	Introduction
	Architecture of Linux, User and Kernel Space, Introduction to System Calls, System Calls in Detail, trace – Tracing system calls.
2	Process management
	Introduction to Process and process attributes, process vs. Program, Process States, Creating Process, Process termination, process commands Special case of processes.
3.	Inter Process Communication
	Introduction to IPC, Pipe, FIFO, Shared Memory, Advantages and Disadvantages of various IPC
	mechanisms, Application of IPC
4.	Working with Signals and Threads
	Introduction to Signals, Default disposition of Signals, Handling the Signals, Signal Related
	Functions
	Introduction to Threads, Creating Thread, Data handling with Thread, Types of Threads –
	Thread Attributes, Thread Cancellation, Threads vs. Process
5.	Thread and Process Synchronization
	Threads and resources management, Race condition in multi-threaded applications, writing
	thread safe code, Mutex, POSIX Semaphores, Usage of Binary semaphores and Mutex
	Race condition in multi-process applications, Limitations of shared memory, Semaphore
	Implementation.
6.	Linux Networking
	OSI and TCP/IP models, Addressing in TCP/IP, IPv4 and IPv6 differences, TCP three-way
	handshake, Network packet analysis in Linux, Networking commands in Linux, Using socket
	API to implement client server communication, Working with TCP and UDP sockets,

	Synchronous I/O
7.	Process and Memory Management Need of Process scheduler, scheduling algorithms,
	Memory Management Unit (MMU) introduction, Concept of Virtual memory, using Paging & Page fault, other MMU concepts: Relocation, Protection, Sharing, Logical and physical organization.

Course Number	Course Name	Credit	
404-04-A	Python	2 Credits	

### **Course Objective:**

Main objective of this paper is to learn functioning of various commands of Python language. Also study the practical applications in the field of Software development.

### **Expected Outcome:**

At the end of this course, student should be able to understand

- Basic familiarity with Python
- Development tools used for the Python programming
- Implementation of OO concepts.

# References (Books, Websites etc):

A Python Book: Beginning Python, Advanced Python, and Python Exercises: Dave Kuhlman

# Suggested MOOC:

Swayam

	Course Plan
	Odu Se i lan
Unit	Contents
1	Introduction to Python:
	Etc, Lexical matters: Lines, Comments, Names and tokens, Blocks and indentation, Doc strings, Program structure, Operators, Code evaluation
2	Built-in Data types :
	Numeric types, Tuples and lists, Strings, 1 The new string. format method, Unicode strings, Dictionaries, Files, Other built-in Types, The None value/type, Boolean values, Sets and frozen sets
3	Statements:
	Assignment statement, import statement, print statement, if: elif: else: statement, for: statement., while: statement., continue and break statements, try: except: statement., raise statement, with: statement, del, case statement
4	Functions, Modules, Packages, and DebuggingFunctions :
	The def statement Returning values, Parameters, Arguments, Local variables, Other things to know about functions, Global variables and the global statement, Doc strings for functions, Decorators for functions, lambda Iterators and generators, Modules,
	Doc strings for modules, Packages

5	Classes:
	A simple class, Defining methods, The constructor, Member variables, Calling methods, Adding inheritance, Class variables, Class methods and static methods, Properties, Interfaces, New style Classes, Doc strings for classes, Private members
6	Extending and embedding Python:
	Introduction and concepts, Extension modules, SWIG, Pyrex, SWIG vs. Pyrex, Cython, Extension types, Extension classes
7	GUI Applications:
	Introduction PyGtk, EasyGUI, Guidance on Packages and Modules, End Matter,

Course Number	Course Name	Credit	
405-04-B	Perl Scripting	2 Credits	

### **Course Objective:**

To introduce the basic concepts of Perl Programming and write, modify, and run simple Perl scripts and study working with files and using perl as an object oriented language

#### **Expected Outcome:**

At the end of this course, student should be able to understand

- The syntax and semantics of the Perl language
- how to develop and implement various types of programs in the Perl language
- various forms of data representation and structures supported by the Perl language
- the appropriate applications of the Perl language

# References (Books, Websites etc):

- Mastering Perl : Brian, O'Reilly
- www.tutorialspoint.com/perl/index.htm

### **Suggested MOOC:**

Swayam

Course Plan	
Unit	Contents
1	Perl – Introduction :
	What is Perl? Perl features, Perl — Syntax Overview, Perl — Data Types, Numeric Literals String Literals, Perl — Variables, Creating Variables, Perl—Scalars, Scalar Operations
	Perl — Arrays Perl — Hashes
2	Control Flow and Looping Statement:
	if statement, if else statement, if elsif else statement, unless statement, switch statement, The ? : Operator
	Perl - Loops: while loop, until loop
	for loop, For each loop do while loop nested loops, next statement, last statement, continue statement, redo statement, go to statement, Infinite Loop
3	Perl – Operators :
	What is an Operator? Perl Arithmetic Operators, Perl Equality Operators, Perl Assignment Operators, Perl Bitwise Operators, Perl Logical Operators, Quote-like

	Operators
	Perl—Date and Time, GMT Time Format, Date & Time, Epoch time, POSIX Function strftime()
4	Perl – Subroutines :
	Define and Call a Subroutine, Passing Arguments to a Subroutine, Passing Lists to Subroutines, Passing Hashes to Subroutines, Returning Value from a Subroutine, Private Variables in a Subroutine, Temporary Values via local(), State Variables via state() Subroutine, Call Context
	<b>Perl</b> — <b>References</b> : Create References Dereferencing Circular References, References to Functions
	Perl—Formats Define a Format Using the Format, Define a Report Header Number of Lines on a Page, Define a Report Footer
5	Perl — File I/O: Opening and Closing Files, Open Function, Sysopen Function, Close Function, The Operator getc Function, read Function, print Function, Copying Files Renaming a file, Deleting an Existing File Positioning inside a File Perl — Directories: Display all the Files, Create new Directory, Remove a directory, Change a Directory
6	Perl – Regular Expressions :
	Pattern Matching, Match Operator Match Operator Modifiers Matching Only Once Regular Expression Variables. The Substitution Operator Substitution Operator Modifiers. The Translation Operator Translation Operator Modifiers More Complex Regular Expressions Matching Boundaries Selecting Alternatives Grouping Matching. The \G Assertion Regular-expression Examples
7	Introduction to Object Oriented Programming in Perl: Object Basics, Defining a Class Creating and Using Objects, Defining Methods, Inheritance Method Overriding, Default Auto loading, Destructors and Garbage Collection, Object Oriented Perl Example

Course Number	Course Name	Credit	
504-04-C	PHP	2 Credits	

## **Course Objective:**

To make students able to design and develop the web based applications and systems.

### **Expected Outcome:**

After completion of this course students will able to develop static and dynamic web applications through Word press, PHP and Joomala.

# References (Books, Websites etc):

- PHP and MySQL Web Development by Welling Thomson Fourth Edition, Pearson publication
- Teach Yourself PHP, MySQL and Apache by Julie C. Meloni Pearson publication

# Suggested MOOC:

#### **SWAYAM**

Unit	Contents	
	Introduction To PHP:	
1	Installing and configuring PHP, <b>Building blocks of PHP:</b> PHP tags, variables, data types, operators, expressions, constants, <b>Control Structures:</b> conditional statements, loops, switch statement	
	Working With Functions And Arrays:	
2	<b>Working with functions:</b> What is a function? Function declaration and definition, Calling function, user-defined functions, variable scope,	
2	Working with arrays: Creating, sorting and reordering arrays, PHP classes.	
	Working with strings, dates and time: Formatting, investigating and manipulating strings with PHP, using date and time functions in PHP,	
	Working with forms: Creating a simple input form	
3	Working With Files:	
	Saving data, storing and retrieving Bob"s order, processing files, opening file, writing to a file, closing a file, reading from a file, uses other useful file functions.	
4	Working With Cookies And Sessions:	

	Working with cookies: Introducing cookies, setting and deleting cookies with PHP
	<b>Working with session:</b> starting a session, working with session variables, passing session IDs in the query string, destroying sessions and unsetting variables, using sessions
	MYSQL:
5	Creating web database: Using MySQL monitor, logging into MySQL, creating databases and users, setting users and privileges, column data types
	<b>Working with MySQL database:</b> Inserting data into database, retrieving data from the database, retrieving data with specific criteria, retrieving data from multiple tables, retrieving data in particular order, grouping and aggregate data, using sub queries, updating records, deleting records from databases, dropping table and database
	Accessing My-SQL Database From Web With PHP :
6	Web database architecture
	<b>Querying database from the web:</b> checking and filtering input data, setting up connection, Choosing database to use, querying database, retrieving the query result, disconnecting from the database.
	WORDPRESS AND JOOMLA:
7	<b>WORDPRESS -</b> Word press Theme, Integration Adding Pages and posts Manage Widgets, Plug - In Project in Word press
	JOOMLA – Joomla Installation, Template Integration, Adding content (articles management) Adding content (articles management) Project in Joomla

Course Number	Course Name	Credit	
505-04-D	Ruby	2 Credits	

### **Course Objective:**

Main objective of this paper is to learn, object-oriented programming with Ruby, Rails fundamentals and how to create basic online applications. How to work with HTML controls, use models in Rails applications, and work with sessions. Details on working with databases and creating, editing and deleting database records, Methods for handling cookies and filters and for caching pages.

#### **Expected Outcome:**

At the end of this course, student should be able to understand

- Programming experience in an object-oriented language.
- Basic familiarity with HTML important for Rails project.

## References (Books, Websites etc.):

- Programming Ruby: The Pragmatic Programmers' Guide, Second Edition
- Agile Web Development with Rails, Third Edition
- www.webtechlearning.com

## Suggested MOOC:

#### **SWAYAM**

Unit	Contents
1.	Introduction to Ruby :
	Creating a first web application, getting started with Ruby, Checking the ruby documentation, working with numbers in ruby, working with strings in ruby.
2.	Variables and Constants in Ruby :
	Storing data in variables, creating constants, interpolating variables in Double-Quoted strings, reading text on the command line, creating symbols in ruby, working with operators, Handling operator precedence, working with Arrays, using Two Array Indices, working with Hashes, working with ranges.
3.	Conditional Loops, Methods and Blocks:
	If Statement, Using the case statement, using loops, creating and calling a method, making use of Scope, working with Blocks
4.	Classes:
	Encapsulation, creating a class, creating an object, basing one class to another,
5.	Objects:

	Understanding Ruby's object Access, overriding method, creating class variables, creating class methods, creating Modules, creating Mixins
6.	Rails:
	Putting Ruby to Rails, introducing Model View Controller Architecture, giving the view something to do, mixing ruby code and HTML inside the view, passing data from an action to a view, escaping sensitive text, adding a second action.
7.	Building Simple Rails Applications :
	Accessing data the user provides, using rails shortcuts for HTML controls, working with models, tying controls to models, initializing data in controls, storing data in sessions

# **Elective Group: (05) Mobile Computing Technologies**

Course Number	Course Name	Credit	
404-05-A	HTML 5	2 Credits	
Objectives:  To Acquire knowledge and Skills for creation of Web Site considering both client and corver side.			

To Acquire knowledge and Skills for creation of Web Site considering both client-and server-side Programming. To create Web application using tools and techniques used in industry.

**Expected Outcome**: Design a basic web site using HTML5 and CSS3 to demonstrate responsive web design. Implement dynamic web pages with validation using JavaScript objects by applying different event handling mechanism.

#### **Suggested MOOC:**

Please refer these websites for MOOC's:

NPTEL / Swayam

www.edx.com

Sv	ıll	a	h	u	s	•

Introduction to HTML	<ul> <li>History and Evolution of HTML Types</li> </ul>		
	■ Introduction to HTML5		
	<ul><li>Differences between types of HTML(HTML,XHTML,HTML5)</li></ul>		
Features of HTML5	■ Detection of HTML5 Support		
	<ul> <li>Modernizr: An HTML5 Detection Library</li> </ul>		
	<ul><li>Canvas</li></ul>		
	<ul><li>Canvas Text</li></ul>		
	■ Video		
	<ul><li>Video Formats</li></ul>		
	<ul> <li>Local Storage</li> </ul>		
	<ul><li>Web Workers</li></ul>		
	<ul> <li>Offline Web Applications</li> </ul>		
	<ul><li>Geolocation</li></ul>		
	■ Input Types		
	<ul> <li>Placeholder Text</li> </ul>		
	■ Form Autofocus		
	■ Microdata		
Elements of HTML5	■ The Doctype		
	■ The Root Element		
	The <head> Element</head>		
	<ul> <li>New Semantic Elements in HTML5</li> </ul>		
	<ul><li>Headers</li></ul>		
	<ul><li>Articles</li></ul>		
	<ul><li>Dates and Times</li></ul>		
	<ul> <li>Navigation</li> </ul>		
	■ Footers		

HTML Media	<ul> <li>Adding Media to Web Page</li> </ul>
	<ul><li>Video Tag and its attributes</li></ul>
	<ul> <li>Audio Tag and its attributes</li> </ul>
HTML Graphics	<ul> <li>Introduction to Canvas</li> </ul>
	<ul><li>Simple Shapes</li></ul>
	<ul><li>Canvas Coordinates</li></ul>
	<ul><li>Paths</li></ul>
	■ Text
	■ Gradients
	■ Images
Geolocation	<ul> <li>Geolocation API</li> </ul>
	<ul><li>Handling Errors</li></ul>
	<ul><li>geo.js Library</li></ul>
Local Storage for Web	Evolution of Local Storage
Applications	<ul> <li>Introduction to HTML5 Storage</li> </ul>
Offline Web Application	<ul> <li>Introduction to Offline Web application</li> </ul>
	<ul> <li>The Cache Manifest</li> </ul>
Web Forms	<ul> <li>Introduction to Web Forms and its elements</li> </ul>
	<ul> <li>Placeholder Text</li> </ul>
	<ul> <li>Autofocus Field</li> </ul>
	<ul><li>e-Mail Addresses</li></ul>
	<ul> <li>Web Addresses</li> </ul>
	<ul> <li>Numbers as Spinboxes</li> </ul>
	<ul><li>Numbers as Sliders</li></ul>
	<ul> <li>Date Pickers</li> </ul>
	<ul><li>Search Boxes</li></ul>
	<ul><li>Color Pickers</li></ul>
CSS3	■ Introduction
C333	<ul> <li>Basic designs (Color, Background, Padding, Margin, Height/Width)</li> </ul>
	CSS Box-Model
	CSS Positions
	CSS Selectors
	Advanced CSS
	Media queries
	Transitions
	Animations
	• Flex-box
	Gradients
Missellaneous	
Miscellaneous	Introduction to CSS Preprocessors ,SASS & LESS, CSS framework,
	Bootstrap, Cross browser compatible CSS

# **Elective Group: (05) Mobile Computing Technologies**

Course Number	Course Name	Credit	
405-05-B	JavaScript Programming	2 Credits	

# **Objectives:**

To Acquire knowledge and Skills for creation of Web Site considering both client-and server-side Programming. To create Web application using tools and techniques used in industry.

# **Expected Outcome:**

Compose programs for the web and other contexts using the JavaScript programming language Suggested MOOC:

Please refer these websites for MOOC's:

NPTEL / Swayam

www.edx.com

www.coursera.com

Introduction to Javascript	<ul> <li>JavaScript Overview</li> </ul>
	<ul> <li>JavaScript Programming Basics</li> </ul>
Variables and Operators	<ul> <li>Variables and Data Types</li> </ul>
	<ul> <li>Operators</li> </ul>
	<ul><li>Array</li></ul>
Control Statements	<ul> <li>Controlling the Flow: JavaScript Control Statements</li> </ul>
Functions	<ul><li>Functions</li></ul>
The Window Object	The Window Object
	<ul> <li>Dialog Boxes</li> </ul>
	<ul><li>Window functions</li></ul>
The Document Object	<ul> <li>The Document Object</li> </ul>
	<ul> <li>Writing to Documents</li> </ul>
	<ul> <li>Document related functions</li> </ul>
Forms and Forms-based Data	The Form Object
	<ul> <li>Working With Form Elements and Their Properties</li> </ul>
	<ul><li>Event related with form</li></ul>
Form Validation	Form Validation: A Process
	<ul> <li>Testing Data</li> </ul>
	<ul> <li>Preparing Data for Validation and Reporting Results</li> </ul>
	<ul> <li>Validating Non-text Form Objects</li> </ul>

Frames	HTML Frames Review		
	Scripting for Frames		
The String and RegExp Objects	The String Object		
	<ul> <li>Properties and methods of String Object</li> </ul>		
	<ul> <li>Using String Object Methods to Correct Data Entry Errors</li> </ul>		
	■ The RegExp Object		
Dates and Math	The Date Object		
	<ul> <li>Properties and methods of Date Object</li> </ul>		
	The Math Object		
	<ul> <li>Properties and methods of Math Object</li> </ul>		
Animation	Frequently used Animation function		
	Manual and Automated animation.		
AJAX	Introduction to AJAX		
	Interacting with the Web Server using XMLHttpRequest Object		
	Need of Web server		
	Need of JSON		
	RESTful API with JSON		
JS Frameworks & Libraries	jQuery		
	• Intro		
	Effects and animations		
	DOM/HTML Updates		
	jQuery and Ajax		

# **Elective Group: (05) Mobile Computing Technologies**

Course Number	Course Name	Credit	
504-05-C	Android	2 Credits	

# **Objectives:**

Android Application Development cours e is des igned to quickly get you up to s peed with writing apps for Android devices. The student will learn the basics of Android platform and get to unders tand the application lifecycle

# **Expected Outcome:**

- Gain a thorough understanding of Android architecture
- Build and publish own Androidapps
- Achieve expertise in app development for Android wearable devices

# **Suggested MOOC:**

Please refer these websites for MOOC's:

NPTEL / Swayam

www.edx.com

www.coursera.com

Introduction to Android	Evolution of Android		
	/tavaritages of /tharota		
	SDK Tools for Android		
Overview of Android Platform	Android Development IDE Understand the Working of Android		
	The Android Application Framework		
	Screen Layout Design		
	<ul> <li>User Interface Design</li> </ul>		
	<ul> <li>Introduction to Graphics and Animation Design</li> </ul>		
	<ul><li>Interactivity</li></ul>		
	<ul> <li>Introduction to Content Providers</li> </ul>		
	<ul> <li>Intent and Intent Filters</li> </ul>		
Setting up the Android	<ul> <li>Installing Android Development Environment</li> </ul>		
Development Environment Updating the Android SDK			
·	<ul> <li>Setting up AVDs and Smartphone Connections</li> </ul>		
Introduction to the Android	<ul> <li>Understanding Java SE and Dalvik Machine</li> </ul>		
Software Development	Development The Directory Structure of an Android Project		
Platform	<ul> <li>Android XML</li> </ul>		
	<ul> <li>Android Application Resources</li> </ul>		
	<ul> <li>Launching an Android Application</li> </ul>		

	Creating first Hello Application	
Overview of Android	Overview of Object Oriented Programming	
Framework	Overview of XML	
	■ The Anatomy of an Android Application	
	Components of an Android Application	
	Android Intent Objects	
	Android Manifest XML	
Screen Layout Design	Android View Hierarchies	
	Activity Lifecycle	
	<ul> <li>Defining Screen Layouts (Screen size, pixel density)</li> </ul>	
User Interface Design	<ul><li>Using Common UI Elements</li></ul>	
	<ul><li>Using Menus in Android</li></ul>	
	<ul> <li>Adding Dialogs(Date picker, Time picker, Custom Dialog, Alert Dialog)</li> </ul>	
Introduction to Graphics	<ul><li>Introduction to Drawables</li></ul>	
Resources	<ul> <li>Using Bitmap Images</li> </ul>	
	<ul><li>Using Transitions</li></ul>	
	<ul> <li>Creating 9-Patch Custom Scalable Images</li> </ul>	
	Playing Video in Android Apps	
Handling User Interface Events	<ul><li>An Overview of UI Events</li></ul>	
	<ul> <li>Handling onClick Events for all Views</li> </ul>	
	<ul> <li>Android Touch-screen Events: onTouch</li> </ul>	
	<ul><li>Touch-screen's Right-Click Equivalent: onLongClick</li></ul>	
<ul><li>Keyboard Event Listeners: onKeyUp, onKeyDown</li></ul>		
■ Context Menus: onCreateContextMenu		
	<ul> <li>Controlling the Focus</li> </ul>	
Understanding Content	<ul> <li>An Overview of Android Content Providers</li> </ul>	
Providers	<ul> <li>Defining a Content Provider</li> </ul>	
	<ul> <li>Working with a Database</li> </ul>	
Intents and Intent Filters	<ul><li>Understanding the Intents</li></ul>	
	<ul> <li>Android Intent Messaging via Intent Objects</li> </ul>	
	■ Intent Resolution	
	Using Intents with Activities	
	Android Services	
	<ul> <li>Using Intents with Broadcast Receivers</li> </ul>	
Bars and Views	<ul> <li>Action Bar, Toolbar, Navigation Drawer, TextView, EditView, Button,</li> </ul>	
	WebView, ImageView ,ListView etc	

# **Elective Group: (05) Mobile Computing Technologies**

Course Number	Course Name		Credit	
505-05-D	Hybrid Application Development		2 Credits	
Objectives:				
Expected Outcom	ne :			
Suggested MOOC	<del>:</del>			
Please refer these	e websites for I	MOOC's:		
NPTEL / Swayam				
www.edx.com				
www.coursera.co	m			
Syllabus:				
Introduction to Mobile App Development  (Warm-up)  Introduction Types of mobile apps  Web Apps  Native Apps  Hybrid Apps  Concept Single Page Apps Progressive Web Apps Accelerated Mobile Pages PWA vs AMP  Intro to Native Apps  Concept Pros and Cons Intro to Hybrid Apps  Concept Pros and Cons Native vs Hybrid apps Web Or Native Or Hybrid?				
Getting Started React Native (Getting in action		<ul> <li>Introduction to Read</li> <li>Installing dependen</li> <li>Installing Node, P</li> <li>The ReactNative</li> </ul>	cies ython2,JDK	

	<ul> <li>Android development environment</li> <li>Creating a new application</li> <li>Preparing the Android device</li> <li>Running your React Native application</li> </ul>	
	- Ramming your Redetivative application	
More Details	<ul> <li>Native modules</li> </ul>	
(Diving deep)	<ul> <li>Components</li> <li>ActivityIndicator, Button, Image, ListView, Modal, ProgressBarAndroid, RefreshControl, ScrollView, Slider, StatusBar, Switch, Text, TextInput, ToolbarAndroid, WebView</li> <li>API's</li> <li>Alert, AppState, CameraRoll, Clipboard, DatePickerAndroid, Keyboard, PermissionsAndroid, Settings, Share, StyleSheet, TimePickerAndroid, ToastAndroid, Vibration</li> </ul>	

Course Number	Course Name	Credit	
404-06-A	C# Programming	2 Credits	

# **Course Objective:**

The objectives of the course is to introduce Object Oriented Programming using C#, make student to use C# for implementing object- oriented concepts. Make student to create, compile and run object-oriented C# programs using Visual Studio.

#### **Expected Outcome:**

At the end of this course, student should be able to

- Design classes using inheritance and polymorphism.
- Design interfaces, abstract and concrete classes.
- Design Console Based Applications.
- Design applications using event driven programming.
- Write basic LINQ programs.

# References (Books, Websites etc):

- C#: The Complete Reference, McGraw-Hill Osborne Media- Herbert Schildt.
- C # Programming- Wrox publication.
- Programming in C# -A Primer. E. Balaguruswamy.

Suggested MOOC: 1) Coursera (www.coursera.org)

- 2) mymooc (www.my-mooc.com)
- 3) Class Central (www.class-central.com)
- 4) edX (www.edx.org)
- 5) Mooc List (www.mooc-list.com

Unit No.	Contents			
1.	Introduction to C#			
	The Dot Net Framework, CLR, CLS, CTS, MSIL, Managed Code, Programming Features of C#,			
	Compile and Execution of C# Program, Keywords in C#, Namespaces, Data Types, Declaration and Initialization of Variables, Operators, Type Conversions,			
	If, Ifelse, switch, The "?: "Operator, The while Loop, The dowhile Loop, The for Loop, "var" Variable.			
2.	Methods and Arrays: Define Method, Declaring and Calling a Method, Passing Method Parameters (Pass By Value, Pass by Reference), Method Overloading,			
	Define Array, One Dimensional Array (Declaration, Creation and Initialization), Two Dimensional Array, Multidimensional Array, ArrayList Class, Jagged Array,			
	Manipulating Strings, String Methods, Regular Expressions, foreach Loop.			
3.	Class and Objects: Basic Principles of OOP, Define a Class, Member Access Modifiers,			
	Constructors, Types of Constructors (Default Constructor, Overloaded Constructor, Static			

	Constructor, Private Constructor and Copy Constructor), Destructors,
	"this" Reference, Constant Members, Properties, Auto Implemented Properties, Object Initializer, Collection Initializer, Anonymous Types, Extension Methods,
	Partial Class, Partial Methods, Indexers.
4.	Inheritance and Polymorphism
	Define Inheritance, Types of Inheritance, Method Overriding, Abstract Class, Abstract Methods, Sealed Class and Methods,
	Define Polymorphism, Static Polymorphism: Function Overloading Operator Overloading, Overloadable and Nonoverloadable Operators, Dynamic Polymorphism,
	Defining Interface, Extending interface, Interface and Inheritance, Explicit Interface.
5.	Errors and Exception Handling
	Types of Errors, Exceptions, Syntax for Exceptions Handling Code, Multiple catch Statements, finally Statement, Nested try Blocks, Throwing Our Own Exception.
6.	Delegates, Events and LINQ
	Define Delegate, Singlecast Delegate, Multicast Delegate, Events, Declaring Events,
	Introduction to LINQ, LINQ Query Operators, LINQ-SQL, LINQ-Objects, LINQ-Dataset.
7.	Professional Techniques for C# Runtime Type Identification, Reflection, Attributes, Generics, Generic Structure, Unsafe code, Iterators Examples.

Course Number	Course Name	Credit	
405-06B	ASP.Net with C#	2 Credits	

# **Course Objective:**

The objective of the course is to introduce web programming using C#, make student to use C# for implementing different controls of ASP.Net. To introduce designing and interacting tools such CSS and JavaScript.

# **Expected Outcome:**

At the end of this course, student should be able to

- Design websites using C#platform
- Work with various controls of ASP.Net
- Work with different states, cookies, themes etc.
- Work with data access controls using different databases.

# References (Books, Websites etc):

- ASP.Net: The Complete Reference, Matthew MacDonald
- Professional ASP.Net (4/4.5) in C #- Wrox publication.

Suggested MOOC: 1) Coursera (www.coursera.org)

- 2) mymooc (www.my-mooc.com)
- 3) Class Central (www.class-central.com)
- 4) edX (www.edx.org)
- 5) Mooc List (www.mooc-list.com

Unit	Contents			
1.	Introduction of ASP.Net:			
	Introduction to ASP.Net, ASP.Net Architecture, ASP.Net Page Life Cycle, Page Life Cycle			
	Events, ASP.Net Directives.			
2.	Using ASP.Net Rich, Validation, and Navigation Controls:			
	FileUpload Control, Calendar Control, AdRotator Control, MultiView Control, and Wizard			
	Control Examples. RegularFieldValidator, RegularExpressionValidator, RangeValidator,			
	CompareValidator, CustomValidator, ValidationSummary, Menu, SiteMapPath, TreeView			
	Control.			
3.	Master Pages, CSS, and JavaSricpt:			
	Working With Master Pages, Nested Master Pages, CSS Overview, Adding Style Sheets into,			
	Web Pages, Editing Styles, Applying Styles to Master Pages, Applying Styles to Web Page,			
	JavaScript Overview, Adding JavaScript files into ASP.Net, Editing JavaScript Files, Applying			
	JavaScripts to Master Pages, Applying JavaScripts to Web Page.			
4.	State Management:			
	View State, Hidden Field, Session State, Application State, QueryString, HttpContext, Cookies,			
	Caching, Types of Caching			

5.	Personalization and Security:		
	Configuration Overview, Concept of Theme, Applying Themes, Types of Themes- Page Theme		
	and Global Theme, Skins, Security in ASP.Net, Authentication and Authorization Membership		
	and Roles.		
6.	Data Access in ASP.Net:		
	Data Source Controls, DataList, DataPager, GridView, DetailsView, FormView, Object Data		
	Sources, ListView, DataPager, Repeater		
7.	Publishing and Testing Website:		
	IIS, Configuration of IIS, Setting Application Pool, Publish Website, Testing Website.		

Course Number	Course Name	Credit	
504-06-C	C# Windows	2 Credits	
	Programming		

# **Course Objective:**

The objective of the course is to introduce windows programming using C#, make student to use C# for implementing basic and advanced controls of windows applications. To introduce ADO.Net, XML, and Report Wizards with windows applications.

# **Expected Outcome:**

At the end of this course, student should be able to

- Design Windows forms applications
- Work with advanced controls of windows forms application
- Work with ADO.Net classes and XML
- Generate reports

# References (Books, Websites etc):

- C#: The Complete Reference, McGraw-Hill Osborne Media- Herbert Schildt.
- C # Programming- Wroxpublication.
- Programming in C# -A Primer. E. Balaguruswamy.

# Suggested MOOC:

- 1) Coursera (<u>www.coursera.org</u>)
- 2) mymooc (www.my-mooc.com)
- 3) Class Central (www.class-central.com)
- 4) edX (www.edx.org)
- 5) Mooc List (www.mooc-list.com

Unit	Contents			
1	Introduction to Windows Programming: Overview of Windows Forms, Windows Forms Class Hierarchy, Windows of Visual Studio (Start Page, Menu Bar, Solution Explorer Window, Properties Window, Server Explorer Window,			
	Toolbox, Forms Designer), DynamicControls.			
2	Working with Windows Forms Controls: Properties, Events and Examples of: Button, Label, LinkLabel, TextBox, RichTextBox, ListBox, ListView, ComboBox, RadioButton, CheckBox, CheckedListBox, DateTimePicker, PictureBox, Timer, ProgressBar, TrackBar, HScrollBar, VScrollBar			
3	Dialog Controls: ColorDialog, FolderBrowserDialog, FontDialog, OpenFlleDialog, SaveFileDialog. Examples.			
4	Menus, MDI and Containers: ContextMenuStrip, MenuStrip, StatusStrip, ToolStrip, SDI and MDI, Visual Inheritance, GroupBox, Panel, TreeView, SplitContainer, TabControl Examples.			
5	File Handling using C#: FileStream, BinaryReader, BinaryWriter, StreamReader, StreamWriter, StringReader, StringWriter, DirectoryInfo, FileInfo Examples.			

6	Data Access and Data Binding: ADO.NET Overview, .NET Data Providers, ADO.Net Objects, Connections, Commands, Data Adapters, Data Readers, Data Sets, Data Tables, Data Views, Data Binding, Reports.
7	XML with Windows Forms Applications: XML file, Create XML file, Write data into XML, Read Data from XML file using C#. Update, Filter, and Delete data form XML File.

Course Number	Course Name	Credit	
505-06D	Advanced ASP.Net with MVC	2 Credits	

# **Course Objective:**

The objective of the course is to introduce advanced ASP.Net using C#, make student to use C# for implementing advanced features of ASP.Net such JQuery and MVC framework.

#### **Expected Outcome:**

At the end of this course, student should be able to

- Work with web parts and AJAX controls.
- Create and consume web services using C#.
- Work with WPF and WCF.
- Work with JQuery and MVC framework.

# References (Books, Websites etc):

- ASP.Net: The Complete Reference, Matthew MacDonald
- Professional ASP.Net (4/4.5) in C #- Wrox publication.
- Microsoft ASP.NET Step by Step (Microsoft Press) G. Andrew Duthrie

# Suggested MOOC:

- 1) Coursera (<u>www.coursera.org</u>)
- 2) mymooc (www.my-mooc.com)
- 3) Class Central (www.class-central.com)
- 4) edX (www.edx.org)
- 5) Mooc List (www.mooc-list.com

111414	Contents			
Unit	Contents			
1	ASP.Net Web Parts:			
	Introduction, Advantages of Web Parts, WebPartsManager, CatalogPart, PageCatalogPart, EditorPart,			
	WebPartZOne, EditorZone, CatalogZone Controls.			
2	ASP.Net AJAX:			
	AJAX control toolkit, Building a ASP.NET Page with Ajax ScriptManager Control, UpdatePanel Control, UpdateProgress Control, Timer Control.			
3	ASP.Net Web Services:			
	Introduction to Web services, Creating Web Services, Setting the Web Service Attributes, Test and			
	Run Web Services, Consuming Web Services.			
4	Windows Presentation Foundation:			
	Overview of WPF, Creating Simple Program in WPF, WPF-Command line, WPF-Data Binding,			
	WPF-Resources, and WPF-Templates.			
5	Windows Communication Foundation:			
	Overview of WCF, WCF-architecture, Creating WCF Service, Hosting WCF Service, Types of			
	Hosting WCF Service, Consuming WCF Services. Difference between WCF and Web Services.			

6	JQuery:		
	Introduction to JQuery, Features, JQuery Selectors, Working of JQuery, JQuery UI Library,		
	Document Ready Event, Events Handling, Effects Methods.		
7	Working with MVC:		
	Introduction to .Net MVC Framework, MVC Framework Features, MVC Architecture, MVC		
	Components, MVC Application Folders, Configuration files- global.asax, packages.config,		
	web.config, Working with Views, Woking with Controls.		

Course Number	Course Name	Credit	
404-07-A	HTML5	2 Credits	

# **Course Objective:**

- Understand the Concepts of HTML 5 & the Applications of HTML 5 to Website Development.
- Design and Develop Websites for various Business Applications.
- Check information inputted into a Database and validate it.

#### **Pre-requisites:**

Basic concepts of Languages and HTML tags with functions.

#### **Expected Outcome:**

After going through this course a student should be able to understand:

- The Learners will be able to write HTML 5 code for developing website applications.
- The websites developed can be uploaded and implemented for the business areas .

# References (Books, Websites etc.):

- Bruce Lawson, Remy Sharp –Introducing HTML 5.0 –Google Books 2010.
- o Jeffrey Zeldman and Jeremy Keith "HTML 5 for Webdesigners Google Books-2010.
- o Book by Brian Albers, Frank Salim, and Peter Lubbers "Pro HTML 5.0 Programming"
- o Christopher Murphy, Divya Manian, and Richard Clark: Beginning HTML5 and CSS3.2012.

#### **Suggested MOOC:**

Please refer these websites for MOOC's:

NPTEL / Swayam

www.edx.com

www.coursera.com

Unit	Contents
1	Introduction to HTML: MIME Types, Standards for the Internet, Evolution of HTML, Introduction to XHTML, Introduction to Working Group, W3C
2	Features of HTML5:  Detection of HTML5 Support, Modernizr: An HTML5 Detection Library, Canvas, Canvas, Text, Video, Video Formats, Local Storage, Web Workers, Offline Web Applications, Geolocation, Input Types, Placeholder Text, Form Autofocus, Microdata
3	Elements of HTML5: The Doctype, The Root Element, The <head> Element, New Semantic Elements in HTML5, Handling of Unknown Elements by the Browsers, Headers, Articles, Dates and Times, Navigation, Footers</head>
4	Drawing Surface: Introduction to Canvas, Simple Shapes, Canvas Coordinates, Paths, Text, Gradients, Images

5	Video on the web Video Containers, Video Codecs, Audio Codecs
6	Geolocation and Local Storage for Web Applications Geolocation API, Handling Errors, geo.js Library, Evolution of Local Storage, Introduction to HTML5 Storage
7	Web Forms and Offline Web Application Introduction to Web Forms, Placeholder Text, Autofocus Field, e-Mail, Addresses, Web Addresses, Numbers as Spinboxes, Numbers as Sliders, Date Pickers, Search Boxes, Color Pickers, Introduction to Offline Web application, The Cache Manifest

Course Number	Course Name	Credit	
405-07-B	JavaScript Programming	2 Credits	

# **Course Objective:**

- Understand the JavaScript language & the Document Object Model.
- Alter, show, hide and move objects on a web page.
- Check information inputted into a form.
- Javascript allows programming to be performed without server interaction.
- Javascript can respond to events, such as button clicks.
- Javascript can validate data before sending out a request.
- Javascript can adjust an HTML document for special effects

#### **Pre-requisites:**

Computer. Pre-requisite / Target Audience: An intermediate knowledge on Java and Advanced Java Technology.

#### **Expected Outcome:**

After going through this course a student should be able to understand:

- The Learners will be able to write Java Script code for developing website applications.
- The websites developed can be uploaded and implemented for the business areas in java Script Code.

# References (Books, Websites etc.):

- 1. 1. Danny Goodman Michael Morrison Paul Novitski Tia GustaffRayl, "Javascript Bible", 7th Edition Wiley India Pvt Ltd.
- 2. Kogent Learning Solutions Inc, "Web Technologies Black Book: HTML, JavaScript, PHP, Java, JSP, XML and AJAX, "Dreamtech Press.
- 3. Fritz Schneider, Thomas Powell, "JavaScript: The Complete Reference", 2nd Edition Tata McGraw Hill Education

# Suggested MOOC:

Please refer these websites for MOOC's:

NPTEL / Swayam

www.edx.com

www.coursera.com

Syllabus		
Unit	Contents	
1	Introduction to Javascript:	
	JavaScript Overview , Comparison between Java, JavaScript & VB Script, JavaScript Programming	
	Basics	
2	Variables and Operators:	
	Variables and Data Types , Using Variables and Literals , Operators	
3	Introduction to Objects, Methods and Events	
	Objects, Methods, and Events, Events and Program Flow, Jumping Right In, Running Scripts.	

C. .ll a la . . .

4	Control Statements			
	Controlling the Flow: JavaScript Control Statements			
5	Understanding Functions			
	Built in Functions , Standard Date and Time Functions			
6	The Window Object			
	The Window Object, Dialog Boxes , Status Bar Messages , Window Manipulations			
	The Document Object			
	The Document Object, Writing to Documents, Dynamic Documents			
	Dates and Math Objects			
	The Date Object, Using and Manipulating Dates, The Math Object, Doing Math with JavaScript			
7	Frames , Forms and Forms-based Data and Form Validation .			
	HTML Frames Review, Scripting for Frames, The Form Object , Working With Form , Elements and			
	Their Properties, Form Validation: A Process, Testing Data, Preparing Data for Validation and			
	Reporting Results , Validating Non-text Form Objects			
	The String and RegExp Objects			
	The String Object , Using String Object Methods to Correct Data Entry Errors , Creating Dynamic			
	Effects with Substring Methods , The RegExp Object			

Course Number	Course Name	Credit	
504-07-C	AJAX Programming	2 Credits	

#### **Course Objective:**

- Understand the Concepts of AJAX Programming & the Applications of AJAX to Website Development.
- Design and Develop Websites for various Business Applications using AJAX Programming.
- Check information and handle database in websites.

#### **Pre-requisites:**

Computer. Pre-requisite / Target Audience: An intermediate knowledge on Programming Languages and its structure for developing professional websites.

#### **Expected Outcome:**

After going through this course a student should be able to understand:

- Concepts of AJAX Programming and its Applications to website Development.
- Design and develop professional web applications in the business domain.

# References (Books, Websites etc.):

- o Ajax: The Definitive Guide: Interactive Applications by Anthony T. Holdener -2014.
- Kris Hadlock "Ajax for Web Developers Amazon Books 2012.
- o Ajax: The Complete Reference by Thomas A. Powell-Amazon Books 2013
- Website :- <a href="https://www.amazon.com/Learn-JavaScript-Ajax-w3Schools-W3Schools/dp/0470611944/">https://www.amazon.com/Learn-JavaScript-Ajax-w3Schools-W3Schools/dp/0470611944/</a>

#### **Suggested MOOC:**

Please refer these websites for MOOC's:

NPTEL / Swayam

www.edx.com

www.coursera.com

Unit	Contents
1	Introduction to AJAX:
	Introduction to Web Architecture, Traditional Web Communication Processes and Technologies , Introduction to AJAX
2	Interacting with the Web Server using XMLHttpRequest Object:
	Introduction to Interaction with Web Server, Create an XMLHttpRequest Object,
	Interact with the Web Server
3	Working with PHP and AJAX:

	Introduction to PHP , Process Client Requests , Accessing Files Using PHP
4	Manipulating XML Data:
	Basics of XML, Create an XML Document Using DOM, Retrieve Data from XML
5	Working with XSLT and AJAX:
	Basics of XSLT , Transform Responses Using XSLT
6	Working with JSON:
	Introduction to JSON Format, Create Data in JSON Format , Implement JSON on the Server Side
7	Using Frameworks in AJAX:
	Understand AJAX Frameworks , Use Prototype and Script.aculo.us , Use jQuery
	Applying Basic AJAX Techniques
	Download Images Using AJAX, Auto-Populate Select Boxes
	Implementing Security and Accessibility in AJAX Applications
	Create Secure AJAX Applications , Create Accessible Rich Internet Applications

Course Number	Course Name	Credit	
505-07-D	Web Services	2 Credits	

#### **Course Objective:**

- Understand the Concepts of Web services the Applications for Website Development.
- Design and Develop Websites for various Business Applications using XML
- Check and Validate information inputted into a Database and validate it.

# **Pre-requisites:**

Computer. Pre-requisite / Target Audience: An intermediate knowledge on XML

#### **Expected Outcome:**

After going through this course a student should be able to understand:

- Learners will be able to write code in XML and Understand the basic concepts of web services .
- The programmes written can be implemented for business applications using XML and apply web services in different areas of business .

# References (Books, Websites etc.):

- Book by Ethan Cerami Web Services Essentials Amazon Books 2014.
- Book by Eric Newcomer Understanding Web Services: XML, WSDL, SOAP, and UDDI-Amazon Books 2013.
- Erik T. Ray "Learning XML Google Books 2015.
- Website :- <a href="https://www.w3schools.com/xml/default.asp">https://www.w3schools.com/xml/default.asp</a>

# **Suggested MOOC:**

Please refer these websites for MOOC's:

NPTEL / Swayam

www.edx.com

www.coursera.com

Unit	Contents
1	XMLTechnology Family:
	Introduction to XML, Advantages of XML, EDI, Databases for Web, XML Based Standards, Structuring with Schemas: DTD, XMLSchemas , XML Processing: DOM, SAX , Presentation Technologies: XSL, XFORMS, XHTML Transformation: XSLT, XLINK, XPATH, XQuery
2	Architecting Web Services:
	Business Motivations for Web Services , Technical Motivations for Web Services, Limitations of CORBA and DCOM, Service Oriented Architecture (SOA),
	Architecting Web Services, Implementation View: Web Services Technology Stack, Logical view:

	Composition of Web Services, Deployment View: From Application Server to Peer to Peer, Process
	View: Web Service Lifecycle
3	Building Blocks of Web Services:
	Transport Protocols for Web Services, Messaging with Web Services, Protocols for Web Services,
	SOAP, WSDL, UDDI
4	Creation of Web Services:
	Web Services using .Net, Web Services using J2EE
5	Implementing XMLine-Business:
	B2B Applications, B2C Applications, Different types of B2B Interactions, Components of e-Business
	XML Systems, ebXML, RosettaNet, Applied XML in Vertical Industry: Web Services for Mobile Devices
6	XML Content Management:
	Semantic Web, Role of Metadata in Web Content, Resource Description Framework: RDF Schema,
	Architecture of Semantic Web, Content Management Workflow: XLANG, WSFL
7	Security in Web Services:
	Meeting Security Requirements, XML Encryption, Client / Server Security Issues
l	

Course Number	Course Name	Credit	
404-08-A	Enterprise Resource Planning	2 Credits	

#### **Course Objective:**

The objective of the course is to enable students in learning basic concepts of Enterprise Resource Planning so that they can understand how to use the organizational resources effectively.

#### **Pre-requisites:**

Knowledge of Business Process, Business Functions and MIS

# **Expected Outcome:**

After going through this course a student should be able to understand:

- Will be able to understand the concepts of ERP.
- Can be able to design and develop ERP systems for Business applications .
- Implementation of ERP for various areas of Interest in Business Organizations .

#### References (Books, Websites etc.):

- 1. Alexis Leon, ERP (Demystified Hrs), 5/E, Tata McGraw-Hill, 2006.
- 2. David L Olson, Managerial Issues of Enterprise Resource Planning Systems, McGraw Hill, International Edition-2006.
- 3 Sinha; Enterprise Resource Planning, Cengage Learning, New Delhi,

# **Suggested MOOC:**

Please refer these websites for MOOC's:

NPTEL / Swayam

www.edx.com

www.coursera.com

Unit	Contents
1	Introduction to ERP:  Overview of ERP, MRP, MRPII and Evolution of ERP, Integrated Management Systems,
	Reasons for the growth of ERP, Business Modeling, Integrated Data Model, ERP Market.
2	ERP Technologies:  Business Process Re-engineering (BPR), BPR Process, Clean Slate Re-engineering Technology Enabled Re-engineering, Myths regarding BPR, Business Intelligence Systems-Data Mining, Data Warehousing, On-Line Analytical Processing (OLAP), Supply Chain Management, Best Practices in ERP.
3	ERP Modules:  (a) Finance, Accounting Systems, Manufacturing and Production Systems, Sales and Distribution Systems, Human Resource Systems, Plant Maintenance System, Materials Management System, Quality Management System

	(b) ERP System Options and Selection (c) ERP proposal Evaluation.
4	<b>ERP Implementation:</b> Implementation Strategy Options, Features of Successful ERP Implementation, Strategies to Attain Success
5	Maintenance and Benefits of ERP: Improvement opportunities , IT Maintenance, Business Needs , Business Priority , Maintenance Cost , User Training, ERP Solutions
6	ERP & Information System:  Reduction of Lead Time, On-Time Shipment, Reduction in Cycle Time, Improved Resource Utilization, Better Customer Satisfaction, Improved Supplier Performance, Increased Flexibility, Reduced Quality Costs, Improved Information Accuracy and Decision Making Capabilities.
7	Case Studies on ERP: ERP for Finance, Manufacturing, Supply Chin and Quality Management for any Business Organization

Course Number	Course Name	Credit	
405-08-B	E-Commerce	2 Credits	

#### **Course Objective:**

This course explores the basics of working with internet including WWW, Email, Browsing, Chatting etc., and understands the potential of secured electronic transactions, E-mail security and electronic publishing.

## **Pre-requisites:**

Knowledge of Internet and Internet Technologies , Programming knowledge and Network Technology basics.

#### **Expected Outcome:**

- Will be able to understand the concepts of E-Commerce.
- Can be able to design and develop E-Commerce facilities for Business applications . Implementation of E-Commerce Websites for Business firms.

#### References (Books, Websites etc.):

- 1. Web Commerce Technology Handbook, by Daniel Minoli, Emma Minoli, McGraw-Hill.
- 2. Frontiers of electroni commerece by Galgotia.
- 3. E-Commerce fundamentals and applications Hendry Chan, Raymond Lee, Tharam Dillon, Ellizabeth Chang, John Wiley.
- 4. E-Commerce, S.Jaiswal Galgotia.
- 5. E-Commerce, Efrain Turbon, Jae Lee, David King, H.Michael Chang.
- 6. Electronic Commerce Gary P.Schneider Thomson.
- 7. E-Commerce Business, Technology, Society, Kenneth C.Taudon, Carol Guyerico Traver.

#### **Suggested MOOC:**

Please refer these websites for MOOC's:

NPTEL / Swayam

www.edx.com

www.coursera.com

Unit	Contents			
1	Introduction and Concept			
	What is E-Commerce? Types of E-Commerce and Applications of E-Commerce, E-Commerce			
	Basic Requirements, Internet and Concepts of Internet.			
2	Approaches to Safe Electronic Commerce:			
	Secure Transport Protocols, Secure Transactions, Secure Electronic Payment Protocol (SEPP),			
	Secure Electronic Transaction (SET), Certificates for authentication Security on web Servers			
	and Enterprise Networks, Electronic Cash and Electronic Payment Schemes: Internet			

	Monetary, Payment & Security Requirements. Payment and Purchase Order Process, On-line Electronic cash.		
Internet/Intranet Security Issues and Solutions: The need for Computer Security, Specific Intruder Approaches, Security Strategies, Security, Encryption, Enterprise Networking and Access to the Internet, Antivirus Progra			
4	Master Card/Visa Secure Electronic Transaction: Introduction, Business Requirements Concepts, payment Processing, E-Mail and Secure E-mail, Technologies for Electronic Commerce: Introduction, The Means of Distribution, A model for Message Handling, E-mail working, Multipurpose Internet Mail Extensions, Message Object Security Services, Comparisons of Security Methods, MIME and Related Facilities for EDI over the Internet.		
5	Internet Resources for E-Commerce Introduction, Technologies for web, Servers, Internet Tools Relevant to Commerce, Internet Applications for Commerce, Internet Charges, Internet Access and Architecture, Searching the Internet, Advertising on Internet: Issues and Technologies, Advertising on the Web, Marketing creating web site, Electronic Publishing Issues, Approaches and Technologies: EP and web based EP.		
6	E-Commerce Website Development Website Development , Online Transactions and Payments , Security Issues in E-Commerce website		
7	Case Studies on E-Commerce :- Amazon , Flip kart , Myantra		

Course Number	Course Name	Credit	
504-08-C	Recommender System	2 Credits	

# **Course Objective:**

#### **Pre-requisites:**

Knowledge about Business Organizations and its functions , Theory of Recommender Systems and Decision Making process .

# **Expected Outcome:**

After going through this course a student should be able to understand:

- Will be able to understand the concepts of Decision Making Process.
- Can be able to design and develop Recommender for Business applications.
- Implementation of Recommender System for various areas of Interest in Business Organizations .

# References (Books, Websites etc.):

- 1. "Recommender systems An Introduction" by Dietmar Jannach, Markus Zanker, Alexzander Felfering, Gerhard friedrich by Cambridge university press 2011
- 2. recommender systems handbook [book] by francesco ricci, lior rokach, paul b. kantor in books

#### **Suggested MOOC:**

Please refer these websites for MOOC's:

NPTEL / Swayam

www.edx.com

www.coursera.com

- ,	,		
Unit	Contents		
1	Introduction to Basic Concepts:  Collaborative Recommendation: User Based Nearest Neighbor recommendation, Item Based Nearest Neighbor recommendation, model based and pre-processing based approaches. Recent practical approaches and systems.  Content based Recommendation: content representation and content similarity, similarity based retrieval, other text classification methods,  Knowledge Based Recommendation: Knowledge representation and reasoning, interacting with constraint based recommenders, interacting with case based recommenders,		
2	Hybrid recommendation approaches:  Opportunities for hybridization, Monolithic hybridization design, parallelized hybridization design, pipelined hybridization design,		
3	Evaluating recommender systems:  General properties of Evaluation research, popular evaluation designs, evaluation on historical datasets, alternate evaluation design		

4	Recent developments: Attacks on collaborative recommender systems, Online consumer decision making
5	Recommender systems and the next-generation web Recommendations in ubiquitous environments.
6	Explanations in recommender systems  Explanations in constraint-based recommenders, explanation in case based recommenders, explanation in collaborative filtering recommenders.
7	Case studies on Recommender System.

Course Number	Course Name	Credit	
505-08-D	Knowledge Management	2 Credits	

#### **Course Objective:**

The objective of the course is to provide the basic skills of managing knowledge in organizations. Knowledge is an asset for retaining the competitive advantage of the organization. This course develops the capabilities of towards managing students to manage knowledge in organizations.

# **Pre-requisites:**

Knowledge about Information System and MIS with Implementation of MIS

#### **Expected Outcome:**

After going through this course a student should be able to understand:

- Will be able to understand the concepts of Knowledge and knowledge management.
- Can be able to design and develop Knowledge management systems for Business applications.
- Implementation of KM to various areas of Interest in Business Organizations .

#### References (Books, Websites etc.):

- 1. Madhukar Shukla: Competing Through Knowledge-Building a learning Organisation (Responsce Books, New Delhi.
- 2. Tiwana, The Knowledge Management Toolkit: Practical Techniques for building a Knowledge Management Systmes, 2/e, Pearson Edu.
- 3. Honey Cutt: "Knowledge Management Strategies", PHI, New Delhi.
- 4. A wad, KM, Pearson Edn, 2007.
- 5. Barnes, Knowledge Management Systems, 1/e, Thomson 2006.
- 6. Ikudiro Nonka & Hirotaka Takeuchi, "The Knowledge Creating Company", Oxford University Press, London.

#### **Suggested MOOC:**

Please refer these websites for MOOC's:

NPTEL / Swayam

www.edx.com

www.coursera.com

Unit	Contents
1	Introduction:
	Definition, Scope and Significance of Knowledge Management, Difficulties of Knowledge
	Management, Techniques of KM – Implementation of KM, Organizational knowledge,
	Characteristics and Components of Organizational Knowledge
2	Drivers of knowledge Management:
	Pillars of knowledge Management, KM framework , Supply Chain of KM , Formulation of KM
	strategy.

3	Technology and KM: Technology components of KM – IT & KM , Ecommerce and KM
4	Total Quality Management and KM:
	TQM and KM, Bench marking and KM.
5	Implementation of KM:
	Discussion on Roadblocks to success, Implementing a KM programme, Critical Success
	Factors in KM , Implementation of KM
6	KM and Organizational Restructuring:
	The Mystique of Learning, Organization:- Outcomes of learning, Learning and Change –
	Innovation, continuous Improvements, Corporate Transformation.
7	Case studies in Knowledge Management
	Knowledge management in Health Care, Knowledge Management in Human Resource
	Management

# **Elective Group:**(09) Internet Of Things

Course Number	Course Name	Credit	
404-09-A	IoT Architecture And Protocols	2 Credits	

# **Course Objective:**

The purpose of this course is to impart knowledge on IoT Architecture and various protocols, study their implementations

# **Expected Outcome:**

At the end of the course a student should be able:

- 1. To Understand the Architectural Overview of IoT
- 2. To Understand the IoT Reference Architecture and Real World Design Constraints
- 3. To Understand the various IoT Protocols (Datalink, Network, Transport, Session, Service)

#### References:

- 1. Jan Holler, Vlasios Tsiatsis, Catherine Mulligan, Stefan Avesand, Stamatis Karnouskos, David Boyle, "From Machine-to-Machine to the Internet of Things: Introduction to a New Age of Intelligence", 1 st Edition, Academic Press, 2014.
- 2. Peter Waher, "Learning Internet of Things", PACKT publishing, BIRMINGHAM MUMBAI
- 3. Bernd Scholz-Reiter, Florian Michahelles, "Architecting the Internet of Things", ISBN 978-3-642-19156-5 e-ISBN 978-3-642-19157-2, Springer 46.

http://www.cse.wustl.edu/~jain/cse570-15/ftp/iot\_prot/index.htm

# **Text Books:**

- Daniel Minoli, "Building the Internet of Things with IPv6 and MIPv6: The Evolving World of M2M Communications", ISBN: 978-1-118-47347-4, Willy Publications
- Vijay Madisetti and ArshdeepBahga, "Internet of Things (A Hands-onApproach)", 1 st Edition, VPT, 2014.

# **Suggested MOOC:**

Please refer these websites for MOOC"s:

NPTEL / Swayam

www.edx.com

Course Plan			
Unit	Contents		
1	IoT-An Architectural Overview— Building an architecture, Main design principles and needed capabilities, An IoT architecture outline, standards considerations. M2M and IoT Technology Fundamentals- Devices and gateways, Local and wide area networking, Datamanagement, Business processes in IoT, Everything as a Service (XaaS), M2M and IoT Analytics, Knowledge Management		
2	Architecture of IoT		
	1. Hardware		
	2. Software		

	Reference Model and architecture, IoT reference Model - IoT Reference ArchitectureIntroduction, Functional View, Information View, Deployment and Operational View, Other Relevant architectural views. Real-World Design Constraints Introduction, Technical Design constraints-hardware is popular again, Data representation and visualization, Interaction and remote control.			
3	IOT DATA LINK LAYER & NETWORK LAYER PROTOCOLS (12 hours) PHY/MAC Layer(3GPP MTC, IEEE 802.11, IEEE 802.15),			
4	WirelessHART,Z-Wave,Bluetooth Low Energy, Zigbee Smart Energy, DASH7 - Network Layer-IPv4, IPv6, 6LoWPAN, 6TiSCH,ND, DHCP, ICMP, RPL, CORPL, CARP			
5	Transport Layer (TCP, MPTCP, UDP, DCCP, SCTP)-(TLS, DTLS)			
6	Session Layer-HTTP, CoAP, XMPP, AMQP, MQTT			
7	SERVICE LAYER PROTOCOLS & SECURITY - Service Layer -oneM2M, ETSI M2M, OMA, BBF – Security in IoT Protocols – MAC 802.15.4, 6LoWPAN, RPL, Application Layer			

# **Elective Group: (09) Internet Of Things**

Course Number	Course Name	Credit	
405-09-B	Sensors and Fundamentals with Hands-on lab Node.js/Raspberry PI/Python	2 Credits	

# **Course Objective:**

The purpose of this course is to impart knowledge on IoT Architecture and various protocols, study their implementations

# **Expected Outcome:**

At the end of the course a student should be able:

1.To Understand the basics of Python and node is to interface with sensors

# **REFERENCES:**

1. Jan Holler, Vlasios Tsiatsis, Catherine Mulligan, Stefan Avesand, Stamatis Karnouskos, David Boyle, "From Machine-to-Machine to the Internet of Things: Introduction to a New Age of Intelligence", 1 st Edition, Academic Press, 2014.

http://www.cse.wustl.edu/~jain/cse570-15/ftp/iot\_prot/index.htm

#### **Text Books:**

 Daniel Minoli, "Building the Internet of Things with IPv6 and MIPv6: The Evolving World of M2M Communications", ISBN: 978-1-118-47347-4, Willy Publications

# Suggested MOOC:

Please refer these websites for MOOC"s:

NPTEL / Swayam

www.edx.com

	Course Plan		
Unit	Contents		
1	Sensing and Measurements		
	0-5 Voltage		
	Analog I/O		
	Pulse Width Mode		
	I2C Communication		
2	Sensor Types, Classification		
	Visual, Fleet Tracking sensors		
	Wiring Basics		
3	Practical:		
	Working with Temperature, Humidity, Light & Motion Detector, Promity Sensor		
4	Edge Devices & Gateway Devices With hands-on using Raspberry Plusing		
	Node.js/Python		
	Introduction to Edge Devices		
	Wired, Wireless Communications		
	Serial Port/UART		

	BLE/WIFI Introduction to Arduino [Serial port communication] Introduction to ESP32 [WIFI/BLE Device] (Micro Controller for Edge Devices) Hands-on using C [Arduino], Embedded JavaScript [ESP]
5	Actuators and Controllers with Hands-on using Raspberry PI with Node.js/Python Actuators and Controllers Controllers Introduction Buzzer Relay Switches Servo Motors
6	Gateway with Raspberry PI Gateway Introduction Needs for Gateway, Roles of Gateway Edge/Gateway Connectivity
7	Raspberry PI, Single Board Linux Computer WIFI/BLE Communication with Edge Devices Hands on using Node.js/Java/C#/Python based on training needs

# **Elective Group:(09) Internet Of Things**

Course Number	Course Name	Credit	
504-09-C	Internet Of Things: Sensing And Actuator Devices	2 Credits	

# **Course Objective:**

The purpose of this course is to impart knowledge on Internet of Things (IoT), which relates to the study of sensors, actuators, and controllers, among other Things, IoT applications and examples overview (building automation, transportation, healthcare, industry, etc.) with a focus on wearable electronics

**Expected Outcome**: At the end of the course a student should be able:

- 1. Understanding of IoT value chain structure (device, data cloud), application areas and technologies involved
- 2. Understand IoT sensors and technological challenges faced by IoT devices, with a focus on wireless, energy, power, RF and sensing modules
- 3. Market forecast for IoT devices with a focus on sensors
- 4. Explore and learn about Internet of Things with the help of preparing projects designed for Raspberry Pi

# REFERENCES

- 1. Dr. Guillaume Girardin, Antoine Bonnabel, Dr. Eric Mounier, 'Technologies & Sensors for the Internet of Things Businesses & Market Trends 2014 2024', Yole Développement Copyrights, 2014
- 2. Peter Waher, 'Learning Internet of Things', Packt Publishing, 2015
- 3. Editors Ovidiu Vermesan Peter Friess, 'Internet of Things From Research and Innovation to Market
- 4. Deployment', River Publishers, 2014 5. N. Ida, Sensors, Actuators and Their Interfaces, Scitech Publishers, 2014.

http://www.cse.wustl.edu/~jain/cse570-15/ftp/iot\_prot/index.htm

#### **Text Books:**

- Daniel Minoli, "Building the Internet of Things with IPv6 and MIPv6: The Evolving World of M2M Communications", ISBN: 978-1-118-47347-4, Willy Publications
- Vijay Madisetti and ArshdeepBahga, "Internet of Things (A Hands-onApproach)", 1 st Edition, VPT, 2014.

# Suggested MOOC:

Please refer these websites for MOOC"s:

NPTEL / Swayam

www.edx.com

	Course Plan			
Unit	Contents			
1	Internet of Things Promises–Definition–Scope–Sensors for IoT Applications–Structure of IoT–IoT Map Device			
2	SEVENGENERATIONS OF IOT SENSORS TO APPEAR Industrial sensors – Description & Characteristics—First Generation – Description & Characteristics—Advanced Generation – Description & Characteristics—Integrated IoT Sensors – Description & Characteristics – Polytronics Systems – Description & Characteristics – Sensors' Swarm – Description & Characteristics – Printed Electronics – Description & Characteristics—IoT Generation Roadmap			
3	TECHNOLOGICAL ANALYSIS - Wireless Sensor Structure–Energy Storage Module–Power Management Module–RF Module–Sensing Module			
4	IOT DEVELOPMENT EXAMPLES: ACOEM Eagle – EnOcean Push Button – NEST Sensor – Ninja Blocks - Focus on Wearable Electronics			
5	-PREPARING IOT PROJECTS (9 hours) Creating the sensor project - Preparing Raspberry Pi - Clayster libraries - Hardware - Interacting with the hardware - Interfacing the hardware - Internal representation of sensor values - Persisting data -			
6	External representation of sensor values - Exporting sensor data - Creating the actuator projectHardware - Interfacing the hardware - Creating a controller - Representing sensor values - Parsing sensor data - Calculating control states			
7	- Creating a camera - Hardware -Accessing the serial port on Raspberry Pi - Interfacing the hardware - Creating persistent default settings - Adding configurable properties - Persisting the settings - Working with the current settings - Initializing the camera			

# **Elective Group: (09) Internet Of Things**

Course Number	Course Name	Credit	
505-09-D	Smart city use case, MQTT, Integrating on Cloud		

# **Course Objective:**

The purpose of this course is to impart knowledge on Internet of Things (IoT), which relates to the study of sensors, actuators, and controllers, among other Things, IoT applications and examples overview (building automation, transportation, healthcare, industry, etc.) with a focus on wearable electronics

# **Expected Outcome:**

At the end of the course a student should be able to upload IoT application on cloud.

#### REFERENCES:

- 1. Dr. Guillaume Girardin, Antoine Bonnabel, Dr. Eric Mounier, 'Technologies & Sensors for the Internet of Things Businesses & Market Trends 2014 2024', Yole Développement Copyrights, 2014
- 2. Peter Waher, 'Learning Internet of Things', Packt Publishing, 2015
- 3. Editors Ovidiu Vermesan Peter Friess, 'Internet of Things From Research and Innovation to Market
- 4. Deployment', River Publishers, 2014 5. N. Ida, Sensors, Actuators and Their Interfaces, Scitech Publishers, 2014.

http://www.cse.wustl.edu/~jain/cse570-15/ftp/iot\_prot/index.htm

# **Text Books:**

 Vijay Madisetti and ArshdeepBahga, "Internet of Things (A Hands-onApproach)", 1 st Edition, VPT, 2014.

# Suggested MOOC:

Please refer these websites for MOOC"s:

NPTEL / Swayam

www.edx.com

	Course Plan		
Unit	Contents		
1	LoRA, LoRAWAN - Smart City Use Cases		
	Working with Smart City Solutions		
	Problem understanding		
	Introduction to LoRA		
2	LoRA Hardware and bandwidth		
	Communication between Lora Devices,		
3	LoRA Gateway, LoRAWAN		
	WIFI vs BLE vs ZigBee vs LoRA		

4	IoT and Cloud IoT and Cloud introduction
5	Data ingestion using MQTT
6	Understanding Device Management Device Security
7	Device Connectivity MQTT MQTT Introduction Brokers Publish/Service Topics QOS [0, 1, 2 levels] MQTT Message Format Messaging, Ack format Payload Security [TLS, User Authentication] MQTT Authorization

# Elective Group:(10) Big Data

Course Number	Course Name	Credit	
404-10-A	Business Intelligence	2 Credits	
	Applications		

# **Course Objective:**

To introduce learner with Business Intelligence Concept, decision making by Business Intelligence Tools on Applications such as Finance, Marketing, Education etc.

**Pre-requisites:** Preliminary knowledge of computer, Big Data Analysis and Business Intelligence.

# **Expected Outcome:**

- Good knowledge of Business Intelligence Tools.
- Knowledge of Decision making using analysis on the Big Data using Excel Tools.
- Case Studies: Knowledge about different applications used in industries.

# **Reference Books:**

- 1. Big Data- Understanding How Big Data Power Big Business -By Bill Schmarzo
- 2. Business Intelligence Strategy -By John Boyer, Bill Frank, Brain Green, Tracy Harris

	Course Plan			
Unit	Contents			
1	Introduction To Business Intelligence Applications: Introduction to Big Data, Business Intelligence Data Mining, and Data Warehousing, What are Business Intelligence Applications (BIA). Features of BIA.			
2	Sales, Finance And Marketing: Introduction to Sales, Finance and Marketing Concept, features of Sales, features of Finance, features of Marketing, Use of Business Intelligence in Sales, Finance and Marketing in any Organization, Case Study.			
3	Education And Learning: Introduction to Education System, Learning Concept, Difficulties in Education Systems, Use of Business Intelligence for Education and Learning, Case Study.			
4	Vertical Ai Applications: Overview of AI, What is Vertical AI, Features of Vertical AI, Use of Business Intelligence in Vertical AI, Case Study.			
5	Security:  Define Security, Security in Big Data, Problems with Security, Business Intelligence for Security, Case Study.			
6	Lifescience: Introduction to Life Science, Life Science Intelligence, Features of Life Science Intelligence, Use of Life Science Intelligence in Decision Making, Case Study.			
7	Ad Optimisation: Define Optimization, Introduction to Ad Optimization, Uses of Ad Optimization for Industry, Use if Business Intelligence in Ad Optimization, Case Study.			

# Elective Group: (10) Big Data

Course Number	Course Name	Credit	
405-10-B	Business Intelligence Tools	2 Credits	

# **Course Objective:**

To introduce learner with Big Data Concept. Using different Advance Excel Functions (like Optimization) and implementing it on Big Data for decision making. By solving Case Studies the students will get real example of using BI Tools in industry. To introduce learner with Business Intelligence Concept, decision making by Business Intelligence Tools on Applications such as Finance, Marketing, Education etc.

**Pre-requisites:** Preliminary knowledge of computer, Big Data Analysis and Business Intelligence.

# **Expected Outcome:**

- Good knowledge of Business Intelligence Tools.
- Knowledge of Decision making using analysis on the Big Data using Excel Tools.
- Case Studies: Knowledge about different applications used in industries.

# **Reference Books:**

- Tutorials Point for advance Excel Tools.
- Excel 2010 Bible by John Walkenbach, John Wiley & Sons, 2010 Edition.
- https://office.live.com/start/Excel.aspx
- https://www.talend.com/

	Course Plan		
Unit	Contents		
1	Introduction To Big Data: Overview of - Data Mining, Data Warehousing, Big Data, How Business		
	Intelligence is useful for Big Data, Big Data Problems.		
2	Introduction To Business Intelligence: Introduction to BI, Data Cleaning- Editing a Workbook, Data Cleaning Using Te Functions, Using Validation To Keep Data Clean, Working with Multidimension Data- Pivot Tables, Pivot Charts.		
3	Applications Of Business Intelligence: CRM Domain, Banking Domain, Health Care Domain, Mobile Industry Domain, Creation of a New Product, Providing Personalized Services		
4	Optimization Modeling With Solver: Introduction to MS-Excel and MS-Excel Formulas, Understanding Optimization Modeling, Setting Up a Solver Worksheet, Solving an Optimization Modeling Problem, Reviewing the Solver Reports		
5	Working With Solver: Working With the Solver Options, Setting a Limit on Solver, Understanding the Solver Error Messages, Case Studies (Solver Problems).		
6	Advance Excel Tools:  Using Shared Work Books- Sharing a workbook, Opening and editing a shared workbook, Tracking changes, Resolving conflict in a shared workbook, Multiple workbooks- Linking workbooks, Editing the Link, Consolidating the workbook.		

# 7 Working With Macros: Introduction to Macros? Where are Macros, Features of Macros, Working with Macros- Display the developer Tab, Changing Macro security Settings, Recording

and running a Macro.

# Elective Group: (10) Big Data

Course Number	Course Name	Credit	
504-10-C	Introduction to Big Data	2 Credits	

Course Objective: To introduce learner with Big Data Concept, decision making by doing analysis on the data and managing the data using Big Data Tools like Apache Hadoop, Pig and Hive. What are the problems of Big Data and how it can be solved by different tools.

Pre-requisites: Preliminary knowledge of computer, Data Mining, Data Warehousing Concepts.

# **Expected Outcome:**

- Good knowledge of Big Data Concepts
- Knowledge of Decision making using analysis on the Big Data
- Introduction to Big data Tools like Hadoop and Weka.

<ol> <li>Big Data-Understanding How Big Data Power Big Business -By Bill Schmarzo</li> <li>Edureka lectures Link:-https://www.youtube.com/watch?v=A02SRdyoshM</li> <li>Course Plan</li> <li>Unit Contents</li> <li>Introduction:         Big Data History, The Big Data Business Opportunity- Business Transformation Imperative, Big Data Business Model, Business Impact of Big Data</li> <li>Big Data In Organization:         Data Analytics Lifecycle, Data Scientist Roles and Responsibilities - Discovery, Data Preparation, Model Planning, Model Building, Communicate Results, Operationalize, New Organizational Roles, Liberating Organizational Creativity.</li> <li>Decision Theory And Strategy:         Business Intelligence Challenge, Big Data User Interface Ramifications, Human Challenge of Decision Making, Strategy for Decision Making- Big Data Strategy Document, Case Study.</li> <li>Value Creation Process:         Understanding Big Data Value Creation, Value Creation Drivers, Michael Porter's Value Creation Models- Michael Porter's Five Forces Analysis, Michael Porter's Value Creation Models- Michael Porter's Five Forces Analysis, Michael Porter's Value Creation Models- Michael Porter's Five Forces Analysis, Michael Porter's Value Creation Models- Michael Porter's Five Forces Analysis, Michael Porter's Value Creation Models- Michael Porter's Five Forces Analysis, Michael Porter's Value Creation Models- Michael Porter's Five Forces Analysis, Michael Porter's Value Creation Models- Michael Porter's Five Forces Analysis, Michael Porter's Value Creation Models- Michael Porter's Five Forces Analysis, Michael Porter's Value Creation Models- Michael Porter's Five Forces Analysis, Michael Porter's Value Creation Models- Mich</li></ol>	Refer	Reference Books :				
Unit   Contents						
Introduction: Big Data History, The Big Data Business Opportunity- Business Transformation Imperative, Big Data Business Model, Business Impact of Big Data    Big Data In Organization: Data Analytics Lifecycle, Data Scientist Roles and Responsibilities – Discovery, Data Preparation, Model Planning, Model Building, Communicate Results, Operationalize, New Organizational Roles, Liberating Organizational Creativity.    Decision Theory And Strategy: Business Intelligence Challenge, Big Data User Interface Ramifications, Human Challenge of Decision Making, Strategy for Decision Making- Big Data Strategy Document, Case Study.    Value Creation Process: Understanding Big Data Value Creation, Value Creation Drivers, Michael Porter's Value Creation Models- Michael Porter's Five Forces Analysis, Michael Porter's Value Chain Analysis, Case Study.    Big Data User Experience: The Unintelligent User Experience, Understanding the Key Decisions to Build a Relevant User Experience, Using Big Data Analytics to Improve Customer Engagement, Uncovering and Leveraging Customer Insights, Big Data can Power a New Customer Experience.    Big Data Use Cases: The Big Data Envisioning Process –1. Research Business Intiatives, 2. Acquire and Analyze your Data, 3. Brainstorm New Ideas, 4. Prioritize Big Data Use Cases, 5. Document Next Steps, The Prioritization Process.    Big Data Architecture: New Big Data Architecture, Introducing Big Data Technologies – Apache Hadoop,	2. Edu	2. Edureka lectures Link:- https://www.youtube.com/watch?v=A02SRdyoshM				
<ul> <li>Introduction:         Big Data History, The Big Data Business Opportunity- Business Transformation Imperative, Big Data Business Model, Business Impact of Big Data</li> <li>Big Data In Organization:         Data Analytics Lifecycle, Data Scientist Roles and Responsibilities – Discovery, Data Preparation, Model Planning, Model Bullding, Communicate Results, Operationalize, New Organizational Roles, Liberating Organizational Creativity.</li> <li>Decision Theory And Strategy:         Business Intelligence Challenge, Big Data User Interface Ramifications, Human Challenge of Decision Making, Strategy for Decision Making- Big Data Strategy Document, Case Study.</li> <li>Value Creation Process:         Understanding Big Data Value Creation, Value Creation Drivers, Michael Porter's Value Creation Models- Michael Porter's Five Forces Analysis, Michael Porter's Value Chain Analysis, Case Study.</li> <li>Big Data User Experience:         The Unintelligent User Experience, Understanding the Key Decisions to Build a Relevant User Experience, Using Big Data Analytics to Improve Customer Engagement, Uncovering and Leveraging Customer Insights, Big Data can Power a New Customer Experience.</li> <li>Big Data Use Cases:         The Big Data Envisioning Process –1. Research Business Intiatives, 2. Acquire and Analyze your Data, 3. Brainstorm New Ideas, 4. Prioritize Big Data Use Cases, 5. Document Next Steps, The Prioritization Process.</li> <li>Big Data Architecture:         New Big Data Architecture, Introducing Big Data Technologies – Apache Hadoop,</li> </ul>		Course Plan				
Big Data History, The Big Data Business Opportunity- Business Transformation Imperative, Big Data Business Model, Business Impact of Big Data  Big Data In Organization: Data Analytics Lifecycle, Data Scientist Roles and Responsibilities – Discovery, Data Preparation, Model Planning, Model Building, Communicate Results, Operationalize, New Organizational Roles, Liberating Organizational Creativity.  Decision Theory And Strategy: Business Intelligence Challenge, Big Data User Interface Ramifications, Human Challenge of Decision Making, Strategy for Decision Making- Big Data Strategy Document, Case Study.  Value Creation Process: Understanding Big Data Value Creation, Value Creation Drivers, Michael Porter's Value Creation Models- Michael Porter's Five Forces Analysis, Michael Porter's Value Chain Analysis, Case Study.  Big Data User Experience: The Unintelligent User Experience, Understanding the Key Decisions to Build a Relevant User Experience, Using Big Data Analytics to Improve Customer Engagement, Uncovering and Leveraging Customer Insights, Big Data can Power a New Customer Experience.  Big Data Use Cases: The Big Data Envisioning Process –1. Research Business Intiatives, 2. Acquire and Analyze your Data, 3. Brainstorm New Ideas, 4. Prioritize Big Data Use Cases, 5. Document Next Steps, The Prioritization Process.	Unit	Contents				
Imperative, Big Data Business Model, Business Impact of Big Data  Big Data In Organization: Data Analytics Lifecycle, Data Scientist Roles and Responsibilities – Discovery, Data Preparation, Model Planning, Model Building, Communicate Results, Operationalize, New Organizational Roles, Liberating Organizational Creativity.  Decision Theory And Strategy: Business Intelligence Challenge, Big Data User Interface Ramifications, Human Challenge of Decision Making, Strategy for Decision Making- Big Data Strategy Document, Case Study.  Value Creation Process: Understanding Big Data Value Creation, Value Creation Drivers, Michael Porter's Value Creation Models- Michael Porter's Five Forces Analysis, Michael Porter's Value Chain Analysis, Case Study.  Big Data User Experience: The Unintelligent User Experience, Understanding the Key Decisions to Build a Relevant User Experience, Using Big Data Analytics to Improve Customer Engagement, Uncovering and Leveraging Customer Insights, Big Data can Power a New Customer Experience.  Big Data Use Cases: The Big Data Envisioning Process –1. Research Business Intiatives, 2. Acquire and Analyze your Data, 3. Brainstorm New Ideas, 4. Prioritize Big Data Use Cases, 5. Document Next Steps, The Prioritization Process.  Big Data Architecture: New Big Data Architecture, Introducing Big Data Technologies – Apache Hadoop,	1					
Data Analytics Lifecycle, Data Scientist Roles and Responsibilities – Discovery, Data Preparation, Model Planning, Model Building, Communicate Results, Operationalize, New Organizational Roles, Liberating Organizational Creativity.  3 Decision Theory And Strategy: Business Intelligence Challenge, Big Data User Interface Ramifications, Human Challenge of Decision Making, Strategy for Decision Making- Big Data Strategy Document, Case Study.  4 Value Creation Process: Understanding Big Data Value Creation, Value Creation Drivers, Michael Porter's Value Creation Models- Michael Porter's Five Forces Analysis, Michael Porter's Value Chain Analysis, Case Study.  5 Big Data User Experience: The Unintelligent User Experience, Understanding the Key Decisions to Build a Relevant User Experience, Using Big Data Analytics to Improve Customer Engagement, Uncovering and Leveraging Customer Insights, Big Data can Power a New Customer Experience.  6 Big Data Use Cases: The Big Data Envisioning Process –1. Research Business Intiatives, 2. Acquire and Analyze your Data, 3. Brainstorm New Ideas, 4. Prioritize Big Data Use Cases, 5. Document Next Steps, The Prioritization Process.  7 Big Data Architecture: New Big Data Architecture, Introducing Big Data Technologies – Apache Hadoop,						
Preparation, Model Planning, Model Building, Communicate Results, Operationalize, New Organizational Roles, Liberating Organizational Creativity.  Decision Theory And Strategy: Business Intelligence Challenge, Big Data User Interface Ramifications, Human Challenge of Decision Making, Strategy for Decision Making- Big Data Strategy Document, Case Study.  Value Creation Process: Understanding Big Data Value Creation, Value Creation Drivers, Michael Porter's Value Creation Models- Michael Porter's Five Forces Analysis, Michael Porter's Value Chain Analysis, Case Study.  Big Data User Experience: The Unintelligent User Experience, Understanding the Key Decisions to Build a Relevant User Experience, Using Big Data Analytics to Improve Customer Engagement, Uncovering and Leveraging Customer Insights, Big Data can Power a New Customer Experience.  Big Data Use Cases: The Big Data Envisioning Process –1. Research Business Intiatives, 2. Acquire and Analyze your Data, 3. Brainstorm New Ideas, 4. Prioritize Big Data Use Cases, 5. Document Next Steps, The Prioritization Process.  Big Data Architecture: New Big Data Architecture, Introducing Big Data Technologies – Apache Hadoop,	2	Big Data In Organization:				
Organizational Roles, Liberating Organizational Creativity.  Decision Theory And Strategy: Business Intelligence Challenge, Big Data User Interface Ramifications, Human Challenge of Decision Making, Strategy for Decision Making- Big Data Strategy Document, Case Study.  Value Creation Process: Understanding Big Data Value Creation, Value Creation Drivers, Michael Porter's Value Creation Models- Michael Porter's Five Forces Analysis, Michael Porter's Value Chain Analysis, Case Study.  Big Data User Experience: The Unintelligent User Experience, Understanding the Key Decisions to Build a Relevant User Experience, Using Big Data Analytics to Improve Customer Engagement, Uncovering and Leveraging Customer Insights, Big Data can Power a New Customer Experience.  Big Data Use Cases: The Big Data Envisioning Process –1. Research Business Intiatives, 2. Acquire and Analyze your Data, 3. Brainstorm New Ideas, 4. Prioritize Big Data Use Cases, 5. Document Next Steps, The Prioritization Process.  Big Data Architecture: New Big Data Architecture, Introducing Big Data Technologies – Apache Hadoop,						
<ul> <li>Decision Theory And Strategy:         <ul> <li>Business Intelligence Challenge, Big Data User Interface Ramifications, Human Challenge of Decision Making, Strategy for Decision Making- Big Data Strategy Document, Case Study.</li> </ul> </li> <li>Value Creation Process:         <ul> <li>Understanding Big Data Value Creation, Value Creation Drivers, Michael Porter's Value Creation Models- Michael Porter's Five Forces Analysis, Michael Porter's Value Chain Analysis, Case Study.</li> </ul> </li> <li>Big Data User Experience:         <ul> <li>The Unintelligent User Experience, Understanding the Key Decisions to Build a Relevant User Experience, Using Big Data Analytics to Improve Customer Engagement, Uncovering and Leveraging Customer Insights, Big Data can Power a New Customer Experience.</li> </ul> </li> <li>Big Data Use Cases:         <ul> <li>The Big Data Envisioning Process –1. Research Business Intiatives, 2. Acquire and Analyze your Data, 3. Brainstorm New Ideas, 4. Prioritize Big Data Use Cases, 5. Document Next Steps, The Prioritization Process.</li> </ul> </li> <li>Big Data Architecture:         <ul> <li>New Big Data Architecture, Introducing Big Data Technologies – Apache Hadoop,</li> </ul> </li> </ul>						
Business Intelligence Challenge, Big Data User Interface Ramifications, Human Challenge of Decision Making, Strategy for Decision Making- Big Data Strategy Document, Case Study.  Value Creation Process: Understanding Big Data Value Creation, Value Creation Drivers, Michael Porter's Value Creation Models- Michael Porter's Five Forces Analysis, Michael Porter's Value Chain Analysis, Case Study.  Big Data User Experience: The Unintelligent User Experience, Understanding the Key Decisions to Build a Relevant User Experience, Using Big Data Analytics to Improve Customer Engagement, Uncovering and Leveraging Customer Insights, Big Data can Power a New Customer Experience.  Big Data Use Cases: The Big Data Envisioning Process –1. Research Business Intiatives, 2. Acquire and Analyze your Data, 3. Brainstorm New Ideas, 4. Prioritize Big Data Use Cases, 5. Document Next Steps, The Prioritization Process.  Big Data Architecture: New Big Data Architecture, Introducing Big Data Technologies – Apache Hadoop,						
Challenge of Decision Making, Strategy for Decision Making- Big Data Strategy Document, Case Study.  Value Creation Process: Understanding Big Data Value Creation, Value Creation Drivers, Michael Porter's Value Creation Models- Michael Porter's Five Forces Analysis, Michael Porter's Value Chain Analysis, Case Study.  Big Data User Experience: The Unintelligent User Experience, Understanding the Key Decisions to Build a Relevant User Experience, Using Big Data Analytics to Improve Customer Engagement, Uncovering and Leveraging Customer Insights, Big Data can Power a New Customer Experience.  Big Data Use Cases: The Big Data Envisioning Process –1. Research Business Intiatives, 2. Acquire and Analyze your Data, 3. Brainstorm New Ideas, 4. Prioritize Big Data Use Cases, 5. Document Next Steps, The Prioritization Process.  Big Data Architecture: New Big Data Architecture, Introducing Big Data Technologies – Apache Hadoop,	3					
<ul> <li>Document, Case Study.</li> <li>Value Creation Process:         <ul> <li>Understanding Big Data Value Creation, Value Creation Drivers, Michael Porter's Value Creation Models- Michael Porter"s Five Forces Analysis, Michael Porter"s Value Chain Analysis, Case Study.</li> </ul> </li> <li>Big Data User Experience:         <ul> <li>The Unintelligent User Experience, Understanding the Key Decisions to Build a Relevant User Experience, Using Big Data Analytics to Improve Customer Engagement, Uncovering and Leveraging Customer Insights, Big Data can Power a New Customer Experience.</li> </ul> </li> <li>Big Data Use Cases:         <ul> <li>The Big Data Envisioning Process –1. Research Business Intiatives, 2. Acquire and Analyze your Data, 3. Brainstorm New Ideas, 4. Prioritize Big Data Use Cases, 5. Document Next Steps, The Prioritization Process.</li> </ul> </li> <li>Big Data Architecture:         <ul> <li>New Big Data Architecture, Introducing Big Data Technologies – Apache Hadoop,</li> </ul> </li> </ul>						
<ul> <li>Value Creation Process:         <ul> <li>Understanding Big Data Value Creation, Value Creation Drivers, Michael Porter's Value Creation Models- Michael Porter's Five Forces Analysis, Michael Porter's Value Chain Analysis, Case Study.</li> </ul> </li> <li>Big Data User Experience:         <ul> <li>The Unintelligent User Experience, Understanding the Key Decisions to Build a Relevant User Experience, Using Big Data Analytics to Improve Customer Engagement, Uncovering and Leveraging Customer Insights, Big Data can Power a New Customer Experience.</li> </ul> </li> <li>Big Data Use Cases:         <ul> <li>The Big Data Envisioning Process –1. Research Business Intiatives, 2. Acquire and Analyze your Data, 3. Brainstorm New Ideas, 4. Prioritize Big Data Use Cases, 5. Document Next Steps, The Prioritization Process.</li> </ul> </li> <li>Big Data Architecture:         <ul> <li>New Big Data Architecture, Introducing Big Data Technologies – Apache Hadoop,</li> </ul> </li> </ul>						
Understanding Big Data Value Creation, Value Creation Drivers, Michael Porter's Value Creation Models- Michael Porter's Five Forces Analysis, Michael Porter's Value Chain Analysis, Case Study.  Big Data User Experience: The Unintelligent User Experience, Understanding the Key Decisions to Build a Relevant User Experience, Using Big Data Analytics to Improve Customer Engagement, Uncovering and Leveraging Customer Insights, Big Data can Power a New Customer Experience.  Big Data Use Cases: The Big Data Envisioning Process –1. Research Business Intiatives, 2. Acquire and Analyze your Data, 3. Brainstorm New Ideas, 4. Prioritize Big Data Use Cases, 5. Document Next Steps, The Prioritization Process.  Big Data Architecture: New Big Data Architecture, Introducing Big Data Technologies – Apache Hadoop,	4	·				
Creation Models- Michael Porter"s Five Forces Analysis, Michael Porter"s Value Chain Analysis, Case Study.  Big Data User Experience: The Unintelligent User Experience, Understanding the Key Decisions to Build a Relevant User Experience, Using Big Data Analytics to Improve Customer Engagement, Uncovering and Leveraging Customer Insights, Big Data can Power a New Customer Experience.  Big Data Use Cases: The Big Data Envisioning Process –1. Research Business Intiatives, 2. Acquire and Analyze your Data, 3. Brainstorm New Ideas, 4. Prioritize Big Data Use Cases, 5. Document Next Steps, The Prioritization Process.  Big Data Architecture: New Big Data Architecture, Introducing Big Data Technologies – Apache Hadoop,	4					
Analysis, Case Study.  Big Data User Experience: The Unintelligent User Experience, Understanding the Key Decisions to Build a Relevant User Experience, Using Big Data Analytics to Improve Customer Engagement, Uncovering and Leveraging Customer Insights, Big Data can Power a New Customer Experience.  Big Data Use Cases: The Big Data Envisioning Process –1. Research Business Intiatives, 2. Acquire and Analyze your Data, 3. Brainstorm New Ideas, 4. Prioritize Big Data Use Cases, 5. Document Next Steps, The Prioritization Process.  Big Data Architecture: New Big Data Architecture, Introducing Big Data Technologies – Apache Hadoop,						
<ul> <li>Big Data User Experience:         <ul> <li>The Unintelligent User Experience, Understanding the Key Decisions to Build a Relevant User Experience, Using Big Data Analytics to Improve Customer Engagement, Uncovering and Leveraging Customer Insights, Big Data can Power a New Customer Experience.</li> </ul> </li> <li>Big Data Use Cases:         <ul> <li>The Big Data Envisioning Process –1. Research Business Intiatives, 2. Acquire and Analyze your Data, 3. Brainstorm New Ideas, 4. Prioritize Big Data Use Cases, 5. Document Next Steps, The Prioritization Process.</li> </ul> </li> <li>Big Data Architecture:         <ul> <li>New Big Data Architecture, Introducing Big Data Technologies – Apache Hadoop,</li> </ul> </li> </ul>		· ·				
The Unintelligent User Experience, Understanding the Key Decisions to Build a Relevant User Experience, Using Big Data Analytics to Improve Customer Engagement, Uncovering and Leveraging Customer Insights, Big Data can Power a New Customer Experience.  Big Data Use Cases: The Big Data Envisioning Process –1. Research Business Intiatives, 2. Acquire and Analyze your Data, 3. Brainstorm New Ideas, 4. Prioritize Big Data Use Cases, 5. Document Next Steps, The Prioritization Process.  Big Data Architecture: New Big Data Architecture, Introducing Big Data Technologies – Apache Hadoop,	<u> </u>					
User Experience, Using Big Data Analytics to Improve Customer Engagement, Uncovering and Leveraging Customer Insights, Big Data can Power a New Customer Experience.  Big Data Use Cases: The Big Data Envisioning Process –1. Research Business Intiatives, 2. Acquire and Analyze your Data, 3. Brainstorm New Ideas, 4. Prioritize Big Data Use Cases, 5. Document Next Steps, The Prioritization Process.  Big Data Architecture: New Big Data Architecture, Introducing Big Data Technologies – Apache Hadoop,	3					
Uncovering and Leveraging Customer Insights, Big Data can Power a New Customer Experience.  Big Data Use Cases: The Big Data Envisioning Process –1. Research Business Intiatives, 2. Acquire and Analyze your Data, 3. Brainstorm New Ideas, 4. Prioritize Big Data Use Cases, 5. Document Next Steps, The Prioritization Process.  Big Data Architecture: New Big Data Architecture, Introducing Big Data Technologies – Apache Hadoop,						
<ul> <li>Experience.</li> <li>Big Data Use Cases:         <ul> <li>The Big Data Envisioning Process –1. Research Business Intiatives, 2. Acquire and Analyze your Data, 3. Brainstorm New Ideas, 4. Prioritize Big Data Use Cases, 5. Document Next Steps, The Prioritization Process.</li> </ul> </li> <li>Big Data Architecture:         <ul> <li>New Big Data Architecture, Introducing Big Data Technologies – Apache Hadoop,</li> </ul> </li> </ul>						
<ul> <li>Big Data Use Cases:         <ul> <li>The Big Data Envisioning Process –1. Research Business Intiatives, 2. Acquire and Analyze your Data, 3. Brainstorm New Ideas, 4. Prioritize Big Data Use Cases, 5. Document Next Steps, The Prioritization Process.</li> </ul> </li> <li>Big Data Architecture:         <ul> <li>New Big Data Architecture, Introducing Big Data Technologies – Apache Hadoop,</li> </ul> </li> </ul>						
<ul> <li>The Big Data Envisioning Process –1. Research Business Intiatives, 2. Acquire and Analyze your Data, 3. Brainstorm New Ideas, 4. Prioritize Big Data Use Cases, 5. Document Next Steps, The Prioritization Process.</li> <li>Big Data Architecture:         <ul> <li>New Big Data Architecture, Introducing Big Data Technologies – Apache Hadoop,</li> </ul> </li> </ul>	6	· ·				
Analyze your Data, 3. Brainstorm New Ideas, 4. Prioritize Big Data Use Cases, 5. Document Next Steps, The Prioritization Process.  7 Big Data Architecture: New Big Data Architecture, Introducing Big Data Technologies – Apache Hadoop,						
Document Next Steps, The Prioritization Process.  7 Big Data Architecture: New Big Data Architecture, Introducing Big Data Technologies – Apache Hadoop,						
7 <b>Big Data Architecture:</b> New Big Data Architecture, <b>Introducing Big Data Technologies</b> – Apache Hadoop,						
	7					
MapReduce, R, WEKA etc.		New Big Data Architecture, Introducing Big Data Technologies – Apache Hadoop,				
		MapReduce, R, WEKA etc.				

# Elective Group: (10) Big Data

Course Number	Course Name	Credit	
505-10-D	HADOOP	2 Credits	

# **Course Objective:**

To introduce learner with HADOOP Tool for Business Intelligence, decision making by doing analysis on the data using HADOOP Tool and also managing the Big Data using HADOOP.

Pre-requisites: Preliminary knowledge of computer, Big Data Analysis and Business Intelligence. Also students must know Core Java, C Programming and Data Structure Languages.

# **Expected Outcome:**

- Good knowledge of HADOOP Tool.
- Knowledge of Decision making using HADOOP analysis on the Big Data
- Hands-on Big Data tools- Hadoop, Pig, Hive, HBase

# Reference Books:

- 1. Big Data- Understanding How Big Data Power Big Business -By Bill Schmarzo

2. <u>wv</u>	2. <u>www.tutorialspoint.com</u>				
	Course Plan				
Unit	Contents				
1	BIG DATA Overview:  What is Big Data?, What Comes Under Big Data?, Benefits of Big Data, Big Data Technologies Operational vs. Analytical Systems, Big Data Challenges.				
2	Introduction To HADOOP:  Hadoop Architecture, MapReduce, Hadoop Distributed File System, How Does Hadoop Work?, Advantages of Hadoop.				
3	HDFS Overview:  Features of HDFS, HDFS Architecture, Starting HDFS, Listing Files in HDFS, Inserting Data into HDFS, Retrieving Data from HDFS, Shutting Down the HDFS.				
4	MAPREDUCE: What is MapReduce?, The Algorithm for MapReduce, Inputs and Outputs (Java Perspective), Analyze different use-cases where MapReduce is used, Differentiat between traditional way and MapReduce way.				
5	Introduction To Hadoop Features:  New Big Data Architecture, Introducing HADOOP Features – Apache Hive, Apache HBase, Pig.				
6	Multi Node Cluster:  Multi Node Cluster, Install Java, Creating User Account, Mapping the Nodes, Installing Hadoop, Configuring Hadoop, Start Hadoop Services, Adding New Data Node in the Hadoop Cluster, Removing New Data Node from the Hadoop Cluster.				
7	Environment Setup:				
	Pre-installation Setup, Installing Java Downloading Hadoop Hadoop Operation Modes Installing Hadoop in Standalone Mode Installing Hadoop in Pseudo Distributed Mode Verifying Hadoop Installation, Implement basic Hadoop commands on terminal.				

Course Number		Course Name	Credit	
404-11-A		Introduction to Linux	2 Credits	
Course O		to Linux environment		
	Outcome :			
		ng of Linux environmer	nt	
Reference	es (Books,	Websites etc): Fedora and Enterprise		ner Negus
	d MOOC :			
Syllabus				
Unit	Contents			
1	Installation of Kali-Linux, Understanding Kali Linux			
2	Using Shell Interface Introduction to Linux, Internal and external commands, General purpose utilities, Navigating the file system, Handling ordinary files			
3	Using GUI Environments GNOME desktop environment, KDE desktop environment			
4	Using open source office suite: Word processor application, Spreadsheet application, Presentation application, Desktop database application			
5	Using the Internet World wide web, FTP, Telnet			
6	Using Multimedia Graphics, Audio, Video			
7	Shell commands General purpose utilities, File management, Process management, Communication management			ement, Communication

	Number		Credit		
405-11-B		Information Security	2 Credits		
	Concepts				
	Objectiv				
		rner to concepts involved in	n Information Secur	ity domain	
	ed Outco		_		
		rstanding of Information Se	ecurity Concepts		
		oks, Websites etc) :			
		e - Sybex			
	ted MOC	DC:			
SWAYA					
Syllabu	S				
Unit	Conten	ts			
1		ation Security Concepts:			
	Confide	ntiality, Integrity and Availab	ility of Information, Id	dentification,	
	Authen	tication and Authorization,	Security Principles	and Models	
2		al Security:			
	Facility I	Requirement, Perimeter Secu	rity, Fire Protection, F	ire Suppression, Power	
	Protecti	on, General Environmental P	rotection, Equipment	t Failure Protection	
3		k Security:			
		Network design, Firewalls, W	LAN Security, VPNs,	Types and Sources of	
	Network Threats				
4	Operating System Security:				
	Windows, Linux/UNIX				
5	Database Security:				
	MS SQL				
6	Web Application Security:				
	Web Application Vulnerabilities, Secure Coding Techniques, Continuous Security				
	Testing and Assessments				
7	7 Compliance Standards :				
		ISO 27001, ITIL Framewor	k		
		,			
	1				

Course Number		Course Name	Credit	
504-11-0		Information Security Threats	2 Credits	
	<b>Objective:</b> e the learner	to threats involving Info	ormation Systems	
	ed Outcome : I understandi	: ng of threats involving	Information Systems	
	<b>ces (Books,</b> udy Guide - S	Websites etc) : ybex		
Sugges SWAYA	ted MOOC :			
Syllabu	S			
Unit	Contents			
1	Introduction to Information Security Threats TCP/IPFundamentals, Operating System Fundamentals, Web Application and Database Fundamentals, Introduction to Ethical Hacking, Advanced Persistent Threats			
2		Gathering: , Advanced Google Ha	cking, Nmapping the r	network, Fingerprinting
3	Exploitation: Hacking Networks, Hacking Servers, Hacking Databases, Password Cracking			
4	Advanced Exploitation: Hacking WLANs, Evading IDS, Firewalls, Web Application Hacking, Advanced Web Hacking, Hacking Web Browsers			
5	Social Engineering: Introduction to Social Engineering, Common Types of Attacks, Online Social Engineering			
6	Cryptography: Introduction to Cryptography, Encryption and Decryption, Cryptographic Algorithms, Digital Signature, Cryptography Tools, Cryptography Attacks			
7	Malware Attacks: Viruses, Worms, Trojans			

Course Number	,	Course Name	Credit		
505-11-[		Information Security Administration	2 Credits		
Course Introduc		•	I		
<b>Expecte</b> Practica		ome: standing of setting, managing and se	ecuring Informa	ation Systems	
Red Hat	Linux E	ooks, Websites etc): Bible: Fedora and Enterprise Edition	- by Christoph	er Negus	
Suggest SWAYA		OC:			
Syllabus	S				
Unit	Conte	ents			
1	Introd	Setup a Client: Introduction to client-side devices, Setup, Manage and Secure a Desktop PC Setup, Manage and Secure a Mobile Device			
2	Setup	Setup a LAN: Introduction to LAN devices, Simulate a LAN, Setup, Manage and Secure a Local Area Network			
3	Connect a LAN to the Internet: Introduction to WAN devices, Setup, Manage and Secure a Connection to the Internet				
4	Share an Internet Connection across a LAN: Introduction to Internet Connection sharing, Introduction to NAT and PAT Setup, Manage and Secure a Proxy Server				
5	Share resources over a LAN: Setup, Manage and Secure a Print Server, Setup, Manage and Secure a File server				
6	Host a Website: Introduction to website hosting, Setup, Manage and Secure a Web Server				
7	Setup support servers: Setup, Manage and Secure a Mail Server, Setup, Manage and Secure a FTP Server, Setup, Manage and Secure a Boot Server, Setup, Manage and Secure a DNS Server				